MICHAEL S. CAZZARI Town Supervisor

ROBERT F. SCHANIL, JR. Town Councilman Deputy Supervisor

STEPHEN J. BARANOWSKI Town Councilman FRANK D. LOMBARDI Town Councilman SUZANNE MC DONOUGH Town Councilwoman

TOWN OF CARMEL

ANN SPOFFORD Town Clerk

CARME

60 McAlpin Avenue Mahopac, New York 10541 Tel. (845) 628-1500 • Fax (845) 628-6836 www.ci.carmel.ny.us

KATHLEEN KRAUS

Receiver of Taxes

MICHAEL SIMONE Superintendent of Highways Tel. (845) 628-7474

TOWN BOARD WORK SESSION Wednesday, June 8, 2022 7:00pm

Roll Call - Attendance
 PLEDGE OF ALLEGIANCE - MOMENT OF SILENCE

Town Board Work Session:

- Public Comment Three (3) Minutes Agenda Items Only
 - Review of Town Board Minutes May 18, June 1, 2022
- 1. Lake Mahopac Park District Advisory Board Consider Request to Authorize and Distribute Annual Newsletter
- Mary Ann Maxwell, Town Comptroller Consider Request to Authorize Budget Revisions April/May 2022
- 3. Richard Franzetti, PE, Town Engineer Consider Request to Authorize Purchase and Installation of Comminutor CSD#2
- 4. Richard Franzetti, PE, Town Engineer Consider Request to Acknowledge Emergency Repair and Services CWD#s 1 and 3
- 5. Michael Simone, Highway Superintendent Consider Request to Authorize Entering into a Lease Agreement for Kyocera 3212i Copier System
- 6. Michael Simone, Highway Superintendent Accept Proposal for the Purchase and Installation of Guiderails
- Lake Secor Park District Advisory Board Consider Request to Authorize Setting Rates for 2022 Seasonal Employees
- 8. Mahopac Volunteer Fire Department Consider Additions/Deletions to the Active List
 - Town Board Comments
 - Motion to Adjourn

WS6/8/2022 Agenda Item #1

WINTER DE-ICERS



The use of lake de-icers (submersible motors with propellers) on the Lake during Winter months has been a source of complaints by residents adversely affected by overreach beyond the structures that deicers need to protect, such as docks, sea walls, and boathouses. When larger than necessary ice-free areas are created this can cause hazardous conditions for recreational use on the ice.

The LMPD, at the request of the Carmel Town Board, assembled a list of recommendations to help control this problem. These may be found on our website (lakemahopac.org). Among the recommendations, the most important step you can take is to limit the horsepower of the motor being used to clear only the structure being protected. Additionally, placing the de-icer horizontally and *aiming it directly at the structure to be kept ice free* will help limit overreaching beyond the structure.

Please be a good neighbor and responsibly use your de-icer.

Goose Update 2022



Once again, the goose egg volunteer team scoured the lakeshore in search of goose nests. In mid-April, the team searched both Canopus and Petra Islands, as well as likely other locations around the Lake. This year, fewer nests and eggs were found than last year.

These eggs were addled following the most humane process.

Geese on the Lake are not only a destructive force, eating lakeshore landscaping, but they are also a health risk. The Putnam County Department of Health warns that goose excrement is a health risk causing possible skin rashes and the growth of Harmful Algae Blooms (HABs). Please refrain from feeding the geese as this will encourage them to make Lake Mahopac their permanent home!

Who we are...

The Lake Mahopac Park District Advisory Board is a group of individuals appointed by the Carmel Town Board to advise it on issues that pertain to the health and safety of the Lake. The Advisory Board's activities include the monitoring of the lake level and water quality, liaising with the Carmel Police and the Coast Guard Auxiliary. In addition, the Advisory Board coordinates the activities with surrounding lake associations, the NY State Federation of Lake Associations (NYFOLA), the NY Department of Environmental Conservation (DEC), the Putnam County Department of Health and the NY Department of Environmental Protection (DEP).

Visit us at lakemahopac.org


Board Members: Compton Spain Charlie Langlitz Robert Frenkel Key Liaisons: Stephen Baranowski Frank Lombardi **Richard Franzetti** Sqt. Michael Bodo Cmdr. Elaine Peale

LAKE MAHOPAC

In this Issue:

- Lake Overview
- How's the Water?
- **Boater Safety Certifications**
- **Boat Motor Noise**
- **Boat Equipment**
- Buoys
- Carbon Monoxide Danger
- Winter De-Icers
- Goose Update 2022

Who we are ...



Summer is finally arriving after a cold winter on the Lake, with ice not breaking up until early March. The Sluice Gate was closed on February 16 and although the lake level is generally expected to rise approximately 1''-1.5'' per week, the robust spring rainfalls did a nice job of filling to capacity by April.

The Lake Mahopac Park District has been working to prepare for this year's summer season, with our top priorities continuing to include lake water quality, Eurasian Milfoil weed and geese control efforts, safety marker buoy deployment with the help of the Carmel Police Department, boater safety, and promoting quality enjoyment of the Lake.

John Maxwell James Maxwell

Carmel Town Board

Carmel Town Board

Carmel Town Police

US Aux Coast Guard

Carmel Town Engineer

2022


The Newsletter of the Lake Mahopac Park District www.lakemahopac.org

In this issue you'll find a summary of the latest water quality report, information about our buoys, helpful summaries of NY State regulations covering boat equipment, boat operator safety certifications, boat motor noise, information about using Lake De-Icers in the winter months, and some tips to avoid the dangers of carbon monoxide on your boat.

We invite you to visit the LMPD website (lakemahopac.org) where you'll find answers to frequently asked questions, water quality and fish reports going back many years, environmental information, and links to various resource materials such as construction permitting and relevant Town Code provisions.

HOW'S THE WATER?

Alissa Perone—Aquatic Ecologist



For over 20 years, Aquatic Ecosystems Consulting (AEC) has performed an annual summer monitoring (water quality and vegetation survey) of Lake Mahopac to provide the Town of Carmel and the LMPD with data to aid in their lake management decisions. The most recent vegetation and water quality studies were conducted on August 24 and 29, 2021.

An important element of water quality management has been controlling Eurasian Milfoil, an invasive plant species. To that end, since 2015 the LMPD, working with the Town of Carmel and the DEC, implemented a phased restocking of triploid

grass carp to control these weeds. Under this program a total of 2600 grass carp have been introduced in he Lake, which includes 200 placed during the fall of 2021.

Five Things to Know:

1) This is the third year since the phased restocking of the grass carp that there was a decrease in total plant biomass and Eurasian milfoil coverage. The results of the August 2021 biomass sampling and percent cover analysis suggests that the grass carp are effectively reducing the Eurasian milfoil in Lake Mahopac.

2) Water clarity was high and algae was lower, which is likely due to the continued presence of Zebra mussels. Although these mussels improve the clarity of the water column, they also promote the growth of aquatic vegetation in deeper water. The phased reintroduction of the grass carp appears to be successfully counterbalancing the effect of the Zebra mussels.

3) Lake Mahopac experienced a strong summer stratification last year, where the temperature and oxygen sharply decreased at around 7 meters. Much of the water below 7 meters was characterized by little to no oxygen (anoxic), which often occurs in deep waters that undergo strong summer stratification.

4) The lake temperature and oxygen profiles were similar to 2020, with slightly higher oxygen levels in the upper waters in 2021. Generally, oxygen and temperature have stayed relatively consistent throughout the years.

5) Nitrogen and phosphorus were at levels expected for lakes in our area. Conductivity and pH were higher than in recent years.

BOATER SAFETY CERTIFICATION

NY State law, known as Brianna's Law, requires boat operators to have a Boat Safety Certification, to be presented when stopped by a marine patrol.

For **Motorboat Operators**, the effective date of the requirement is focused on age.

If you were born on after the following dates, you will need a boating safety certificate when operating a motorized vessel beginning on the first day in the following years: January 1, 1988: 2022 January 1, 1980: 2023 January 1, 1978: 2024 All other ages: 2025

Any operator of a Personal Watercraft (JetsSki, Wave Runner, etc.) must have a boating safety certificate and must be at least 14 years of age.

Visit our website (lakemahopac.org) for a comprehensive list of qualified local classroom and online certification courses. You may also find sources at the NY State Parks and Recreation website: https://parks.ny.gov/recreation/boating/education.a

spx).

BOAT MOTOR NOISE

Excessive noise from boat motors has become more noticeable on the Lake and detracts from the enjoyment of the Lake by others. This usually happens because of insufficient or altered muffler systems.

Under NY State law there are decibel level limits that apply specifically to motorboats. It is illegal to operate a vessel unable to meet these decibel limits or with an altered muffler or muffler cut-out. No person is permitted to remove, alter or otherwise modify a vessel's muffler in a manner which will prevent it from complying with the decibel level limits.

If a marine patrol has reason to believe your boat does not meet these standards, you may be required required to submit to a test. If you fail the test, you may be required to take immediate and reasonable measures to correct the problem.

Further details can be found at: https://parks.ny.gov/documents/recreation/boating /VesselNoiseLaws.pdf

BOAT EQUIPMENT REQUIREMENTS

NY Sate requires every motorboat to have specific equipment on board and subject to inspection by a marine patrol. The equipment must include:

- USCG life jackets for each person on board or towed behind
- Life jackets must be worn by anyone under age 12
- A throwable flotation device
- A sound producing device (horn or whistle)
- Anchor and line
- Fire extinguisher
- 🛛 🍢 Visual distress signal

• Navigation lights for operation at night or limited visibility

- Muffled exhaust
- Noise level compliance

Further details can be found at the New York State Boater's Guide link on our website (lakemahopac.org).



SAFETY BUOYS



Every year the LMPD and Carmel Police department work hard to ensure that Safety and Navigation Buoys are maintained and placed in the most effective locations. The team also swaps out the buoys with winter marker buoys each Fall.

Boaters need to be aware that tying up their boats to these buoys is prohibited. This is to avoid needless damage to the buoys and their anchoring systems, and to prevent the buoys from being dragged out of their assigned locations.

Please help us by respecting the buoys as community property that is critical to lake safety during the busy boating season.

CARBON MONOXIDE DANGERS

In the past couple of years there have been news reports about the danger of carbon monoxide poisoning on recreational boats. For some of the types of boats commonly used on our Lake, the particular concern may be for a person sitting on the swim deck in the back of the boat while the engine is idling, because swim decks may be close to engine exhaust locations. An idling motor may also be a problem for a swimmer close to the exhaust outlet.

Further information on this danger can be found at USCGboating.org/recreational-boaters/carbonmonoxide.php

WS6/8/2022 Agenda Item #2

BUDGET REVISION NUMBER	ACCOUNT	ACCOUNT TITLE & TRANSFER DESCRIPTION	INCREASE USES & SOURCES OF FUNDS	DECREASE USES & SOURCES OF FUNDS
GENERAL FU				
GENERALIU				
1	100.3120.0024	POLICE ACCIDENT REPAIRS	2,000.00	
	100.1989.9909	APPROPRIATED FUND BALANCE *	2,000.00	
		- PROVIDE FOR POLICE VEHICLE ACCIDENT REPAIRS FROM PRIOR YEAR INSURANCE CLAIM		
•	100 1000 00 10		40.000.00	
2	100.1930.0040	CERTIORARI SETTLEMENTS	40,000.00	
	100.1989.9876	RESERVE FOR CERTIORARI SETTLEMENTS * - PROVIDE FOR CERTIORARI SETTLEMENTS	40,000.00	
3	100.1220.0012	SUPERVISOR STAFF OVERTIME	200.00	
3	100.1220.0012	SUPERVISOR STAFF OVER TIME	300.00	200.00
	100.1220.0013	- TRANSFER FOR SUPERVISOR STAFF OVERTIME		300.00
4	100.1610.0045	CENTRAL SERVICE ADMIN CONTRACT	125.00	
	100.1610.0013	CENTRAL SERVICE TEMPORARY STAFF - TRANSFER FOR EMPLOYEE ASSISTANCE PROGRAM		125.00
5	100.1989.0040	UNCLASSIFIED EXPENSE	5,000.00	
	100.1990.0040	CONTINGENT ACCOUNT - TRANSFER FOR POSTAGE EXPENSE FOR MAILING COVID TEST KITS		5,000.00
6	100.3120.0027	POLICE OTHER EQUIPMENT	1,600.00	
-	100.1990.0040	CONTINGENT ACCOUNT	.,	1,600.00
		- TRANSFER FOR PURCHASE OF LICENSE PLATE & SECURITY	CAMERAS	1,000.00
7	100.7020.0020	RECREATION ADMIN OFFICE EQUIPMENT	3,000.00	
	100.7110.0012	PARK STAFF OVERTIME	500.00	
	100.7115.0040	AIRPORT PARK CONTRACTUAL EXPENSES	5,000.00	
	100.7110.0013	PARK MAINTENANCE TEMPORARY STAFF	0,000.00	500.00
	100.7112.0045	MCDONOUGH FIELDS PARK IMPROVEMENTS		5,000.00
	100.7180.0022	MAHOPAC LAKEFRONT		3,000.00
		- TRANSFER FOR MISCELLANEOUS RECREATION EXPENSES		
HIGHWAY FU	<u>ND</u>			
8	500.5148.0040	SERVICE FOR OTHER GOVTS	3.347.00	
0	500.5010.2681	INSURANCE RECOVERY - ASSETS *	3,347.00	
		- PROVIDE FOR VEHICLE REPAIRS FROM INSURANCE CLAIM	0,041100	
8A			3,500.00	0 500 00
	500.5110.0083	WORKERS COMPENSATION - TRANSFER FOR GENERAL REPAIR OVERTIME		3,500.00
CARMEL FIRE	PROTECTION DI	ST #2		
9	302.3410.0045	DRY HYDRANT EXPENDITURES	4,500.00	
	302.3410.0099	WORKERS COMP INSURANCE - TRANSFER FOR DRY HYDRANT SURVEY		4,500.00
CARMEL WAT	ER DISTRICT #1			
10	601.8310.0020	EQUIPMENT	2,000.00	
	601.8310.0020		10,000.00	
	601.8310.0047	EMERGENCY REPAIRS	17,750.00	
	601.8310.0099	REPAIR RESERVE FUND	11,100.00	4,750.00
	601.8310.9909	APPROPRIATED FUND BALANCE *	25,000.00	.,
		- PROVIDE AND TRANSFER FOR EQUIPMENT AND		
		EMERGENCY REPAIRS		

BUDGET REVISION NUMBER	ACCOUNT	ACCOUNT TITLE & TRANSFER DESCRIPTION	INCREASE USES & SOURCES OF FUNDS	DECREASE USES & SOURCES OF FUNDS
	TER DISTRICT #3			
	IER DISTRICT #5			
11	603.8310.0020	EQUIPMENT	10,890.00	
	603.8310.0099	REPAIR RESERVE FUND		10,890.00
		- TRANSFER FOR EMERGENCY PUMP REPLACEMENT		
CARMEL WAT	TER DISTRICT #6			
12	606.8310.0047	EMERGENCY REPAIRS	5,000.00	
14	606.8310.0099	REPAIR RESERVE FUND	3,000.00	5.000.00
		- TRANSFER FOR EMERGENCY REPAIRS		0,000.00
CARMEL WAT	TER DISTRICT #7			
10	007.0040.0047		5 000 00	
13	607.8310.0047 607.8310.0099		5,000.00	F 000 00
	007.0310.0099	REPAIR RESERVE FUND - TRANSFER FOR EMERGENCY REPAIRS		5,000.00
CARMEL WAT	TER DISTRICT #8			
14	608.8310.0047	EMERGENCY REPAIRS	10,500.00	
	608.8310.0090			10,500.00
		- TRANSFER FOR EMERGENCY REPAIRS		
CARMEL WAT	IER DISTRICT #10			
15	610.8310.0040	CONTRACTUAL EXPENSES	6,000.00	
	610.8310.0047	EMERGENCY REPAIRS	8,600.00	
	610.8310.0020	EQUIPMENT	0,000.00	6,000.00
	610.8310.0090	CONTINGENCY		8,600.00
		- TRANSFER FOR CONTRACTUAL AND EMERGENCY REPAIRS		
CARMEL WAT	FER DISTRICT #13			
16	613.8310.0020	EQUIPMENT	2,000.00	
	613.8310.0047 613.8310.0099	EMERGENCY REPAIRS REPAIR RESERVE FUND	2,500.00	4 500 00
	013.0310.0099	- TRANSFER FOR PURCHASE OF TURBINE PUMP AND		4,500.00
		EMERGENCY REPAIRS		
CARMEL SEW	/ER DISTRICT #7			
	707.0400.0440		15.000.00	
17	707.8130.0140	MICRO - CONTRACTUAL EXPENSES CONTRACTUAL EXPENSES	15,000.00	5.000.00
	707.8130.0040	SERVICE - OTHER DEPTS/GOVTS		3,500.00
	707.8130.0090	CONTINGENCY		6,500.00
		- TRANSFER FOR MICROFILTRATION CONTRACTUAL		,
		EXPENSES		
DRAINAGE CA	APITAL PROJECT			
	900.1989.0012	PROJECT OVERTIME EXPENSE	15,000.00	
18	900.1989.0040	CONTRACTUAL EXPENDITURES	175,000.00	
18	900.1909.0040			
18	900.1989.0048	OTHER PROJECT EXPENDITURES	8,500.00	
18	900.1989.0048 900.1989.0080	FICA/MED EXPENSE	1,500.00	
18	900.1989.0048	FICA/MED EXPENSE PROCEEDS OF BORROWING		
	900.1989.0048 900.1989.0080 900.1989.5710	FICA/MED EXPENSE PROCEEDS OF BORROWING - RECORD 2022 CAPITAL AUTHORIZATION	1,500.00	
HIGHWAY RE	900.1989.0048 900.1989.0080 900.1989.5710 SURFACING CAPI	FICA/MED EXPENSE PROCEEDS OF BORROWING - RECORD 2022 CAPITAL AUTHORIZATION TAL PROJECT	1,500.00 * 200,000.00	
	900.1989.0048 900.1989.0080 900.1989.5710 SURFACING CAPP 950.5112.0012	FICA/MED EXPENSE PROCEEDS OF BORROWING - RECORD 2022 CAPITAL AUTHORIZATION TAL PROJECT PROJECT OVERTIME	1,500.00 * 200,000.00 9,000.00	
HIGHWAY RE	900.1989.0048 900.1989.0080 900.1989.5710 SURFACING CAPI 950.5112.0012 950.5112.0045	FICA/MED EXPENSE PROCEEDS OF BORROWING - RECORD 2022 CAPITAL AUTHORIZATION TAL PROJECT PROJECT OVERTIME CONTRACTED PAVING SERVICES	1,500.00 * 200,000.00 9,000.00 725,000.00	
HIGHWAY RE	900.1989.0048 900.1989.0080 900.1989.5710 SURFACING CAPI 950.5112.0012 950.5112.0045 950.5112.0048	FICA/MED EXPENSE PROCEEDS OF BORROWING - RECORD 2022 CAPITAL AUTHORIZATION TAL PROJECT PROJECT OVERTIME CONTRACTED PAVING SERVICES OTHER PROJECT EXPENDITURES	1,500.00 * 200,000.00 9,000.00 725,000.00 15,000.00	
HIGHWAY RE	900.1989.0048 900.1989.0080 900.1989.5710 SURFACING CAPI 950.5112.0012 950.5112.0045	FICA/MED EXPENSE PROCEEDS OF BORROWING RECORD 2022 CAPITAL AUTHORIZATION TAL PROJECT PROJECT OVERTIME CONTRACTED PAVING SERVICES OTHER PROJECT EXPENDITURES FICA/MED EXPENSE	1,500.00 * 200,000.00 9,000.00 725,000.00	

ACCOUNT	ACCOUNT TITLE & TRANSFER DESCRIPTION	INCREASE USES & SOURCES OF FUNDS	DECREASE USES & SOURCES OF FUNDS	
INAGE CAPITAL P				
902 1989 00/0			216 000 00	
		*		
	- PROVIDE FOR ENGINEERING SERVICES FOR BIRCH ROAD DRAINAGE PROJECT FROM COUNTY ARPA FUNDS		210,000.00	
AC PARK CAPITA	L FUND			
942.7140.0044	ENGINEERING SERVICES		70.000.00	
942.7140.0040	CONTRACTUAL EXPENSES		2,500.00	
942.7140.0048	OTHER EXPENDITURES		2,500.00	
942.7140.5710	PROCEEDS OF BORROWING	*	75,000.00	
	- PROVIDE FOR CAPITAL PROJECT COSTS FROM APPROVED BORROWING			
ER DISTRICT #2 0	CAPITAL FUND			
962.8310.0045			3.248.400.00	
962.8310.5710	PROCEEDS OF BORROWING	*	3,248,400.00	
	- PROVIDE FOR CAPITAL PROJECT COSTS FROM APPROVED BORROWING (WATER MAIN LINING PHASE 2)			
OUS CAPITAL FUI	NDS			
960 8310 0040	WD#10 CADITAL FUND CONTRACTUAL EXPENSES		78 585 00	
962.8310.0040				
963.8310.0040	WD#3 CAPITAL FUND - CONTRACTUAL EXPENSES		332,400.00	
968.8310.0040	WD#8 CAPITAL FUND - CONTRACTUAL EXPENSES		520,755.00	
983.8310.0040	WD#13 CAPITAL FUND - CONTRACTUAL EXPENSES		51,584.00	
984.8310.0040	WD#14 CAPITAL FUND - CONTRACTUAL EXPENSES		481,450.00	
960.8310.5710	PROCEEDS OF BORROWING	*	78,585.00	
961.8310.5710	PROCEEDS OF BORROWING	*	37,076.00	
		*	1,123,000.00	
963.8310.5710	PROCEEDS OF BORROWING	*	332,400.00	
968.8310.5710	PROCEEDS OF BORROWING	*	520,755.00	
983.8310.5710	PROCEEDS OF BORROWING	*	51,584.00	
984.8310.5710	PROCEEDS OF BORROWING	*	481,450.00	
1	- PROVIDE FOR CAPITAL PROJECT COSTS FROM			
	INAGE CAPITAL F 902.1989.0040 902.1989.0040 902.1989.4300 942.7140.0044 942.7140.0044 942.7140.0048 942.7140.0048 942.7140.0048 942.7140.0048 942.7140.0048 942.7140.0040 942.7140.0049 962.8310.0045 962.8310.0040 962.8310.0040 963.8310.0040 968.8310.0040 968.8310.0040 984.8310.0040 984.8310.0040 984.8310.0040 986.8310.5710 962.8310.5710 963.8310.5710 963.8310.5710	INAGE CAPITAL PROJECT 902.1989.0040 CONTRACTUAL EXPENDITURES 902.1989.4300 FEDERAL AID - ARPA - PROVIDE FOR ENGINEERING SERVICES FOR BIRCH ROAD DRAINAGE PROJECT FROM COUNTY ARPA FUNDS AC PARK CAPITAL FUND 942.7140.0044 ENGINEERING SERVICES 942.7140.0040 CONTRACTUAL EXPENSES 942.7140.0048 OTHER EXPENDITURES 942.7140.0048 OTHER EXPENDITURES 942.7140.0048 OTHER EXPENDITURES 942.7140.0049 CONTRACTUAL EXPENSES 942.7140.0049 CONTRACTUAL EXPENSES 942.7140.0049 OTHER EXPENDITURES 942.7140.0049 OTHER EXPENDITURES 942.7140.0049 OTHER EXPENDITURES 942.7140.5710 PROCEEDS OF BORROWING - PROVIDE FOR CAPITAL PROJECT COSTS FROM APPROVED BORROWING 962.8310.0045 CONTRACT IMPROVEMENTS 962.8310.0045 CONTRACT IMPROVEMENTS 960.8310.0040 WD#10 CAPITAL FUND - CONTRACTUAL EXPENSES 961.8310.0040 WD#1 CAPITAL FUND - CONTRACTUAL EXPENSES 963.8310.0040 WD#3 CAPITAL FUND - CONTRACTUAL EXPENSES 983.8310.0040 WD#3 CAPITAL FUND - CONTRACTUAL EXPENSES 983.8310.0710 PROCEEDS OF BORROWING 984.8310.5710 PROCEEDS OF B	INAGE CAPITAL PROJECT INAGE CAPITAL PROJECT 902.1989.0040 CONTRACTUAL EXPENDITURES 902.1989.4300 FEDERAL AID - ARPA * - PROVIDE FOR ENGINEERING SERVICES FOR BIRCH ROAD DRAINAGE PROJECT FROM COUNTY ARPA FUNDS AC PARK CAPITAL FUND 942.7140.0044 ENGINEERING SERVICES 942.7140.0040 CONTRACTUAL EXPENSES 942.7140.0048 OTHER EXPENDITURES 942.8310.0044 VDPROVED BORROWING * 960.8310.0040 WD#10 CAPITAL FUND OUS CAPITAL FUND - CONTRACTUAL EXPENSES 963.8310.0040 WD#10 CAPITAL FUND - CONTRACTUAL EXPENSES 963.8310.0040 WD#12 CAPITAL FUND - CONTRACTUAL EXPENSES 963.8310.0040 WD#13 CAPITAL FUND - CONTRACTUAL EXPENSES 963.8310.0040 WD#14 CAPITAL FUND - CONTRACTUAL EXPENSES 963.8310.0040 WD#13 CAPITAL FUND - CONTRACTUAL EXPENSES 963.8310.0040 WD#14 CAPITAL FUND - CONTRACTUAL EXPENSES 963.8310.0040 WD#13 CAPITAL FUND - CONTRACTUAL EXPENSES 963.8310.0710 PROCEEDS OF BORROWING * 963.8310.5710 PROC	ACCOUNT ACCOUNT TITLE & TRANSFER DESCRIPTION USES & SOURCES OF FUNDS INAGE CAPITAL PROJECT - 902 1989.0040 CONTRACTUAL EXPENDITURES 216,000.00 902 1989.0040 CONTRACTUAL EXPENDITURES 216,000.00 902 1989.4300 FEDERAL AID - ARPA * 216,000.00 902 1989.0400 CONTRACTUAL EXPENDITURES 216,000.00 902 1989.0400 FEDERAL AID - ARPA * 216,000.00 942 7140.0401 FEDERAL AID - ARPA * 216,000.00 942 7140.0444 ENGINEERING SERVICES 70,000.00 942 7140.0440 CONTRACTUAL EXPENSES 2,500.00 942 7140.0408 OTHER EXPENDITURES 2,500.00 942 7140.0408 OTHER EXPENDITURES 2,500.00 942 7140.0416 ENGINEERING SERVICES 75,000.00 942 7140.0408 OTHER EXPENDITURES 2,500.00 942 7140.0416 ENGROWING * 3,248,400.00 942 7140.0416 ENGROWING * 3,248,400.00 942 7140.0419 CONTRACT IMPROVEMENTS 3,248,400.00 <

		ORIGINAL	ADJUSTED	YTD ACTUAL	UNEXPENDED	YTD	YTD AVAILABLE	BUDGET	NET BUDGET	BUDGET
ACCOUNT #	ACCOUNT DESCRIPTION	BUDGET	BUDGET	EXPENDED	BALANCE	ENCUMBERED	BALANCE	ADJUSTMENT	BALANCE	REVISION #
	GENERAL FUND									
100.1010.0010	TOWN BOARD PERSONAL SERVS	89,108.00	89,108.00	34,272.00	54,836.00	0.00	54,836.00		54,836.00	
100.1010.0011	TOWN BOARD STAFF PERS SVC	8,500.00	8,500.00	3,269.20	5,230.80	0.00	5,230.80		5,230.80	
100.1010.0016	TOWN BOARD RESERVE COMP	14,019.00	14,019.00	0.00	14,019.00	0.00	14,019.00		14,019.00	
100.1010.0019	TOWN BOARD STAFF OTHER	5,000.00	5,000.00	0.00	5,000.00	0.00	5,000.00		5,000.00	
100.1010.0040	TOWN BD CONTRACT EXPENSE	1,000.00	1,000.00	326.36	673.64	0.00	673.64		673.64	
100.1010.0041	TOWN BOARD EXPENSE-S.M.	500.00	500.00	0.00	500.00	0.00	500.00		500.00	
100.1010.0042	TOWN BOARD EXPENSE-R.S.	500.00	500.00	0.00	500.00	0.00	500.00		500.00	
100.1010.0043	TOWN BOARD EXPENSE-F.L.	500.00	500.00	0.00	500.00	0.00	500.00		500.00	
100.1010.0044	TOWN BOARD EXPENSE - S.B.	500.00	500.00	0.00	500.00	0.00	500.00		500.00	
100.1010.0045	TOWN BOARD RECORDING SVCE	30,000.00	30,000.00	7,257.16	22,742.84	14,000.00	8,742.84		8,742.84	
100.1010.0046	BOARD CONSULTING SERVICES	85,000.00	102,632.33	32,132.33	70,500.00	24,000.00	46,500.00		46,500.00	
	TN BOARD EMPLOYEE BENEFIT	100,500.00	100,500.00	22,737.15	77,762.85	0.00	77,762.85		77,762.85	
100.1010.0086	RETIREES HEALTH INSURANCE	18,500.00	18,500.00	6,659.64	11,840.36	0.00	11,840.36		11,840.36	
100.1110.0010	JUSTICE PERSONAL SERVICES	93,054.00	93,054.00	35,789.80	57,264.20	0.00	57,264.20		57,264.20	
	JUSTICE STAFF PERS.SERVS	285,770.00	285,770.00	109,910.80	175,859.20	0.00	175,859.20		175,859.20	
	JUSTICE COURT OVERTIME	12,000.00	12,000.00	4,731.53	7,268.47	0.00	7,268.47		7,268.47	
	JUSTICE STAFF LONGEVITY	10,600.00	10,600.00	2,800.00	7,800.00	0.00	7,800.00		7,800.00	
100.1110.0019	JUSTICE COURT OTHER	5,000.00	5,000.00	5,000.00	0.00	0.00	0.00		0.00	
	JUSTICE COURT EQUIPMENT	3,000.00	3,000.00	0.00	3,000.00	0.00	3,000.00		3,000.00	
	JUSTICE OFFICE EXPENSE	8,000.00	8,000.00	3,270.74	4,729.26	158.79	4,570.47		4,570.47	
100.1110.0044	JUSTICE RECORDER SERVICES	1,000.00	1,000.00	0.00	1,000.00	0.00	1,000.00		1,000.00	
	JUSTICE TICKET SERVICE	4,000.00	4,000.00	637.60	3,362.40	1,362.40	2,000.00		2,000.00	
100.1110.0046	JUSTICE INTERPRETING SERV	9,000.00	9,000.00	3,300.00	5,700.00	2,700.00	3,000.00		3,000.00	
	JUST.TRAINING EXPENSES	3,000.00	3,000.00	0.00	3,000.00	0.00	3,000.00		3,000.00	
100.1110.0080	COURT EMPLOYEE BENEFITS	250,000.00	250,000.00	94,541.26	155,458.74	0.00	155,458.74		155,458.74	
	RETIREES HEALTH INSURANCE	38,000.00	38,000.00	13,725.00	24,275.00	0.00	24,275.00		24,275.00	
100.1220.0010	SUPERVISOR PERS SERVICE	132,388.00	132,388.00	50,918.50	81,469.50	0.00	81,469.50		81,469.50	
100.1220.0011	SUPERVISOR STAFF PERS SVS	157,220.00	157,220.00	57,392.30	99,827.70	0.00	99,827.70		99,827.70	
100.1220.0012	SUPERVISOR STAFF OVERTIME	100.00	100.00	110.24	(10.24)	0.00	(10.24)	300.00	289.76	BR#3
100.1220.0013	SUPERVISOR-TEMP STAFF	2,000.00	2,000.00	132.29	1,867.71	0.00	1,867.71	(300.00)	1,567.71	BR#3
100.1220.0014	SUPERV.STAFF-LONGEVITY	4,900.00	4,900.00	2,800.00	2,100.00	0.00	2,100.00		2,100.00	
100.1220.0015					2,100.00				4 0 2 2 4 0	
	SUPERVISOR HUMAN RESOURCE STIPENI	8,000.00	8,000.00	3,076.90	4,923.10	0.00	4,923.10		4,923.10	
	SUPERVISOR HUMAN RESOURCE STIPENI SUPERVISOR STAFF OTHER	8,000.00 0.00	8,000.00 2,052.00	,		0.00 0.00	4,923.10 0.60		4,923.10	
100.1220.0019		,		3,076.90	4,923.10		,		,	
100.1220.0019 100.1220.0040	SUPERVISOR STAFF OTHER	0.00	2,052.00	3,076.90 2,051.40	4,923.10 0.60	0.00	0.60		0.60	
100.1220.0019 100.1220.0040 100.1220.0047	SUPERVISOR STAFF OTHER SUPERVISOR OFFICE EXPENSE	0.00 5,000.00	2,052.00 5,000.00	3,076.90 2,051.40 1,638.41	4,923.10 0.60 3,361.59	0.00 367.78	0.60 2,993.81		0.60 2,993.81	
100.1220.0019 100.1220.0040 100.1220.0047 100.1220.0080	SUPERVISOR STAFF OTHER SUPERVISOR OFFICE EXPENSE SUPERVISOR'S SEMINAR EXP.	0.00 5,000.00 1,500.00	2,052.00 5,000.00 1,500.00	3,076.90 2,051.40 1,638.41 0.00	4,923.10 0.60 3,361.59 1,500.00	0.00 367.78 0.00	0.60 2,993.81 1,500.00		0.60 2,993.81 1,500.00	
100.1220.0019 100.1220.0040 100.1220.0047 100.1220.0080 100.1220.0086	SUPERVISOR STAFF OTHER SUPERVISOR OFFICE EXPENSE SUPERVISOR'S SEMINAR EXP. SUPRVISR EMPLOYEE BENEFIT	0.00 5,000.00 1,500.00 100,000.00	2,052.00 5,000.00 1,500.00 100,000.00	3,076.90 2,051.40 1,638.41 0.00 37,608.22	4,923.10 0.60 3,361.59 1,500.00 62,391.78	0.00 367.78 0.00 1,703.57	0.60 2,993.81 1,500.00 60,688.21		0.60 2,993.81 1,500.00 60,688.21	
100.1220.0019 100.1220.0040 100.1220.0047 100.1220.0080 100.1220.0086 100.1310.0040	SUPERVISOR STAFF OTHER SUPERVISOR OFFICE EXPENSE SUPERVISOR'S SEMINAR EXP. SUPRVISR EMPLOYEE BENEFIT RETIREES HEALTH INSURANCE	0.00 5,000.00 1,500.00 100,000.00 18,500.00	2,052.00 5,000.00 1,500.00 100,000.00 18,500.00	3,076.90 2,051.40 1,638.41 0.00 37,608.22 6,659.64	4,923.10 0.60 3,361.59 1,500.00 62,391.78 11,840.36	0.00 367.78 0.00 1,703.57 0.00	0.60 2,993.81 1,500.00 60,688.21 11,840.36		0.60 2,993.81 1,500.00 60,688.21 11,840.36	
100.1220.0019 100.1220.0040 100.1220.0047 100.1220.0080 100.1220.0086 100.1310.0040 100.1315.0010	SUPERVISOR STAFF OTHER SUPERVISOR OFFICE EXPENSE SUPERVISOR'S SEMINAR EXP. SUPRVISR EMPLOYEE BENEFIT RETIREES HEALTH INSURANCE FINANCIAL ADVISOR EXPENSE	0.00 5,000.00 1,500.00 100,000.00 18,500.00 2,600.00	2,052.00 5,000.00 1,500.00 100,000.00 18,500.00 2,600.00	3,076.90 2,051.40 1,638.41 0.00 37,608.22 6,659.64 0.00	4,923.10 0.60 3,361.59 1,500.00 62,391.78 11,840.36 2,600.00	0.00 367.78 0.00 1,703.57 0.00 0.00	0.60 2,993.81 1,500.00 60,688.21 11,840.36 2,600.00		0.60 2,993.81 1,500.00 60,688.21 11,840.36 2,600.00	
100.1220.0019 100.1220.0040 100.1220.0047 100.1220.0080 100.1220.0086 100.1310.0040 100.1315.0010 100.1315.0011	SUPERVISOR STAFF OTHER SUPERVISOR OFFICE EXPENSE SUPERVISOR'S SEMINAR EXP. SUPRVISR EMPLOYEE BENEFIT RETIREES HEALTH INSURANCE FINANCIAL ADVISOR EXPENSE COMPTROLLER PERS SERVICE	0.00 5,000.00 1,500.00 100,000.00 18,500.00 2,600.00 146,876.00	2,052.00 5,000.00 1,500.00 100,000.00 18,500.00 2,600.00 146,876.00	3,076.90 2,051.40 1,638.41 0.00 37,608.22 6,659.64 0.00 56,490.10	4,923.10 0.60 3,361.59 1,500.00 62,391.78 11,840.36 2,600.00 90,385.90	0.00 367.78 0.00 1,703.57 0.00 0.00 0.00	0.60 2,993.81 1,500.00 60,688.21 11,840.36 2,600.00 90,385.90		0.60 2,993.81 1,500.00 60,688.21 11,840.36 2,600.00 90,385.90	
100.1220.0019 100.1220.0040 100.1220.0047 100.1220.0080 100.1220.0086 100.1310.0040 100.1315.0010 100.1315.0011	SUPERVISOR STAFF OTHER SUPERVISOR OFFICE EXPENSE SUPERVISOR'S SEMINAR EXP. SUPERVISR EMPLOYEE BENEFIT RETIREES HEALTH INSURANCE FINANCIAL ADVISOR EXPENSE COMPTROLLER PERS SERVICE COMPTROLLER STAFF	0.00 5,000.00 1,500.00 100,000.00 18,500.00 2,600.00 146,876.00 158,852.00	2,052.00 5,000.00 1,500.00 100,000.00 18,500.00 2,600.00 146,876.00 158,852.00	3,076.90 2,051.40 1,638.41 0.00 37,608.22 6,659.64 0.00 56,490.10 61,096.70	4,923.10 0.60 3,361.59 1,500.00 62,391.78 11,840.36 2,600.00 90,385.90 97,755.30	0.00 367.78 0.00 1,703.57 0.00 0.00 0.00 0.00	0.60 2,993.81 1,500.00 60,688.21 11,840.36 2,600.00 90,385.90 97,755.30		0.60 2,993.81 1,500.00 60,688.21 11,840.36 2,600.00 90,385.90 97,755.30	
100.1220.0019 100.1220.0040 100.1220.0047 100.1220.0080 100.1220.0086 100.1310.0040 100.1315.0011 100.1315.0011 100.1315.0019	SUPERVISOR STAFF OTHER SUPERVISOR OFFICE EXPENSE SUPERVISOR'S SEMINAR EXP. SUPERVISOR'S SEMINAR EXP. SUPRVISR EMPLOYEE BENEFIT RETIREES HEALTH INSURANCE FINANCIAL ADVISOR EXPENSE COMPTROLLER PERS SERVICE COMPTROLLER STAFF COMPTROLLER STF LONGEVITY	0.00 5,000.00 1,500.00 18,500.00 2,600.00 146,876.00 158,852.00 7,300.00	2,052.00 5,000.00 1,500.00 18,500.00 2,600.00 146,876.00 158,852.00 7,300.00	3,076.90 2,051.40 1,638.41 0.00 37,608.22 6,659.64 0.00 56,490.10 61,096.70 4,800.00	4,923.10 0.60 3,361.59 1,500.00 62,391.78 11,840.36 2,600.00 90,385.90 97,755.30 2,500.00	0.00 367.78 0.00 1,703.57 0.00 0.00 0.00 0.00	0.60 2,993.81 1,500.00 60,688.21 11,840.36 2,600.00 90,385.90 97,755.30 2,500.00		0.60 2,993.81 1,500.00 60,688.21 11,840.36 2,600.00 90,385.90 97,755.30 2,500.00	
100.1220.0019 100.1220.0040 100.1220.0047 100.1220.0080 100.1220.0086 100.1310.0040 100.1315.0010 100.1315.0011 100.1315.0014 100.1315.0019 100.1315.0040	SUPERVISOR STAFF OTHER SUPERVISOR OFFICE EXPENSE SUPERVISOR'S SEMINAR EXP. SUPRVISR EMPLOYEE BENEFIT RETIREES HEALTH INSURANCE FINANCIAL ADVISOR EXPENSE COMPTROLLER PERS SERVICE COMPTROLLER STAFF COMPTROLLER STF LONGEVITY COMPTROLLER OTHER	0.00 5,000.00 1,500.00 18,500.00 2,600.00 146,876.00 158,852.00 7,300.00 2,500.00	2,052.00 5,000.00 1,500.00 18,500.00 2,600.00 146,876.00 158,852.00 7,300.00 2,500.00	3,076.90 2,051.40 1,638.41 0.00 37,608.22 6,659.64 0.00 56,490.10 61,096.70 4,800.00 0.00	4,923.10 0.60 3,361.59 1,500.00 62,391.78 11,840.36 2,600.00 90,385.90 97,755.30 2,500.00 2,500.00	0.00 367.78 0.00 1,703.57 0.00 0.00 0.00 0.00 0.00	0.60 2,993.81 1,500.00 60,688.21 11,840.36 2,600.00 90,385.90 97,755.30 2,500.00 2,500.00		0.60 2,993.81 1,500.00 60,688.21 11,840.36 2,600.00 90,385.90 97,755.30 2,500.00 2,500.00	
100.1220.0019 100.1220.0040 100.1220.0047 100.1220.0080 100.1220.0086 100.1310.0040 100.1315.0010 100.1315.0014 100.1315.0040 100.1315.0045	SUPERVISOR STAFF OTHER SUPERVISOR OFFICE EXPENSE SUPERVISOR'S SEMINAR EXP. SUPRVISR EMPLOYEE BENEFIT RETIREES HEALTH INSURANCE FINANCIAL ADVISOR EXPENSE COMPTROLLER PERS SERVICE COMPTROLLER STAFF COMPTROLLER STAFF COMPTROLLER STAFF COMPTROLLER OTHER COMPTROLLER OTHER	0.00 5,000.00 1,500.00 100,000.00 18,500.00 2,600.00 146,876.00 7,300.00 2,500.00 2,500.00	2,052.00 5,000.00 1,500.00 18,500.00 2,600.00 146,876.00 158,852.00 7,300.00 2,500.00 2,500.00	3,076.90 2,051.40 1,638.41 0.00 37,608.22 6,659.64 0.00 56,490.10 61,096.70 4,800.00 0.00 845.70	4,923.10 0.60 3,361.59 1,500.00 62,391.78 11,840.36 2,600.00 90,385.90 97,755.30 2,500.00 2,500.00 1,654.30	0.00 367.78 0.00 1,703.57 0.00 0.00 0.00 0.00 0.00 0.00 0.00 162.38	0.60 2,993.81 1,500.00 60,688.21 11,840.36 2,600.00 90,385.90 97,755.30 2,500.00 2,500.00 1,491.92		0.60 2,993.81 1,500.00 60,688.21 11,840.36 2,600.00 90,385.90 97,755.30 2,500.00 2,500.00 1,491.92	
100.1220.0019 100.1220.0040 100.1220.0047 100.1220.0080 100.1220.0086 100.1310.0040 100.1315.0010 100.1315.0014 100.1315.0014 100.1315.0045 100.1315.0047	SUPERVISOR STAFF OTHER SUPERVISOR OFFICE EXPENSE SUPERVISOR'S SEMINAR EXP. SUPRVISR EMPLOYEE BENEFIT RETIREES HEALTH INSURANCE FINANCIAL ADVISOR EXPENSE COMPTROLLER PERS SERVICE COMPTROLLER STF LONGEVITY COMPTROLLER STF LONGEVITY COMPTROLLER OTHER COMPTROLLER OTHER COMPTROLLER OTHICE EXP	0.00 5,000.00 1,500.00 18,500.00 2,600.00 146,876.00 158,852.00 7,300.00 2,500.00 2,500.00 14,000.00	2,052.00 5,000.00 1,500.00 18,500.00 2,600.00 146,876.00 158,852.00 7,300.00 2,500.00 2,500.00 14,000.00	3,076.90 2,051.40 1,638.41 0.00 37,608.22 6,659.64 0.00 56,490.10 61,096.70 4,800.00 0.00 845.70 13,197.34	4,923.10 0.60 3,361.59 1,500.00 62,391.78 11,840.36 2,600.00 90,385.90 97,755.30 2,500.00 1,654.30 802.66	0.00 367.78 0.00 1,703.57 0.00 0.00 0.00 0.00 0.00 0.00 0.00 162.38 0.00	0.60 2,993.81 1,500.00 60,688.21 11,840.36 2,600.00 90,385.90 97,755.30 2,500.00 2,500.00 1,491.92 802.66		0.60 2,993.81 1,500.00 60,688.21 11,840.36 2,600.00 90,385.90 97,755.30 2,500.00 2,500.00 1,491.92 802.66	
100.1220.0019 100.1220.0040 100.1220.0047 100.1220.0080 100.1320.0086 100.1310.0040 100.1315.0011 100.1315.0014 100.1315.0040 100.1315.0047 100.1315.0047	SUPERVISOR STAFF OTHER SUPERVISOR OFFICE EXPENSE SUPERVISOR'S SEMINAR EXP. SUPRVISR EMPLOYEE BENEFIT RETIREES HEALTH INSURANCE FINANCIAL ADVISOR EXPENSE COMPTROLLER PERS SERVICE COMPTROLLER STAFF COMPTROLLER STF LONGEVITY COMPTROLLER OTHER COMPTROLLER OTHER COMPTROLLER OFFICE EXP COMPTROLLER MAINTENANCE CONTRAC COMPTROLLER CONFERENCES	0.00 5,000.00 1,500.00 18,500.00 2,600.00 146,876.00 158,852.00 7,300.00 2,500.00 2,500.00 14,000.00	2,052.00 5,000.00 1,500.00 18,500.00 2,600.00 146,876.00 146,876.00 158,852.00 7,300.00 2,500.00 2,500.00 14,000.00	3,076.90 2,051.40 1,638.41 0.00 37,608.22 6,659.64 0.00 56,490.10 61,096.70 4,800.00 0.00 845.70 13,197.34 360.00	4,923.10 0.60 3,361.59 1,500.00 62,391.78 11,840.36 2,600.00 90,385.90 97,755.30 2,500.00 2,500.00 1,654.30 802.66 1,440.00	0.00 367.78 0.00 1,703.57 0.00 0.00 0.00 0.00 0.00 0.00 162.38 0.00 0.00	0.60 2,993.81 1,500.00 60,688.21 11,840.36 2,600.00 90,385.90 97,755.30 2,500.00 2,500.00 1,491.92 802.66 1,440.00		0.60 2,993.81 1,500.00 60,688.21 11,840.36 2,600.00 90,385.90 97,755.30 2,500.00 2,500.00 1,491.92 802.66 1,440.00	
100.1220.0019 100.1220.0040 100.1220.0047 100.1220.0080 100.1220.0086 100.1315.0010 100.1315.0010 100.1315.0014 100.1315.0014 100.1315.0045 100.1315.0047 100.1315.0080	SUPERVISOR STAFF OTHER SUPERVISOR OFFICE EXPENSE SUPERVISOR'S SEMINAR EXP. SUPRVISR EMPLOYEE BENEFIT RETIREES HEALTH INSURANCE FINANCIAL ADVISOR EXPENSE COMPTROLLER PERS SERVICE COMPTROLLER STAFF COMPTROLLER STF LONGEVITY COMPTROLLER OTHER COMPTROLLER OFFICE EXP COMPTROLLER OFFICE EXP COMPTROLLER OFFICE EXP COMPTROLLER CONFERENCES COMPTROLLER CONFERENCES	0.00 5,000.00 1,500.00 18,500.00 2,600.00 146,876.00 158,852.00 7,300.00 2,500.00 2,500.00 14,000.00 14,000.00 124,000.00	2,052.00 5,000.00 1,500.00 18,500.00 2,600.00 146,876.00 158,852.00 7,300.00 2,500.00 2,500.00 14,000.00 1,800.00 124,000.00	3,076.90 2,051.40 1,638.41 0.00 37,608.22 6,659.64 0.00 56,490.10 61,096.70 4,800.00 0.00 845.70 13,197.34 360.00 38,057.88	4,923.10 0.60 3,361.59 1,500.00 62,391.78 11,840.36 2,600.00 90,385.90 97,755.30 2,500.00 2,500.00 1,654.30 802.66 1,440.00 85,942.12	0.00 367.78 0.00 1,703.57 0.00 0.00 0.00 0.00 162.38 0.00 162.38	0.60 2,993.81 1,500.00 60,688.21 11,840.36 2,600.00 90,385.90 97,755.30 2,500.00 2,500.00 1,491.92 802.66 1,440.00 85,942.12		0.60 2,993.81 1,500.00 60,688.21 11,840.36 2,600.00 90,385.90 97,755.30 2,500.00 2,500.00 1,491.92 802.66 1,440.00 85,942.12	
100.1220.0019 100.1220.0040 100.1220.0047 100.1220.0080 100.1320.0080 100.1315.0010 100.1315.0011 100.1315.0014 100.1315.0040 100.1315.0045 100.1315.0080 100.1315.0086 100.1320.0040	SUPERVISOR STAFF OTHER SUPERVISOR OFFICE EXPENSE SUPERVISOR'S SEMINAR EXP. SUPERVISOR'S SEMINAR EXP. SUPRVISR EMPLOYEE BENEFIT RETIREES HEALTH INSURANCE FINANCIAL ADVISOR EXPENSE COMPTROLLER PERS SERVICE COMPTROLLER STAFF COMPTROLLER STAFF COMPTROLLER OTHER COMPTROLLER OTHER COMPTROLLER OFFICE EXP COMPTROLLER OFFICE EXP COMPTROLLER ONFERENCE COMPTROLLER CONFERENCES	0.00 5,000.00 1,500.00 18,500.00 2,600.00 146,876.00 158,852.00 7,300.00 2,500.00 2,500.00 14,000.00 1,800.00 48,000.00	2,052.00 5,000.00 1,500.00 18,500.00 2,600.00 146,876.00 158,852.00 7,300.00 2,500.00 2,500.00 14,000.00 1,800.00	3,076.90 2,051.40 1,638.41 0.00 37,608.22 6,659.64 0.00 56,490.10 61,096.70 4,800.00 0.00 845.70 13,197.34 360.00 38,057.88 15,674.40	4,923.10 0.60 3,361.59 1,500.00 62,391.78 11,840.36 2,600.00 90,385.90 97,755.30 2,500.00 2,500.00 1,654.30 802.66 1,440.00 85,942.12 32,325.60	0.00 367.78 0.00 1,703.57 0.00 0.00 0.00 0.00 0.00 162.38 0.000 0.00 0.00 0.00	0.60 2,993.81 1,500.00 60,688.21 11,840.36 2,600.00 90,385.90 97,755.30 2,500.00 1,491.92 802.66 1,440.00 85,942.12 32,325.60		0.60 2,993.81 1,500.00 60,688.21 11,840.36 2,600.00 90,385.90 97,755.30 2,500.00 2,500.00 1,491.92 802.66 1,440.00 85,942.12 32,325.60	
100.1220.0019 100.1220.0040 100.1220.0047 100.1220.0080 100.1320.0086 100.1315.0010 100.1315.0011 100.1315.0014 100.1315.0047 100.1315.0045 100.1315.0080 100.1315.0086 100.1320.0040	SUPERVISOR STAFF OTHER SUPERVISOR OFFICE EXPENSE SUPERVISOR'S SEMINAR EXP. SUPERVISOR'S SEMINAR EXP. SUPRVISR EMPLOYEE BENEFIT RETIREES HEALTH INSURANCE FINANCIAL ADVISOR EXPENSE COMPTROLLER PERS SERVICE COMPTROLLER STAFF COMPTROLLER STAFF COMPTROLLER OTHER COMPTROLLER OFFICE EXP COMPTROLLER OFFICE EXP COMPTROLLER OFFICE EXP COMPTROLLER OFFICE EXP COMPTROLLER CONFERENCES COMPTR EMPLOYEE BENEFITS RETIREES HEALTH INSURANCE AUDIT-CONTRACTUAL EXPENSE	0.00 5,000.00 1,500.00 18,500.00 2,600.00 146,876.00 158,852.00 7,300.00 2,500.00 2,500.00 14,000.00 14,000.00 124,000.00 48,000.00	2,052.00 5,000.00 1,500.00 18,500.00 2,600.00 146,876.00 158,852.00 7,300.00 2,500.00 2,500.00 14,000.00 1,800.00 48,000.00	3,076.90 2,051.40 1,638.41 0.00 37,608.22 6,659.64 0.00 56,490.10 61,096.70 4,800.00 845.70 13,197.34 360.00 38,057.88 15,674.40 58,500.00	4,923.10 0.60 3,361.59 1,500.00 62,391.78 11,840.36 2,600.00 90,385.90 97,755.30 2,500.00 2,500.00 1,654.30 802.66 1,440.00 85,942.12 32,325.60	0.00 367.78 0.00 1,703.57 0.00 0.00 0.00 0.00 0.00 162.38 0.00 0.00 0.00 0.00 0.00	0.60 2,993.81 1,500.00 60,688.21 11,840.36 2,600.00 90,385.90 97,755.30 2,500.00 1,491.92 802.66 1,440.00 85,942.12 32,325.60 16,500.00		0.60 2,993.81 1,500.00 60,688.21 11,840.36 2,600.00 90,385.90 97,755.30 2,500.00 1,491.92 802.66 1,440.00 85,942.12 32,325.60 16,500.00	
100.1220.0019 100.1220.0040 100.1220.0047 100.1220.0080 100.1310.0040 100.1315.0010 100.1315.0011 100.1315.0014 100.1315.0040 100.1315.0045 100.1315.0047 100.1315.0086 100.1320.0044 100.1320.0049	SUPERVISOR STAFF OTHER SUPERVISOR OFFICE EXPENSE SUPERVISOR'S SEMINAR EXP. SUPERVISOR'S SEMINAR EXP. SUPRVISR EMPLOYEE BENEFIT RETIREES HEALTH INSURANCE FINANCIAL ADVISOR EXPENSE COMPTROLLER VERS SERVICE COMPTROLLER STF LONGEVITY COMPTROLLER STF LONGEVITY COMPTROLLER OTHER COMPTROLLER OFFICE EXP COMPTROLLER OFFICE EXP COMPTROLLER MAINTENANCE CONTRAC COMPTROLLER CONFERENCES COMPTR EMPLOYEE BENEFITS RETIREES HEALTH INSURANCE AUDIT-CONTRACTUAL EXPENSE	0.00 5,000.00 1,500.00 18,500.00 2,600.00 146,876.00 158,852.00 7,300.00 2,500.00 2,500.00 14,000.00 1,800.00 124,000.00 48,000.00 75,000.00	2,052.00 5,000.00 1,500.00 18,500.00 2,600.00 146,876.00 158,852.00 7,300.00 2,500.00 2,500.00 14,000.00 1,800.00 124,000.00 48,000.00 75,000.00	3,076.90 2,051.40 1,638.41 0.00 37,608.22 6,659.64 0.00 56,490.10 61,096.70 4,800.00 0.00 845.70 13,197.34 360.00 38,057.88 15,674.40 58,500.00	4,923.10 0.60 3,361.59 1,500.00 62,391.78 11,840.36 2,600.00 90,385.90 97,755.30 2,500.00 1,654.30 802.66 1,440.00 85,942.12 32,325.60 16,500.00 3,990.00	0.00 367.78 0.00 1,703.57 0.00 0.00 0.00 0.00 0.00 162.38 0.00 0.00 0.00 0.00 0.00 0.00	0.60 2,993.81 1,500.00 60,688.21 11,840.36 2,600.00 90,385.90 97,755.30 2,500.00 1,491.92 802.66 1,440.00 85,942.12 32,325.60 16,500.00 3,990.00		0.60 2,993.81 1,500.00 60,688.21 11,840.36 2,600.00 90,385.90 97,755.30 2,500.00 2,500.00 1,491.92 802.66 1,440.00 85,942.12 32,325.60 16,500.00 3,990.00	
100.1220.0019 100.1220.0040 100.1220.0080 100.1220.0086 100.1310.0040 100.1315.0010 100.1315.0014 100.1315.0014 100.1315.0045 100.1315.0045 100.1315.0045 100.1315.0046 100.1315.0080 100.1315.0080 100.1320.0040 100.1320.0049 100.1330.0010	SUPERVISOR STAFF OTHER SUPERVISOR OFFICE EXPENSE SUPERVISOR'S SEMINAR EXP. SUPRVISR EMPLOYEE BENEFIT RETIREES HEALTH INSURANCE FINANCIAL ADVISOR EXPENSE COMPTROLLER STAFF COMPTROLLER STF LONGEVITY COMPTROLLER STF LONGEVITY COMPTROLLER OTHER COMPTROLLER ADVISE COMPTROLLER OTHER COMPTROLLER OTHER COMP	0.00 5,000.00 1,500.00 18,500.00 2,600.00 146,876.00 158,852.00 7,300.00 2,500.00 2,500.00 14,000.00 14,000.00 124,000.00 75,000.00 7,000.00 115,000.00	2,052.00 5,000.00 1,500.00 18,500.00 2,600.00 146,876.00 158,852.00 7,300.00 2,500.00 2,500.00 14,000.00 14,000.00 124,000.00 124,000.00 5,950.00 7,000.00 115,000.00	3,076.90 2,051.40 1,638.41 0.00 37,608.22 6,659.64 0.00 56,490.10 61,096.70 4,800.00 0.00 845.70 13,197.34 360.00 38,057.88 15,674.40 58,500.00 1,960.00 0.00	4,923.10 0.60 3,361.59 1,500.00 62,391.78 11,840.36 2,600.00 90,385.90 97,755.30 2,500.00 2,500.00 1,654.30 802.66 1,440.00 85,942.12 32,325.60 16,500.00 3,990.00 7,000.00	0.00 367.78 0.00 1,703.57 0.00 0.00 0.00 0.00 0.00 162.38 0.00 0.00 0.00 0.00 0.00 0.00 0.00 0	0.60 2,993.81 1,500.00 60,688.21 11,840.36 2,600.00 90,385.90 97,755.30 2,500.00 2,500.00 2,500.00 1,491.92 802.66 1,440.00 85,942.12 33,225.60 16,500.00 3,990.00 7,000.00		0.60 2,993.81 1,500.00 60,688.21 11,840.36 2,600.00 90,385.90 97,755.30 2,500.00 2,500.00 1,491.92 802.66 1,440.00 85,942.12 32,325.60 16,500.00 3,990.00 7,000.00	
100.1220.0019 100.1220.0040 100.1220.0080 100.1220.0086 100.1310.0040 100.1315.0010 100.1315.0011 100.1315.0014 100.1315.0040 100.1315.0047 100.1315.0047 100.1315.0086 100.1320.0040 100.1320.0044 100.1330.0010	SUPERVISOR STAFF OTHER SUPERVISOR OFFICE EXPENSE SUPERVISOR'S SEMINAR EXP. SUPRVISR EMPLOYEE BENEFIT RETIREES HEALTH INSURANCE FINANCIAL ADVISOR EXPENSE COMPTROLLER STAFF COMPTROLLER STAFF COMPTROLLER STAFF COMPTROLLER OTHER COMPTROLLER OTHER COMPTROLLER OFFICE EXP COMPTROLLER ONFERENCES COMPTROLLER CONFERENCES COMPTROLLER CONFERENCES COMPTR EMPLOYEE BENEFITS RETIREES HEALTH INSURANCE AUDIT-CONTRACTUAL EXPENSE AUDIT SPECIAL EXPENSE TAX RECEIVER PERS SERVICE	0.00 5,000.00 1,500.00 18,500.00 2,600.00 146,876.00 158,852.00 7,300.00 2,500.00 2,500.00 14,000.00 14,000.00 124,000.00 124,000.00 5,950.00 7,000.00 7,000.00 115,000.00	2,052.00 5,000.00 1,500.00 18,500.00 2,600.00 146,876.00 158,852.00 7,300.00 2,500.00 2,500.00 14,000.00 14,000.00 14,000.00 5,950.00 7,000.00 5,950.00 7,000.00 115,000.00	3,076.90 2,051.40 1,638.41 0.00 37,608.22 6,659.64 0.00 56,490.10 61,096.70 4,800.00 0.00 845.70 13,197.34 360.00 38,057.88 15,674.40 58,500.00 1,960.00 0.00 0.00	4,923.10 0.60 3,361.59 1,500.00 62,391.78 11,840.36 2,600.00 90,385.90 97,755.30 2,500.00 2,500.00 1,654.30 802.66 1,440.00 85,942.12 32,325.60 16,500.00 3,990.00 7,000.00 70,769.20	0.00 367.78 0.00 1,703.57 0.00 0.00 0.00 0.00 0.00 162.38 0.00 0.00 0.00 0.00 0.00 0.00 0.00 0	0.60 2,993.81 1,500.00 60,688.21 11,840.36 2,600.00 90,385.90 97,755.30 2,500.00 2,500.00 1,491.92 802.66 1,440.00 85,942.12 32,325.60 16,500.00 3,990.00 7,000.00 70,769.20 88,975.30		0.60 2,993.81 1,500.00 60,688.21 11,840.36 2,600.00 90,385.90 97,755.30 2,500.00 1,491.92 802.66 1,440.00 85,942.12 32,325.60 16,500.00 3,990.00 7,000.00 70,0769.20 88,975.30	
100.1220.0019 100.1220.0040 100.1220.0080 100.1220.0086 100.1310.0040 100.1315.0010 100.1315.0011 100.1315.0014 100.1315.0040 100.1315.0045 100.1315.0047 100.1315.0047 100.1315.0047 100.1315.0086 100.1320.0044 100.1320.0049 100.1330.0010 100.1330.0011	SUPERVISOR STAFF OTHER SUPERVISOR OFFICE EXPENSE SUPERVISOR'S SEMINAR EXP. SUPRVISR EMPLOYEE BENEFIT RETIREES HEALTH INSURANCE FINANCIAL ADVISOR EXPENSE COMPTROLLER PERS SERVICE COMPTROLLER STAFF COMPTROLLER OTHER COMPTROLLER OTHER COMPTROLLER OFFICE EXP COMPTROLLER OFFICE EXP COMPTROLLER OFFICE EXP COMPTROLLER CONFERENCES COMPTROLLER MINTENANCE CONTRAC COMPTROLLER MINTENANCE COMPTROLLER MINTENANCE COMPTROLLER MINTENANCE COMPTROLLER MINTENANCE COMPTROLLER MINTENANCE AUDIT-CONTRACTUAL EXPENSE AUDIT CAFR EXPENSES TAX RECEIVER PERS SERVICE TAX RECEIVER STAFF	0.00 5,000.00 1,500.00 18,500.00 2,600.00 146,876.00 158,852.00 7,300.00 2,500.00 2,500.00 14,000.00 14,000.00 124,000.00 75,000.00 7,000.00 115,000.00	2,052.00 5,000.00 1,500.00 18,500.00 2,600.00 146,876.00 158,852.00 7,300.00 2,500.00 2,500.00 14,000.00 14,000.00 124,000.00 124,000.00 5,950.00 7,000.00 115,000.00	3,076.90 2,051.40 1,638.41 0.00 37,608.22 6,659.64 0.00 56,490.10 61,096.70 4,800.00 0.00 845.70 13,197.34 360.00 38,057.88 15,674.40 58,500.00 1,960.00 0.00	4,923.10 0.60 3,361.59 1,500.00 62,391.78 11,840.36 2,600.00 90,385.90 97,755.30 2,500.00 2,500.00 1,654.30 802.66 1,440.00 85,942.12 32,325.60 16,500.00 3,990.00 7,000.00	0.00 367.78 0.00 1,703.57 0.00 0.00 0.00 0.00 162.38 0.00 0.00 0.00 0.00 0.00 0.00 0.00 0	0.60 2,993.81 1,500.00 60,688.21 11,840.36 2,600.00 90,385.90 97,755.30 2,500.00 2,500.00 2,500.00 1,491.92 802.66 1,440.00 85,942.12 33,225.60 16,500.00 3,990.00 7,000.00		0.60 2,993.81 1,500.00 60,688.21 11,840.36 2,600.00 90,385.90 97,755.30 2,500.00 2,500.00 1,491.92 802.66 1,440.00 85,942.12 32,325.60 16,500.00 3,990.00 7,000.00	

		ORIGINAL	ADJUSTED	YTD ACTUAL	UNEXPENDED	YTD	YTD AVAILABLE	BUDGET	NET BUDGET	BUDGET
ACCOUNT #	ACCOUNT DESCRIPTION	BUDGET	BUDGET	EXPENDED	BALANCE	ENCUMBERED	BALANCE	ADJUSTMENT	BALANCE	REVISION #
	TAX REC OFFICE EXPENSE	3,000.00	3,000.00	70.14	2,929.86	385.78	2,544.08		2,544.08	
	TAX REC.TECHNICAL SERVICE	5,100.00	5,100.00	5,100.00	0.00	0.00	0.00		0.00	
	TAX RECEIVER POSTAGE EXP	14,900.00	14,900.00	5,131.52	9,768.48	0.00	9,768.48		9,768.48	
	TAX RECEIVER EMP BENEFITS	142,000.00	142,000.00	53,468.30	88,531.70	0.00	88,531.70		88,531.70	
	RETIREES HEALTH INSURANCE	9,832.00	9,832.00	2,355.12	7,476.88	0.00	7,476.88		7,476.88	
	BUDGET OFFICER PERS SERVS	6,000.00	6,000.00	2,307.70	3,692.30	0.00	3,692.30		3,692.30	
	BUDGET CONTRACTUAL EXP	300.00	300.00	0.00	300.00	0.00	300.00		300.00	
	BUDGET EMPLOYEE BENEFITS	483.00	483.00	129.15	353.85	0.00	353.85		353.85	
	ASSESSOR PERS SERVICE	111,111.00	111,111.00	42,735.00	68,376.00	0.00	68,376.00		68,376.00	
100.1355.0011	ASSESSOR STAFF	217,802.00	284,962.00	106,517.70	178,444.30	0.00	178,444.30		178,444.30	
	ASSESSOR-STAFF OVER TIME	5,000.00	5,000.00	1,033.74	3,966.26	0.00	3,966.26		3,966.26	
100.1355.0013	ASSESSOR TEMPORARY STAFF	26,500.00	1,340.00	0.00	1,340.00	0.00	1,340.00		1,340.00	
	ASSESSOR STAFF LONGEVITY	7,200.00	7,200.00	7,200.00	0.00	0.00	0.00		0.00	
100.1355.0019	ASSESSOR OTHER COMPENSATN	5,000.00	5,000.00	5,000.00	0.00	0.00	0.00		0.00	
	ASSESSOR OFFICE EXPENSE	4,800.00	4,800.00	2,050.25	2,749.75	24.37	2,725.38		2,725.38	
100.1355.0042	ASSESSORS UTILITIES EXP	1,500.00	1,500.00	479.88	1,020.12	0.00	1,020.12		1,020.12	
	ASSESSOR TECHNICAL SERV.	8,700.00	8,700.00	1,950.00	6,750.00	0.00	6,750.00		6,750.00	
100.1355.0045	ASSESSMENT BOARD SERVICES	6,300.00	6,300.00	0.00	6,300.00	0.00	6,300.00		6,300.00	
	ASSESSOR CONSULTING SERVICES	50,000.00	50,000.00	2,900.00	47,100.00	9,917.34	37,182.66		37,182.66	
	ASSESSOR TRAINING EXPENSE	5,000.00	5,000.00	0.00	5,000.00	0.00	5,000.00		5,000.00	
	ASSESSOR EMPLOYEE BENEFIT	152,000.00	163,500.00	42,774.52	120,725.48	0.00	120,725.48		120,725.48	
	RETIREES HEALTH INSURANCE	32,500.00	32,500.00	13,836.36	18,663.64	0.00	18,663.64		18,663.64	
	TOWN CLERK PERSONAL SERVS	107,064.00	107,064.00	41,178.50	65,885.50	0.00	65,885.50		65,885.50	
	TOWN CLERK STAFF	143,350.00	143,350.00	55,133.80	88,216.20	0.00	88,216.20		88,216.20	
	TOWN CLK.STAFF LONGEVITY	4,600.00	4,600.00	4,600.00	0.00	0.00	0.00		0.00	
	TOWN CLK DEPUTY STIPEND	2,000.00	2,000.00	769.20	1,230.80	0.00	1,230.80		1,230.80	
	TOWN CLERK OTHER COMP	5,000.00	5,000.00	5,000.00	0.00	0.00	0.00		0.00	
	TOWN CLK CONTRACT EXPENSE	5,000.00	5,000.00	1,287.04	3,712.96	40.04	3,672.92		3,672.92	
	CLERK SYSTEM MAINTENANCE	2,870.00	2,870.00	2,370.00	500.00	0.00	500.00		500.00	
	TOWN CODES PUBLICATIONS	3,500.00	3,500.00	1,195.00	2,305.00	0.00	2,305.00		2,305.00	
	TN CLERK EMPLOYEE BENEFIT	108,000.00	108,000.00	36,186.28	71,813.72	0.00	71,813.72		71,813.72	
	RETIREES HEALTH INSURANCE	22,500.00	22,500.00	7,065.36	15,434.64	0.00	15,434.64		15,434.64	
	TOWN LEGAL SERVICES CONT.	95,000.00	95,000.00	47,499.96	47,500.04	0.00	47,500.04		47,500.04	
100.1420.0041	LITIGATION LEGAL SERVICES	15,000.00	15,000.00	0.00	15,000.00	0.00	15,000.00		15,000.00	
	JUSTICE COURT PROSECUTION	50,000.00	50,000.00	18,517.50	31,482.50	0.00	31,482.50		31,482.50	
	SPECIAL COUNSEL BOARDS	50,000.00	50,000.00	24,000.00	26,000.00	0.00	26,000.00		26,000.00	
	LABOR LEGAL SERVICES	60,000.00	60,000.00	9,941.50	50,058.50	0.00	50,058.50		50,058.50	
	DISTRICT LEGAL SERVICES	40,000.00	40,000.00	19,999.98	20,000.02	0.00	20,000.02		20,000.02	
	BOND LEGAL SERVICES	4,850.00	4,850.00	0.00	4,850.00	0.00	4,850.00		4,850.00	
	CERTIORARI LEGAL SERVICES	30,000.00	30,000.00	11,115.00	18,885.00	0.00	18,885.00		18,885.00	
	DEFENSE LEGAL SERVICES	50,000.00	50,000.00	9,519.75	40,480.25	0.00	40,480.25		40,480.25	
	LEGAL MISC. EXPENSE	10,000.00	10,000.00	311.00	9,689.00	0.00	9,689.00		9,689.00	
	ENGINEER PERSONAL SERVICE	145,346.00	145,346.00	55,622.48	89,723.52	0.00	89,723.52		89,723.52	
	ENGINEER STAFF	199,465.00	199,465.00	76,996.72	122,468.28	0.00	122,468.28		122,468.28	
	ENGINEER STAFF OVERTIME	1,000.00	1,000.00	0.00	1,000.00	0.00	1,000.00		1,000.00	
	ENGINEER TEMPORARY STAFF	25,000.00	25,000.00	7,975.40	17,024.60	0.00	17,024.60		17,024.60	
	ENGINEER STAFF LONGEVITY	7,400.00	7,400.00	0.00	7,400.00	0.00	7,400.00		7,400.00	
	ENGINEER CLOTHING ALLOW.	500.00	500.00	178.82	321.18	0.00	321.18		321.18	
	ENGINEERING OTHER COMP	0.00	2,844.00	2,843.17	0.83	0.00	0.83		0.83	
	EQUIPMENT	3,000.00	3,000.00	0.00	3,000.00	0.00	3,000.00		3,000.00	
	ENGINEER OFFICE EXPENSES	5,000.00	5,000.00	1,563.23	3,436.77	212.19	3,224.58		3,224.58	
	ENGINEER UTILITIES EXP	1,000.00	1,000.00	319.92	680.08	0.00	680.08		680.08	
	ENGINEERING TRAINING EXP.	1,500.00	1,500.00	405.76	1,094.24	0.00	1,094.24		1,094.24	
100.1440.0047	ENGINEER EMPLOYEE BENEFIT	160,500.00	160,500.00	57,151.03	103,348.97	0.00	103,348.97		103,348.97	
100.1440.0086	RETIREES HEALTH INSURANCE	24,500.00	24,500.00	6,659.64	17,840.36	0.00	17,840.36		17,840.36	
		24,500.00	2 1,500.00	443.00	557.00	0.00	557.00		1,040.00	

		ORIGINAL	ADJUSTED	YTD ACTUAL	UNEXPENDED	YTD	YTD AVAILABLE	BUDGET	NET BUDGET	BUDGET
ACCOUNT #	ACCOUNT DESCRIPTION	BUDGET	BUDGET	EXPENDED	BALANCE	ENCUMBERED	BALANCE	ADJUSTMENT	BALANCE	REVISION #
100.1460.0045	RECORDS STORAGE EXPENSE	5,000.00	5,000.00	3,597.93	1,402.07	1,200.00	202.07		202.07	
100.1460.0048	RECORDS MGMT MISC EXPENSE	1,500.00	1,500.00	466.29	1,033.71	0.00	1,033.71		1,033.71	
100.1470.0040	ETHICS BOARD CONTRACT EXP	200.00	200.00	0.00	200.00	0.00	200.00		200.00	
100.1610.0010	CENTRAL SERVS-PERS SERVS	89,788.00	89,788.00	34,533.60	55,254.40	0.00	55,254.40		55,254.40	
100.1610.0011	CENTRAL SERVICE STAFF	121,041.00	121,691.00	46,255.98	75,435.02	0.00	75,435.02		75,435.02	
100.1610.0013	CENTRAL SERVTEMP STAFF	3,000.00	2,350.00	0.00	2,350.00	0.00	2,350.00	(125.00)	2,225.00	BR#4
100.1610.0014	CENTRAL SERV.LONGEVITY	5,300.00	5,300.00	2,500.00	2,800.00	0.00	2,800.00		2,800.00	
100.1610.0040	CENTRAL SERVICE-CONT.EXP.	1,500.00	1,500.00	481.28	1,018.72	0.00	1,018.72		1,018.72	
100.1610.0044	CENTRAL SERVICE PAYROLL	45,000.00	45,000.00	12,643.08	32,356.92	0.00	32,356.92		32,356.92	
100.1610.0045	CENTRAL SVCE ADMIN CONTRT	5,500.00	5,500.00	0.00	5,500.00	5,625.00	(125.00)	125.00	0.00	BR#4
100.1610.0047	CENTRAL SERVICE CONF EXP	200.00	200.00	0.00	200.00	0.00	200.00		200.00	
100.1610.0080	CENT SERVICES EMP BENEFIT	113,000.00	101,500.00	40,380.28	61,119.72	0.00	61,119.72		61,119.72	
100.1610.0086	RETIREES HEALTH INSURANCE	32,000.00	32,000.00	16,582.44	15,417.56	0.00	15,417.56		15,417.56	
100.1620.0011	BLDG STAFF-PERS SERVICES	69,147.00	69,147.00	26,595.00	42,552.00	0.00	42,552.00		42,552.00	
100.1620.0012	BLDG STAFF OVERTIME	3,500.00	3,500.00	2,305.77	1,194.23	0.00	1,194.23		1,194.23	
100.1620.0013	BLDG TEMP.STAFF-UNDIST	3,000.00	3,000.00	0.00	3,000.00	0.00	3,000.00		3,000.00	
100.1620.0014	BLDG STAFF LONGEVITY	2,500.00	2,500.00	2,500.00	0.00	0.00	0.00		0.00	
100.1620.0017	BLDG STAFF CLOTHING ALLOW	500.00	500.00	0.00	500.00	0.00	500.00		500.00	
100.1620.0020	BLDG EQUIPMENT-UNDIST	1,000.00	1,000.00	0.00	1,000.00	0.00	1,000.00		1,000.00	
100.1620.0021	BUILDING MOTOR VEHICLES	8,000.00	8,000.00	2,238.77	5,761.23	1,840.51	3,920.72		3,920.72	
100.1620.0040	BLDG CONTR EXPENSE-UNDIST	40,000.00	40,000.00	13,320.06	26,679.94	5,833.84	20,846.10		20,846.10	
100.1620.0041	BUILDINGS HEATING FUEL	18,000.00	18,000.00	9,207.95	8,792.05	0.00	8,792.05		8,792.05	
100.1620.0042	BUILDINGS UTILITIES EXP	60,000.00	60,000.00	22,462.85	37,537.15	0.00	37,537.15		37,537.15	
100.1620.0043	BLDG ALARM/SECURITY SYS	16,500.00	16,500.00	7,943.48	8,556.52	0.00	8,556.52		8,556.52	
100.1620.0044	BLDG MAINTENANCE CONTRACT	9,530.00	9,530.00	0.00	9,530.00	0.00	9,530.00		9,530.00	
100.1620.0045	BUILDING GROUNDS SPEC.IMPROVEMEN	30,000.00	120,000.00	7,540.59	112,459.41	0.00	112,459.41		112,459.41	
100.1620.0046	BLDG CLEANING SUPPLIES	8,500.00	8,500.00	3,136.00	5,364.00	0.00	5,364.00		5,364.00	
100.1620.0047	BLDG REFUSE DISPOSAL EXP	2,000.00	2,000.00	651.00	1,349.00	0.00	1,349.00		1,349.00	
100.1620.0048	BUILDING CLEANING SVCES	42,800.00	42,800.00	13,920.58	28,879.42	27,839.42	1,040.00		1,040.00	
100.1620.0080	BUILDING EMPLOYEE BENEFIT	38,000.00	38,000.00	12,363.40	25,636.60	0.00	25,636.60		25,636.60	
100.1640.0011	CENTRAL GARAGE STAFF	85,290.00	85,290.00	32,800.00	52,490.00	0.00	52,490.00		52,490.00	
100.1640.0012	CENTRAL GARAGE OVER TIME	300.00	300.00	0.00	300.00	0.00	300.00		300.00	
100.1640.0014	CENTRAL GARAGE LONGEVITY	2,169.00	2,169.00	2,169.00	0.00	0.00	0.00		0.00	
100.1640.0017	CENTRAL GAR UNIFORM ALLOW	600.00	600.00	600.00	0.00	0.00	0.00		0.00	
100.1640.0018	CENTRAL GARAGE TOOL ALLOW	350.00	350.00	0.00	350.00	350.00	0.00		0.00	
100.1640.0020	CENTRAL GARAGE EQUIPMENT	6,000.00	6,000.00	777.60	5,222.40	500.00	4,722.40		4,722.40	
100.1640.0040	CENTRAL GARAGE CONTRAT EX	600.00	600.00	0.00	600.00	0.00	600.00		600.00	
100.1640.0049	CENTRAL GARAGE MISC EXP	143.00	143.00	0.00	143.00	0.00	143.00		143.00	
100.1640.0080	EMPLOYEE RETIREMENT	13,500.00	13,500.00	0.00	13,500.00	0.00	13,500.00		13,500.00	
100.1640.0082	SOCIAL SECURITY	7,200.00	7,200.00	2,509.19	4,690.81	0.00	4,690.81		4,690.81	
100.1640.0083	WORKMANS COMPENSATION	4,805.00	4,805.00	2,000.00	2,805.00	0.00	2,805.00		2,805.00	
100.1640.0084	HEALTH INSURANCE	31,800.00	31,800.00	16,582.44	15,217.56	0.00	15,217.56		15,217.56	
100.1640.0085	WELFARE FUND	1,050.00	1,050.00	525.00	525.00	0.00	525.00		525.00	
100.1670.0040	CENTRAL PRINTING EXPENSE	15,000.00	15,000.00	7,152.58	7,847.42	0.00	7,847.42		7,847.42	
100.1670.0045	CENTRAL ADVERTISING EXP	12,000.00	12,000.00	4,684.52	7,315.48	7,291.02	24.46		24.46	
100.1670.0049	CENTRAL MAIL EXPENSE	20,000.00	20,000.00	12,272.23	7,727.77	0.00	7,727.77		7,727.77	
100.1680.0020	INFORMATION TECH EQUIP	70,000.00	123,090.33	0.00	123,090.33	3,090.33	120,000.00		120,000.00	
100.1680.0021	DATA IMAGING EQUIPMENT	10,000.00	95,000.00	0.00	95,000.00	0.00	95,000.00		95,000.00	
100.1680.0040	INFORMATION TECH CONT EX	14,500.00	14,500.00	5,431.30	9,068.70	1,225.00	7,843.70		7,843.70	
100.1680.0041	INFORMATION TECH SUPPLIES	7,000.00	7,000.00	1,033.99	5,966.01	381.74	5,584.27		5,584.27	
100.1680.0042	INFORM TECH WEB SITE EXP	32,000.00	32,000.00	4,893.27	27,106.73	0.00	27,106.73		27,106.73	
100.1680.0044	INFORM TECH CONSULTING	60,000.00	73,400.63	28,500.00	44,900.63	13,400.63	31,500.00		31,500.00	
100.1680.0045	INFORM TECH SERVICE CONT	2,100.00	2,100.00	0.00	2,100.00	0.00	2,100.00		2,100.00	
100.1910.0040	INSURANCE EXPENSE UNDIST	230,000.00	230,000.00	164,958.65	65,041.35	0.00	65,041.35		65,041.35	
100.1910.0041	INSURANCE CLAIMS EXPENSE	5,000.00	5,000.00	(525.20)	5,525.20	0.00	5,525.20		5,525.20	
	MUNICIPAL ASSN.DUES	1.650.00	1,650.00	1.650.00	0.00	0.00	0.00		0.00	

		ORIGINAL	ADJUSTED	YTD ACTUAL	UNEXPENDED	YTD	YTD AVAILABLE	BUDGET	NET BUDGET	BUDGET
ACCOUNT #	ACCOUNT DESCRIPTION	BUDGET	BUDGET	EXPENDED	BALANCE	ENCUMBERED	BALANCE	ADJUSTMENT	BALANCE	REVISION #
	CERTIORARI SETTLEMENTS	15,000.00	15,000.00	33,435.52	(18,435.52)	0.00	(18,435.52)	40,000.00	21,564.48	BR#2
100.1950.0040	TAXES & ASSESSMENTS	25,000.00	25,000.00	19,556.20	5,443.80	0.00	5,443.80		5,443.80	
100.1970.0040	OFFICE SUPPLIES-UNDIST	8,000.00	8,000.00	3,451.98	4,548.02	2,052.00	2,496.02		2,496.02	
100.1989.0040		30,000.00	30,000.00	25,460.80	4,539.20	5,474.00	(934.80)	5,000.00	4,065.20	BR#5
100.1990.0040		150,000.00	482,576.00	0.00	482,576.00	0.00	482,576.00	(6,600.00)	475,976.00	BR#5&BR#6
100.3010.0040	PUBLIC SAFETY CONTRACT EXPENSE	60,000.00	60,000.00	15,025.59	44,974.41	0.00	44,974.41		44,974.41	
100.3120.0010 100.3120.0011	POLICE PERS SVS-NON UNIFM	455,804.00	455,804.00	175,309.10	280,494.90	0.00	280,494.90		280,494.90	
100.3120.0011	POLICE PERS SVS-UNIFORM POLICE STAFF OVERTIME	3,741,112.00 540,000.00	3,591,112.00 540,000.00	1,303,303.59 200,827.37	2,287,808.41 339,172.63	0.00	2,287,808.41 339,172.63		2,287,808.41 339,172.63	
100.3120.0012		,	36,000.00	,	25,274.65		,		,	
100.3120.0013	POLICE TEMP STAFF-JAIL POLICE STAFF LONGEVITY	36,000.00 65,850.00	65,850.00	10,725.35	48,250.00	0.00	25,274.65 48,250.00		25,274.65 48,250.00	
100.3120.0014	POLICE STAFF LONGEVITY POLICE EDUCATION STIPENDS	16,000.00	16,000.00	0.00	16,000.00	0.00	16,000.00		16,000.00	
100.3120.0013	POLICE STAFF HOLIDAY COMP	190,000.00	190,000.00	26,910.48	163,089.52	0.00	163,089.52		163,089.52	
100.3120.0018	POLICE UNIFORM ALLOWANCE	5,700.00	5,700.00	5,700.00	0.00	0.00	0.00		0.00	
100.3120.0017	POLICE NIGHT DIFFERENTIAL	80,000.00	80,000.00	23,230.36	56,769.64	0.00	56,769.64		56,769.64	
100.3120.0018	POLICE NIGHT DIFFERENTIAL POLICE COMPENSATED ABS	130,000.00	535,316.00	410,315.21	125,000.79	0.00	125,000.79		125,000.79	
100.3120.0019	POLICE UNIFORMS	20,000.00	20,214.44	9,815.78	10,398.66	1,550.00	8,848.66		8,848.66	
100.3120.0020	POLICE MOTOR VEHICLES	165,000.00	206,007.00	95,299.18	110,598.66	81,512.00	29,195.82		29,195.82	
100.3120.0021 100.3120.0024	POLICE ACCIDENT REPAIRS	4,000.00	4,000.00	5,022.40	(1,022.40)	0.00	(1,022.40)	2,000.00	<u>977.60</u>	BR#1
100.3120.0024	POLICE OTHER EQUIPMENT	95,000.00	131,389.37	3,542.87	127,846.50	53,288.43	74,558.07	1,600.00	76,158.07	BR#6
100.3120.0027	POLICE SPEC EQUIP GRANTS - SEIZED ASS	0.00	7,327.00	7,326.63	0.37	0.00	0.37	1,000.00	0.37	DR#0
100.3120.0029	POLICE-CONTRACT EXPENSES	35,000.00	35,000.00	17,127.52	17,872.48	5,157.01	12,715.47		12,715.47	
100.3120.0040	POLICE MOTOR VEHICLE FUEL	75,000.00	75,000.00	53,101.18	21,898.82	16,754.90	5,143.92		5,143.92	
100.3120.0041	POLICE OFFICE UTILITIES EXP	25,000.00	25,000.00	8,305.28	16,694.72	189.98	16,504.74		16,504.74	
100.3120.0042	POLICE INSURANCE COVERAGE	80,000.00	80,000.00	30,864.08	49,135.92	0.00	49,135.92		49,135.92	
100.3120.0043	POLICE CONSULTING SERVICES	30,000.00	50,000.00	900.00	49,100.00	0.00	49,100.00		49,100.00	
100.3120.0044	POLICE VEHICLE MAINT.	95,000.00	95,000.00	33,544.94	61,455.06	25,802.32	35,652.74		35,652.74	
100.3120.0045	POLICE RENTALS/LEASES	100,000.00	140,000.00	21,271.65	118,728.35	30,670.62	88,057.73		88,057.73	
100.3120.0040	POLICE CONFERENCE/TRAIN	100,000.00	125,728.00	38,207.13	87,520.87	2,315.73	85,205.14		85,205.14	
100.3120.0048	POLICE DARE PROGRAM	5,000.00	5,000.00	929.30	4,070.70	0.00	4,070.70		4,070.70	
100.3120.0048	POLICE UNIFORM CLEAN/REP	4,000.00	4,000.00	892.40	3,107.60	0.00	3,107.60		3,107.60	
100.3120.0045	POLICE NON UNIFORM RETIRE	71,100.00	71,100.00	0.00	71,100.00	0.00	71,100.00		71,100.00	
100.3120.0080	POLICE RETIREMENT UNIFORM	1,200,000.00	1,200,000.00	0.00	1,200,000.00	0.00	1,200,000.00		1,200,000.00	
100.3120.0082	POLICE SOCIAL SECURITY	420,000.00	420,000.00	157,157.99	262,842.01	0.00	262,842.01		262,842.01	
100.3120.0082	POLICE WORKMANS COMP.	160,000.00	160,000.00	110,000.00	50,000.00	0.00	50,000.00		50,000.00	
100.3120.0083	POLICE HEALTH INSURANCE	862,600.00	862,600.00	415,387.31	447,212.69	0.00	447,212.69		447,212.69	
100.3120.0085	POLICE-OPTICAL & DENTAL	90,720.00	90,720.00	41,497.84	49,222.16	0.00	49,222.16		49,222.16	
100.3120.0085	RETIREES HEALTH INSURANCE	1,200,000.00	1,200,000.00	479,875.19	720,124.81	0.00	720,124.81		720,124.81	
100.3120.0087	POLICE CIVILIAN DISAB INS	735.00	735.00	87.96	647.04	0.00	647.04		647.04	
100.3120.0089	POLICE MEDICAL PHYSICALS	3,000.00	3,000.00	1,800.00	1,200.00	0.00	1,200.00		1,200.00	
100.3120.0090	MCT MOBILITY TAX	13,475.00	13,475.00	3,942.97	9,532.03	0.00	9,532.03		9,532.03	
100.3121.0012	LAKE PATROL OVERTIME	45,000.00	45,000.00	1,520.00	43,480.00	0.00	43,480.00		43,480.00	
100.3121.0012		15,000.00	139,478.32	0.00	139,478.32	124,478.32	15,000.00		15,000.00	
100.3121.0020	LAKE PATROL CONTR EXPENSE	5,000.00	5,000.00	835.34	4,164.66	213.98	3,950.68		3,950.68	
100.3121.0040	LAKE PATROL BOAT FUELS	1,500.00	1,500.00	275.00	1,225.00	0.00	1,225.00		1,225.00	
100.3123.0012	COMMUNITY POLICE OVERTIME	20,000.00	20,000.00	5,095.33	14,904.67	0.00	14,904.67		14,904.67	
100.3123.0040	COMMUNITY POLICE EXPENSES	3,000.00	3,000.00	629.80	2,370.20	0.00	2,370.20		2,370.20	
100.3123.0081	POLICE RETIREMENT	1,150.00	1,150.00	0.00	1,150.00	0.00	1,150.00		1,150.00	
100.3123.0082	SOCIAL SECURITY	306.00	306.00	0.00	306.00	0.00	306.00		306.00	
100.3124.0040	POLICE K-9 EXPENSES	0.00	7,500.00	2,581.82	4,918.18	0.00	4,918.18		4,918.18	
100.3310.0011	SIGN CONTROL PERSONAL SER	85,290.00	85,290.00	32,800.00	52,490.00	0.00	52,490.00		52,490.00	
100.3310.0011	SIGN CONTROL OVER TIME	6,500.00	6,500.00	499.02	6,000.98	0.00	6,000.98		6,000.98	
100.3310.0017	SIGN CONTROL UNIFORM ALL	600.00	600.00	600.00	0.00	0.00	0.00		0.00	
100.3310.0020	SIGNS EQUIPMENT EXPENSE	12,500.00	12,500.00	6,883.05	5,616.95	1,700.00	3,916.95		3,916.95	
100.3310.0040	SIGNS CONTRACTUAL EXPENSE	7,500.00	7,500.00	1,584.35	5,915.65	0.00	5,915.65		5,915.65	
100.3310.0045	SIGN STREET LINES	32.000.00	32,000.00	0.00	32,000.00	0.00	32,000.00		32.000.00	

ACCOUNT # ACCOUNT DESC 100.3310.0048 SIGN MISC.EXPENSE 100.3310.0080 EMPLOYEE RETIREMENT 100.3310.0082 SOCIAL SECURITY 100.3310.0084 HEALTH INSURANCE 100.3310.0085 WELFARE FUND 100.3310.0085 WELFARE FUND 100.3510.0011 DOG CONTROL PART TIM 100.3510.0040 DOG CONTROL PART TIM 100.3510.0045 DOG CONTROL CONTRACT EXPENSE 100.3510.0046 SPCA CONTRACT EXPENSE 100.3510.0046 SPCA CONTRACT EXPENSE 100.3520.0010 CODE ENFORCER PERS SE 100.3620.0011 CODE ENFORCEMENT-STI 100.3620.0012 CODE ENFORCEMENT-STI 100.3620.0014 CODE SOTHER COMP 100.3620.0040 CODES CONTRACT LALEX 100.3620.0041 BUILDING ALARM POSTA 100.3620.0042 CODES DEPT UTILITIES EX 100.3620.0043 CODE SYSTEM MAINTEN 100.3620.0044 CODE SINFORCMIT EMP 100.3620.0045 VITAL STATSICS STIPENI 100.3620.0046 RETIREES HEALTH INSURA 100.3620.0041 <	ORIGINA	L ADJUSTED	YTD ACTUAL	UNEXPENDED	YTD	YTD AVAILABLE	BUDGET NET BUDGET	BUDGET
100.3310.0080 EMPLOYEE RETIREMENT 100.3310.0082 SOCIAL SECURITY 100.3310.0084 HEALTH INSURANCE 100.3310.0084 HEALTH INSURANCE 100.3310.0085 WELFARE FUND 100.3510.0011 DOG CONTROL 100.3510.0013 DOG CONTROL PART TIM 100.3510.0045 DOG CONTROL CONTRAC 100.3510.0046 SPCA CONTROL CONTRAC 100.3510.0046 SPCA CONTROL CONTRAC 100.3510.0047 DOG CONTROL CONTRAC 100.3510.0048 SPCA CONTRACT EXPENSI 100.3620.0011 CODE ENFORCER PERS SE 100.3620.0012 CODE SOTHER COMP 100.3620.0014 CODES OTHER COMP 100.3620.0041 BUILDING ALARM POSTAT 100.3620.0042 CODES DEPT UTLITIES EX 100.3620.0043 CODES SYSTEM MAINTEN 100.3620.0044 CODES SYSTEM MAINTEN 100.3620.0045 CODES SYSTEM MAINTEN 100.3620.0046 RETIRES HEALTH INSURA 100.3620.0047 CODE SITHORCEMIT EMP 100.3620.0048 RETIRES HEALTH INSURA 100.3620.0045 VI	DESCRIPTION BUDGET	BUDGET	EXPENDED	BALANCE	ENCUMBERED	BALANCE	ADJUSTMENT BALANCE	REVISION #
100.3310.0082 SOCIAL SECURITY 100.3310.0083 WORKMANS COMPENSAT 100.3310.0084 HEALTH INSURANCE 100.3310.0085 WELFARE FUND 100.3510.0011 DOG CONTROL PART TIM 100.3510.0013 DOG CONTROL PART TIM 100.3510.0045 DOG CONTROL PART TIM 100.3510.0046 SPCA CONTRACT EXPENSI 100.3510.0047 DOG CONTROL PART TIM 100.3520.0010 CODE ENFORCEMENT-ST. 100.3620.0011 CODE ENFORCEMENT-ST. 100.3620.0012 CODE SOTHER COMP 100.3620.0014 CODES OTHER COMP 100.3620.0040 CODES OTHER COMP 100.3620.0041 BUILDING ALARM POSTAT 100.3620.0042 CODES SYSTEM MAINTEN 100.3620.0043 CODES SYSTEM MAINTEN 100.3620.0046 CODES SYSTEM MAINTEN 100.3620.0047 CODE ENFORCEMENT TR/ 100.3620.0086 RETIREES HEALTH INSURAT 100.3620.0086 RETIRES HEALTH INSURAT 100.3620.0086 VITAL STAT PERS.SERVICE 100.3620.0080 VITAL STAT PERS.SERVICE 100.4020.0011 <td>SE 20</td> <td>0.00 200.00</td> <td>0.00</td> <td>200.00</td> <td>0.00</td> <td>200.00</td> <td>200.00</td> <td></td>	SE 20	0.00 200.00	0.00	200.00	0.00	200.00	200.00	
100.3310.0083 WORKMANS COMPENSA 100.3310.0084 HEALTH INSURANCE 100.3310.0085 WELFARE FUND 100.3510.0011 DOG CONTROL 100.3510.0013 DOG CONTROL CONTRAC 100.3510.0045 DOG CONTROL CONTRAC 100.3510.0045 DOG CONTROL CONTRAC 100.3510.0046 SPCA CONTRACT EXPENSI 100.3510.0046 SPCA CONTRACT EXPENSI 100.3620.0010 CODE ENFORCER PERS SE 100.3620.0011 CODE ENFORCE-STAFF O. 100.3620.0012 CODE SOTHER COMP 100.3620.0014 CODES OTHER COMP 100.3620.0040 CODES OTHER COMP 100.3620.0041 BUILDING ALARM POSTA/ 100.3620.0042 CODES SYSTEM MAINTEN 100.3620.0043 CODES SYSTEM MAINTEN 100.3620.0046 CODES ENFORCMNT EMP 100.3620.0047 CODE ENFORCEMENT TR/ 100.3620.0048 CODES SYSTEM MAINTEN 100.3620.0047 CODE ENFORCMIT EMP 100.3620.0048 CODES ENFORCMIT EMP 100.3620.0045 VITAL STAT PERS.SERVICE 100.4020.0011 VIT	MENT 13,50	0.00 13,500.00	0.00	13,500.00	0.00	13,500.00	13,500.00	
100.3310.0084 HEALTH INSURANCE 100.3310.0085 WELFARE FUND 100.3510.0011 DOG CONTROL 100.3510.0013 DOG CONTROL PART TIM 100.3510.0045 DOG CONTROL PART TIM 100.3510.0046 SPCA CONTROL SPEC. EXP 100.3510.0046 SPCA CONTROL SPEC. EXP 100.3510.0046 SPCA CONTROL SPEC. EXP 100.3620.0010 CODE ENFORCER PERS SE 100.3620.0011 CODE ENFORCESTAFF O. 100.3620.0012 CODE ENFORCESTAFF O. 100.3620.0014 CODE SOTHAC COMP 100.3620.0040 CODES OTHER COMP 100.3620.0041 BUILDING ALARM POSTA' 100.3620.0042 CODES DEPT UTILITIES EX 100.3620.0045 CODES SYSTEM MAINTEMP 100.3620.0046 CODES ENFORCMNT EMP 100.3620.0080 VITAL STAT PERS.SERVICE 100.3620.0080 VITAL STAT PERS.SERVICE 100.4020.0011 VITAL STAT PERS.SERVICE 100.4020.0012 VERTIME 100.5010.0013 TEMP STAFF 100.5010.0014 HIGHWAY ADMIN STAFF COM 100.5010.0015 <	7,45	0.00 7,450.00	2,442.33	5,007.67	0.00	5,007.67	5,007.67	
100.3310.0085 WELFARE FUND 100.3510.0011 DOG CONTROL PART TIM 100.3510.0013 DOG CONTROL PART TIM 100.3510.0040 DOG CONTROL SPEC. EXP 100.3510.0045 DOG CONTROL SPEC. EXP 100.3510.0046 SPCA CONTRACT EXPENSIS 100.3510.0046 DOG CONTROL SPEC. EXP 100.3510.0046 DOG CONTROL SPEC. EXP 100.3620.0011 CODE ENFORCEMENT-ST 100.3620.0012 CODE ENFORCEMENT-ST 100.3620.0014 CODE SOTHER COMP 100.3620.0040 CODES SOTHER COMP 100.3620.0041 BUILDING ALARM POSTA 100.3620.0042 CODES SYSTEM MAINTEN 100.3620.0045 CODES SYSTEM MAINTEN 100.3620.0046 CODES SYSTEM MAINTEN 100.3620.0047 CODE SNFORCMIT EMP 100.3620.0048 RETIRES HEALTH INSURA 100.3620.0049 VITAL STAT PERS.SERVICE 100.3620.0041 VITAL STAT PERS.SERVICE 100.3620.0042 VITAL STAT PERS.SERVICE 100.4020.0011 VITAL STAT PERS.SERVICE 100.4020.0012 VERTIME 100.5010.001	IPENSATION 4,70	5.00 4,705.00	1,800.00	2,905.00	0.00	2,905.00	2,905.00	
100.3510.0011 DOG CONTROL 100.3510.0013 DOG CONTROL PART TIM 100.3510.0040 DOG CONTROL CONTRAC 100.3510.0045 DOG CONTROL SPEC. EXP 100.3510.0046 SPCA CONTRAC EXPENSI 100.3510.0046 SPCA CONTRAC EXPENSI 100.3510.0046 SPCA CONTRAC EXPENSI 100.3620.0011 CODE ENFORCER PERS SE 100.3620.0012 CODE ENFORCE-STAFF O. 100.3620.0014 CODES OTHER COMP 100.3620.0040 CODES OTHER COMP 100.3620.0041 CUDES OTHER COMP 100.3620.0042 CODES OTHER COMP 100.3620.0043 CODES SYSTEM MAINTEN 100.3620.0044 CODE STORCEMENT TR./ 100.3620.0085 CODES SYSTEM MAINTEN 100.3620.0086 RETIRES HEALTH INSURA 100.3620.0087 VITAL STAT PERS.SERVICE 100.3620.0080 VITAL STAT SEMP BENEFI 100.3620.0080 VITAL STATS EMP BENEFI 100.5010.0011 HWY ADMIN STAFF COM 100.5010.0012 OVERTIME 100.5010.0013 TEMP STAFF 100.5010.0046 HIGHWA	CE 31,80	0.00 31,800.00	21,486.92	10,313.08	0.00	10,313.08	10,313.08	
100.3510.0013 DOG CONTROL PART TIM 100.3510.0045 DOG CONTROL CONTRAC 100.3510.0046 SPCA CONTROL SPEC. EXP 100.3510.0046 SPCA CONTRACT EXPENSI 100.3510.0046 SPCA CONTRACT EXPENSI 100.3510.0046 SPCA CONTRACT EXPENSI 100.3520.0011 CODE ENFORCER PERS SE 100.3620.0012 CODE ENFORCE-STAFF O. 100.3620.0014 CODE SOTHER COMP 100.3620.0040 CODES OTHER COMP 100.3620.0041 BUILDING ALARM POSTA 100.3620.0042 CODES DEPT UTILITIES EX 100.3620.0043 CODES SYSTEM MAINTEN 100.3620.0044 CODES SYSTEM MAINTEN 100.3620.0045 CODES SENFORCMNT EMP 100.3620.0086 RETIRES HEALTH INSURA 100.3620.0080 VITAL STATISTICS STIPENI 100.3620.0080 VITAL STATS EMP BENEFI 100.5010.0011 HWY ADMIN STAFF OTHE 100.5010.0012 OVERTIME 100.5010.0013 TEMP STAFF 100.5010.0046 HIGHWAY ADMIN CONTR 100.5010.0047 HIGHWAY ADMIN CONTR 100.5010.0046 </td <td>1,05</td> <td></td> <td></td> <td>525.00</td> <td>0.00</td> <td>525.00</td> <td>525.00</td> <td></td>	1,05			525.00	0.00	525.00	525.00	
100.3510.0040 DOG CONTROL CONTRACT 100.3510.0045 DOG CONTROL SPEC. EXP 100.3510.0046 SPCA CONTRACT EXPENSI 100.3520.0010 CODE ENFORCER PERS SE 100.3620.0011 CODE ENFORCEMENT-ST. 100.3620.0012 CODE ENFORCE-STAFF O. 100.3620.0014 CODE ENFORCEMENT-ST. 100.3620.0019 CODES OTHER COMP 100.3620.0040 CODES OTHER COMP 100.3620.0041 BUILDING ALARM POSTA 100.3620.0042 CODES SYSTEM MAINTEN 100.3620.0043 CODES SYSTEM MAINTEN 100.3620.0044 CODES ENFORCEMENT TR/ 100.3620.0045 CODES SYSTEM MAINTEN 100.3620.0046 CODES SYSTEM MAINTEN 100.3620.0086 RETIREES HEALTH INSURA 100.4020.0015 VITAL STAT PERS.SERVICE 100.4020.0015 VITAL STATS EMP BENEFI 100.5010.0011 HWY ADMIN STAFF COM 100.5010.0012 OVERTIME 100.5010.0013 TEMP STAFF 100.5010.0014 HIGHWAY ADMIN CONTR 100.5010.0046 HIGHWAY ADMIN CONTR 100.5010.0047	32,00			19,692.30	0.00	19,692.30	19,692.30	
100.3510.0045 DOG CONTROL SPEC. EXP 100.3510.0046 SPCA CONTRACT EXPENSION 100.35210.0080 DOG CNTRL EMPLOYEE BI 100.3620.0011 CODE ENFORCER PERS SE 100.3620.0012 CODE ENFORCE-STAFF O. 100.3620.0014 CODE SOTHER COMP 100.3620.0014 CODE SOTHER COMP 100.3620.0014 CODES OTHER COMP 100.3620.0040 CODES OTHER COMP 100.3620.0041 BUILDING ALARM POSTA/ 100.3620.0042 CODES DEPT UTILITIES EX 100.3620.0043 CODES SYSTEM MAINTEN 100.3620.0044 CODES ENFORCENT TR/ 100.3620.0045 CODES SYSTEM MAINTEN 100.3620.0046 CODES ENFORCMNT EMP 100.3620.0080 CODES ENFORCMNT EMP 100.3620.0080 VITAL STAT PERS.SERVICE 100.4020.0080 VITAL STATS EMP BENEFI 100.4020.0011 HWY SUPT PERSONAL SET 100.5010.0012 OVERTIME 100.5010.0013 TEMP STAFF 100.5010.0014 HIGHWAY ADMIN LONGE 100.5010.0045 HIGHWAY ADMIN CONTR 100.5010.0046	ART TIME STF 3,00	.00 3,000.00	1,153.80	1,846.20	0.00	1,846.20	1,846.20	
100.3510.0045 DOG CONTROL SPEC. EXP 100.3510.0046 SPCA CONTRACT EXPENSION 100.35210.0080 DOG CNTRL EMPLOYEE BI 100.3620.0011 CODE ENFORCER PERS SE 100.3620.0012 CODE ENFORCE-STAFF O. 100.3620.0014 CODE SOTHER COMP 100.3620.0019 CODES OTHER COMP 100.3620.0040 CODES OTHER COMP 100.3620.0041 BUILDING ALARM POSTA 100.3620.0042 CODES DEPT UTILITIES EX 100.3620.0043 CODES SYSTEM MAINTEN 100.3620.0044 CODES SYSTEM MAINTEN 100.3620.0045 CODES SHORCMNT EMP 100.3620.0046 CODES SHORCMNT EMP 100.3620.0047 CODE ENFORCEMENT TR/ 100.3620.0048 CODES SHORCMNT EMP 100.3620.0047 CODE SHORCMNT EMP 100.3620.0048 CODES SHORCMNT EMP 100.3620.0049 VITAL STAT PERS.SERVICE 100.4020.0011 VITAL STAT SEMP BENEFI 100.4020.0015 VITAL STATS EMP BENEFI 100.5010.0011 HWY ADMIN STAFF OTHE 100.5010.0012 OVERTIME 100.5010.0013 <td>ONTRACT 50,63</td> <td></td> <td></td> <td>0.00</td> <td>0.00</td> <td>0.00</td> <td>0.00</td> <td></td>	ONTRACT 50,63			0.00	0.00	0.00	0.00	
100.3510.0080 DOG CNTRL EMPLOYEE B 100.3620.0010 CODE ENFORCER PERS SE 100.3620.0011 CODE ENFORCE-STAFF O. 100.3620.0012 CODE ENFORCE-STAFF O. 100.3620.0014 CODE ENFORCE-STAFF O. 100.3620.0014 CODE SOTHER COMP 100.3620.0040 CODES OTHER COMP 100.3620.0041 BUILDING ALARM POSTA 100.3620.0042 CODES DEPT UTILITIES EX 100.3620.0045 CODES SYSTEM MAINTEN 100.3620.0047 CODE ENFORCEMENT TR 100.3620.0048 CODES ENFORCMIT EMP 100.3620.0047 CODE ENFORCEMENT TR 100.3620.0080 CITAL STAT PERS.SERVICE 100.4020.0011 VITAL STAT PERS.SERVICE 100.4020.0012 VITAL STAT PERS.SERVICE 100.5010.0011 HWY ADMIN STAFF COM 100.5010.0012 OVERTIME 100.5010.0013 TEMP STAFF 100.5010.0014 HIGHWAY ADMIN LONGE 100.5010.0040 HIGHWAY ADMIN CONTR 100.5010.0041 HIGHWAY ADMIN NOTATR 100.5010.0046 HIGHWAY ADMIN NOTATR 100.5010.0047		.00 200.00		200.00	0.00	200.00	200.00	
100.3620.0010 CODE ENFORCER PERS SE 100.3620.0011 CODE ENFORCE-STAFF O. 100.3620.0012 CODE ENFORCE-STAFF O. 100.3620.0014 CODE SOTHER COMP 100.3620.0019 CODES OTHER COMP 100.3620.0040 CODES CONTRACTUAL EX 100.3620.0041 BUILDING ALARM POSTAT 100.3620.0042 CODES DEPT UTLITIES EX 100.3620.0043 CODES SYSTEM MAINTEN 100.3620.0044 CODES SYSTEM MAINTEN 100.3620.0045 CODES SYSTEM MAINTEN 100.3620.0046 RETIRES HEALTH INSURA 100.3620.0080 VITAL STAT PERS.SERVICE 100.4020.0011 VITAL STAT SEMP BENEFI 100.5010.0010 HWY SUPT PERSONAL SET 100.5010.0011 HWY ADMIN STAFF COM 100.5010.0012 OVERTIME 100.5010.0013 TEMP STAFF 100.5010.0014 HIGHWAY ADMIN CONTR 100.5010.0040 HIGHWAY ADMIN CONTR 100.5010.0041 HIGHWAY ADMIN CONTR 100.5010.0042 HIGHWAY ADMIN CONTR 100.5010.0043 HIGHWAY GARAGE SEQUID 100.5012.0044	EXPENSE 10,00	0.00 10,000.00	10,000.00	0.00	0.00	0.00	0.00	
100.3620.0011 CODE ENFORCEMENT-ST/ 100.3620.0012 CODE ENFORCE-STAFF O. 100.3620.0014 CODE ENF STAFF LONGEV 100.3620.0019 CODES OTHER COMP 100.3620.0040 CODES CONTRACTUAL EX 100.3620.0041 BUILDING ALARM POSTAV 100.3620.0042 CODES DEPT UTILITIES EX 100.3620.0045 CODES SYSTEM MAINTEN 100.3620.0046 CODES SYSTEM MAINTEN 100.3620.0080 CODES ENFORCMENT TR/ 100.3620.0080 CODES HEALTH INSURA 100.4020.0011 VITAL STAT FERS.SERVICE 100.4020.0012 VITAL STAT FERS.SERVICE 100.4020.0013 VITAL STAT FERSONAL SET 100.5010.0011 HWY SUPT PERSONAL SET 100.5010.0012 OVERTIME 100.5010.0013 TEMP STAFF 100.5010.0014 HIGHWAY ADMIN CONTR 100.5010.0045 HIGHWAY ADMIN CONTR 100.5010.0046 HIGHWAY ADMIN CONTR 100.5010.0047 HIGHWAY GARAGE COUT 100.5010.0048 RETIREES HEALTH INSRU/ 100.5012.0040 HIGHWAY GARAGE CONT 100.5132.0041				6,784.71	0.00	6,784.71	6,784.71	
100.3620.0012 CODE ENFORCE-STAFF 0. 100.3620.0014 CODE ENF STAFF LONGEV 100.3620.0019 CODES OTHER COMP 100.3620.0040 CODES OTHER COMP 100.3620.0041 BUILDING ALARM POSTA 100.3620.0042 CODES DEPT UTILITIES EX 100.3620.0043 CODES SYSTEM MAINTEN 100.3620.0044 CODES ENFORCEMENT TR/ 100.3620.0086 CODES ENFORCMNT EMP 100.3620.0086 RETIREES HEALTH INSURA 100.4020.0011 VITAL STAT PERS.SERVICE 100.4020.0015 VITAL STATS EMP BENEFI 100.5010.0010 HWY SUPT PERSONAL SET 100.5010.0011 HWY ADMIN STAFF COM 100.5010.0012 OVERTIME 100.5010.0013 TEMP STAFF 100.5010.0014 HIGHWAY ADMIN CONTR 100.5010.0045 HIGHWAY ADMIN CONTR 100.5010.0046 HIGHWAY ADMIN TRAIN 100.5010.0047 HIGHWAY GARAGE EQUIF 100.5010.0048 HIGHWAY GARAGE CONT 100.5012.0041 HIGHWAY GARAGE CONT 100.5013.0042 HIGHWAY GARAGE CONT 100.5132.0044				66,586.80	0.00	66,586.80	66,586.80	
100.3620.0014 CODE ENF STAFF LONGEV 100.3620.0019 CODES OTHER COMP 100.3620.0040 CODES OTHER COMP 100.3620.0041 BUILDING ALARM POSTA 100.3620.0042 CODES DEPT UTILITIES EX 100.3620.0045 CODES SYSTEM MAINTEN 100.3620.0047 CODE ENFORCEMENT TR/ 100.3620.0080 CODES ENFORCMNT EMP 100.3620.0080 CODES ENFORCMNT EMP 100.3620.0080 VITAL STAT PERS.SERVICE 100.4020.0011 VITAL STAT PERS.SERVICE 100.4020.0015 VITAL STATS EMP BENETI 100.5010.0011 HWY SUPT PERSONAL SET 100.5010.0012 OVERTIME 100.5010.0013 TEMP STAFF 100.5010.0014 HIGHWAY ADMIN LONGE 100.5010.0015 HIGHWAY ADMIN CONTR 100.5010.0046 HIGHWAY ADMIN CONTR 100.5010.0047 HIGHWAY ADMIN CONTR 100.5010.0046 HIGHWAY ADMIN CONTR 100.5010.0047 HIGHWAY GARAGE EQUIF 100.5010.0046 HIGHWAY GARAGE CONT 100.5012.0041 HIGHWAY GARAGE CONT 100.50132.0041		,		207,637.60	0.00	207,637.60	207,637.60	
100.3620.0019 CODES OTHER COMP 100.3620.0040 CODES CONTRACTUAL EX 100.3620.0041 BUILDING ALARM POSTA 100.3620.0042 CODES DEPT UTILITIES EX 100.3620.0045 CODES SYSTEM MAINTEN 100.3620.0046 CODES ENFORCEMENT TR 100.3620.0047 CODE ENFORCEMENT TR 100.3620.0080 CODES ENFORCMIT EMP 100.3620.0080 CODES ENFORCMIT EMP 100.3620.0080 VITAL STAT PERS.SERVICE 100.4020.0011 VITAL STAT PERS.SERVICE 100.4020.0010 HWY SUPT PERSONAL SEI 100.5010.0011 HWY ADMIN STAFF COM 100.5010.0012 OVERTIME 100.5010.0013 TEMP STAFF 100.5010.0014 HIGHWAY ADMIN LONGE 100.5010.0015 HWY ADMIN STAFF OTHE 100.5010.0040 HIGHWAY ADMIN CONTR 100.5010.0041 HIGHWAY ADMIN NONTR 100.5010.0042 HIGHWAY ADMIN NONTR 100.5010.0043 HIGHWAY ADMIN NONTR 100.5010.0044 HIGHWAY GARAGE EQUID 100.5012.0041 HIGHWAY GARAGE CONT 100.5132.0041		,		4,716.76	0.00	4,716.76	4,716.76	
100.3620.0019 CODES OTHER COMP 100.3620.0040 CODES CONTRACTUAL EX 100.3620.0041 BUILDING ALARM POSTA 100.3620.0042 CODES DEPT UTILITIES EX 100.3620.0045 CODES SYSTEM MAINTEN 100.3620.0046 CODES ENFORCEMENT TR 100.3620.0047 CODE ENFORCEMENT TR 100.3620.0080 CODES ENFORCMIT EMP 100.3620.0080 CODES ENFORCMIT EMP 100.3620.0080 VITAL STAT PERS.SERVICE 100.4020.0011 VITAL STAT PERS.SERVICE 100.4020.0010 HWY SUPT PERSONAL SEI 100.5010.0011 HWY ADMIN STAFF COM 100.5010.0012 OVERTIME 100.5010.0013 TEMP STAFF 100.5010.0014 HIGHWAY ADMIN LONGE 100.5010.0015 HIGHWAY ADMIN CONTR 100.5010.0040 HIGHWAY ADMIN CONTR 100.5010.0041 HIGHWAY ADMIN NONTR 100.5010.0042 HIGHWAY ADMIN NONTR 100.5010.0043 HIGHWAY GARAGE EQUID 100.5012.0044 HIGHWAY GARAGE CONT 100.5132.0024 HIGHWAY GARAGE CONT 100.5132.0044	,			2,300.00	0.00	2,300.00	2,300.00	
100.3620.0040 CODES CONTRACTUAL EX 100.3620.0041 BUILDING ALARM POSTA 100.3620.0042 CODES DEPT UTILITIES EX 100.3620.0045 CODES SYSTEM MAINTEN 100.3620.0047 CODE ENFORCEMENT TR/ 100.3620.0047 CODE ENFORCMINT EMP 100.3620.0080 CODES ENFORCMNT EMP 100.3620.0080 RETIRES HEALTH INSURA 100.4020.0011 VITAL STAT PERS.SERVICE 100.4020.0012 VITAL STAT PERS.STIPENI 100.4020.0010 HWY SUPT PERSONAL SET 100.5010.0010 HWY SUPT PERSONAL SET 100.5010.0011 HWY ADMIN STAFF COM 100.5010.0012 OVERTIME 100.5010.0013 TEMP STAFF 100.5010.0014 HIGHWAY ADMIN LONGE 100.5010.0040 HIGHWAY ADMIN CONTR 100.5010.0046 HIGHWAY ADMIN CONTR 100.5010.0047 HIGHWAY ADMIN NOTARE 100.5010.0046 HIGHWAY ADMIN NOTARE 100.5010.0047 HIGHWAY ADMIN CONTR 100.5012.0040 HIGHWAY GARAGE EQUIT 100.5132.0021 HIGHWAY GARAGE CONT 100.5132.0041 <td>,,,</td> <td></td> <td></td> <td>10,000.00</td> <td>0.00</td> <td>10,000.00</td> <td>10,000.00</td> <td></td>	,,,			10,000.00	0.00	10,000.00	10,000.00	
100.3620.0041 BUILDING ALARM POSTA 100.3620.0042 CODES DEPT UTILITIES EX 100.3620.0045 CODES DEPT UTILITIES EX 100.3620.0047 CODE SIFORCMINT EMP 100.3620.0080 CODES ENFORCMINT EMP 100.3620.0080 RETIRES HEALTH INSURA 100.4020.0011 VITAL STAT PERS.SERVICE 100.4020.0015 VITAL STAT PERS.SERVICE 100.4020.0010 HWY SUPT PERSONAL SET 100.5010.0011 HWY ADMIN STAFF COM 100.5010.0012 OVERTIME 100.5010.0013 TEMP STAFF 100.5010.0014 HIGHWAY ADMIN STAFF OTHE 100.5010.0015 HIGHWAY ADMIN CONTR 100.5010.0040 HIGHWAY ADMIN CONTR 100.5010.0047 HIGHWAY ADMIN CONTR 100.5010.0080 RETIREES HEALTH INSUAL 100.5010.0080 HIGHWAY GARAGE EQUIF 100.5010.0080 HIGHWAY GARAGE EQUIF 100.5010.0080 HIGHWAY GARAGE EQUIF 100.5132.0041 HIGHWAY GARAGE HEAT 100.5132.0042 HIGHWAY GARAGE HEAT 100.5132.0044 HIGHWAY GARAGE HEAT 100.5132.	-7			3,710.20	0.00	3,710.20	3,710.20	
100.3620.0042 CODES DEPT UTILITIES EX 100.3620.0047 CODES SYSTEM MAINTEN 100.3620.0047 CODE ENFORCEMENT TR 100.3620.0080 CODES ENFORCMNT EMP 100.3620.0086 RETIREES HEALTH INSURA 100.4020.0011 VITAL STAT PERS.SERVICE 100.4020.0011 VITAL STAT PERS.SERVICE 100.4020.0011 HWY SUPT PERSONAL SEI 100.5010.0011 HWY SUPT PERSONAL SEI 100.5010.0011 HWY ADMIN STAFF COM 100.5010.0013 TEMP STAFF 100.5010.0014 HIGHWAY ADMIN LONGE 100.5010.0015 HIGHWAY ADMIN CONTR 100.5010.0040 HIGHWAY ADMIN CONTR 100.5010.0040 HIGHWAY ADMIN CONTR 100.5010.0080 HIGHWAY ADMIN TEMP BI 100.5010.0080 HIGHWAY GARAGE EQUIF 100.5010.0080 HIGHWAY GARAGE CONT 100.5010.0080 HIGHWAY GARAGE CONT 100.5132.0021 HIGHWAY GARAGE LAAT 100.5132.0041 HIGHWAY GARAGE LAAT 100.5132.0042 HIGHWAY GARAGE LAAR 100.5132.0044 HIGHWAY GARAGE LAAR 100.5132		,		860.41	0.00	860.41	860.41	
100.3620.0045 CODES SYSTEM MAINTEN 100.3620.0047 CODE ENFORCEMENT TR/ 100.3620.0080 CODES ENFORCMNT EMP 100.3620.0086 RETIREES HEALTH INSURA 100.4020.0011 VITAL STAT PERS.SERVICE 100.4020.0015 VITAL STAT PERS.SERVICE 100.4020.0016 VITAL STAT PERS.SERVICE 100.4020.0017 VITAL STAT PERS.SERVICE 100.4020.0018 VITAL STATS EMP BENEFI 100.5010.0011 HWY SUPT PERSONAL SET 100.5010.0011 HWY ADMIN STAFF COM 100.5010.0012 OVERTIME 100.5010.0013 TEMP STAFF 100.5010.0014 HIGHWAY ADMIN LONGE 100.5010.0014 HIGHWAY ADMIN CONTR 100.5010.0040 HIGHWAY ADMIN CONTR 100.5010.0040 HIGHWAY ADMIN TRAIN 100.5010.0080 HIGHWAY GARAGE EQUIF 100.5010.0080 HIGHWAY GARAGE CONT 100.5132.0021 HIGHWAY GARAGE CONT 100.5132.0021 HIGHWAY GARAGE CONT 100.5132.0041 HIGHWAY GARAGE LONT 100.5132.0042 HIGHWAY GARAGE LONT 100.5132.0044 </td <td>,</td> <td></td> <td></td> <td>1,020.12</td> <td>0.00</td> <td>1,020.12</td> <td>1,020.12</td> <td></td>	,			1,020.12	0.00	1,020.12	1,020.12	
100.3620.0047 CODE ENFORCEMENT TR/ 100.3620.0080 CODES ENFORCMNT EMP 100.3620.0080 RETIREES HEALTH INSUR/ 100.4020.0011 VITAL STAT PERS.SERVICE 100.4020.0015 VITAL STAT PERS.SERVICE 100.4020.0080 VITAL STATS EMP BENETI 100.5010.0011 HWY SUPT PERSONAL SET 100.5010.0012 OVERTIME 100.5010.0013 TEMP STAFF 100.5010.0014 HIGHWAY ADMIN STAFF COME 100.5010.0014 HIGHWAY ADMIN CONTR 100.5010.0014 HIGHWAY ADMIN CONTR 100.5010.0014 HIGHWAY ADMIN CONTR 100.5010.0040 HIGHWAY ADMIN CONTR 100.5010.0040 HIGHWAY ADMIN TRAIN 100.5010.0080 HIGHWAY GARAGE EQUID 100.5132.0020 HIGHWAY GARAGE CONT 100.5132.0021 HIGHWAY GARAGE CONT 100.5132.0041 HIGHWAY GARAGE CONT 100.5132.0042 HIGHWAY GARAGE CONT 100.5132.0044 HIGHWAY GARAGE LATH 100.5132.0045 HIGHWAY GARAGE LATH 100.5132.0046 HIGHWAY GARAGE LATH 100.5132.0047		,		1,467.00	0.00	1,467.00	1,467.00	
100.3620.0080 CODES ENFORCMNT EMP 100.3620.0086 RETIREES HEALTH INSURA 100.4020.0011 VITAL STAT PERS.SERVICE 100.4020.0015 VITAL STAT PERS.SERVICE 100.4020.0015 VITAL STAT PERS.SERVICE 100.4020.0010 HIX STAT SEMP BENEFI 100.5010.0010 HWY SUPT PERSONAL SEI 100.5010.0011 HWY ADMIN STAFF COM 100.5010.0012 OVERTIME 100.5010.0013 TEMP STAFF 100.5010.0014 HIGHWAY ADMIN LONGE 100.5010.0019 HWY ADMIN STAFF OTHE 100.5010.0040 HIGHWAY ADMIN CONTR 100.5010.0046 HIGHWAY ADMIN CONTR 100.5010.0047 HIGHWAY ADMIN NONT 100.5010.0048 RETIREES HEALTH INSULA 100.5010.0040 HIGHWAY GARAGE EQUID 100.5012.0021 HIGHWAY GARAGE CONT 100.5132.0021 HIGHWAY GARAGE CONT 100.5132.0041 HIGHWAY GARAGE UTILT 100.5132.0044 HIGHWAY GARAGE UTILT 100.5132.0045 HIGHWAY GARAGE ALARE 100.5132.0046 HIGHWAY GARAGE ALARE 100.5132.0047 <td></td> <td>,</td> <td></td> <td>2,000.00</td> <td>0.00</td> <td>2,000.00</td> <td>2,000.00</td> <td></td>		,		2,000.00	0.00	2,000.00	2,000.00	
100.4020.0011 VITAL STAT PERS.SERVICE 100.4020.0015 VITAL STATISTICS STIPENI 100.4020.0080 VITAL STATS EMP BENEFI 100.5010.0010 HWY SUPT PERSONAL SEI 100.5010.0011 HWY ADMIN STAFF COM 100.5010.0012 OVERTIME 100.5010.0013 TEMP STAFF 100.5010.0014 HIGHWAY ADMIN LONGE 100.5010.0019 HWY ADMIN STAFF OTHE 100.5010.0040 HIGHWAY ADMIN CONTR 100.5010.0046 HIGHWAY ADMIN CONTR 100.5010.0047 HIGHWAY ADMIN CONTR 100.5010.0080 HIGHWAY ADMIN CONTR 100.5010.0080 RETIREES HEALTH INSRUA 100.5010.0080 HIGHWAY GARAGE EQUIF 100.5132.0021 HIGHWAY GARAGE EQUIF 100.5132.0021 HIGHWAY GARAGE PROP 100.5132.0041 HIGHWAY GARAGE UTILI 100.5132.0042 HIGHWAY GARAGE PROP 100.5132.0044 HIGHWAY GARAGE ALARI 100.5132.0045 HIGHWAY REFUSE DISPO 100.5132.0046 HIGHWAY REFUSE DISPO 100.5132.0047 HIGHWAY REFUSE DISPO 100.5132.0040 <td>,</td> <td></td> <td></td> <td>148,448.25</td> <td>0.00</td> <td>148,448.25</td> <td>148,448.25</td> <td></td>	,			148,448.25	0.00	148,448.25	148,448.25	
100.4020.0015 VITAL STATISTICS STIPENI 100.4020.0080 VITAL STATS EMP BENEFI 100.5010.0010 HWY SUPT PERSONAL SEI 100.5010.0011 HWY ADMIN STAFF COM 100.5010.0013 TEMP STAFF 100.5010.0014 HIGHWAY ADMIN LONGE 100.5010.0013 TEMP STAFF 100.5010.0014 HIGHWAY ADMIN CONTR 100.5010.0040 HIGHWAY ADMIN CONTR 100.5010.0046 HIGHWAY ADMIN CONTR 100.5010.0047 HIGHWAY ADMIN CONTR 100.5010.0080 HIGHWAY ADMIN TEMP BI 100.5010.0080 HIGHWAY ADMIN TEMP BI 100.5010.0080 HIGHWAY GARAGE EQUIF 100.5132.0020 HIGHWAY GARAGE EQUIF 100.5132.0021 HIGHWAY GARAGE CONT 100.5132.0041 HIGHWAY GARAGE UTILT 100.5132.0042 HIGHWAY GARAGE LARI 100.5132.0044 HIGHWAY GARAGE LARI 100.5132.0045 HIGHWAY GARAGE LARI 100.5132.0046 HIGHWAY REFUSE DISPO 100.5132.0047 HIGHWAY REFUSE DISPO 100.5132.0046 HIGHWAY SULIDING CLEP 100.5132.0047				10,037.68	0.00	10,037.68	10,037.68	
100.4020.0015 VITAL STATISTICS STIPENI 100.4020.0080 VITAL STATS EMP BENEFI 100.5010.0010 HWY SUPT PERSONAL SEI 100.5010.0011 HWY ADMIN STAFF COM 100.5010.0013 TEMP STAFF 100.5010.0014 HIGHWAY ADMIN LONGE 100.5010.0013 TEMP STAFF 100.5010.0014 HIGHWAY ADMIN CONTR 100.5010.0040 HIGHWAY ADMIN CONTR 100.5010.0046 HIGHWAY ADMIN CONTR 100.5010.0047 HIGHWAY ADMIN CONTR 100.5010.0080 HIGHWAY ADMIN TEMP BI 100.5010.0080 HIGHWAY ADMIN TEMP BI 100.5010.0080 HIGHWAY GARAGE EQUIF 100.5132.0020 HIGHWAY GARAGE EQUIF 100.5132.0021 HIGHWAY GARAGE CONT 100.5132.0041 HIGHWAY GARAGE UTILT 100.5132.0042 HIGHWAY GARAGE LARI 100.5132.0044 HIGHWAY GARAGE LARI 100.5132.0045 HIGHWAY GARAGE LARI 100.5132.0046 HIGHWAY REFUSE DISPO 100.5132.0047 HIGHWAY REFUSE DISPO 100.5132.0046 HIGHWAY SULIDING CLEP 100.5132.0047		,	,	7,692.30	0.00	7,692.30	7,692.30	
100.4020.0080 VITAL STATS EMP BENEFI 100.5010.0010 HWY SUPT PERSONAL SER 100.5010.0011 HWY ADMIN STAFF COM 100.5010.0012 OVERTIME 100.5010.0013 TEMP STAFF 100.5010.0014 HIGHWAY ADMIN STAFF OTHE 100.5010.0014 HIGHWAY ADMIN CONTR 100.5010.0040 HIGHWAY ADMIN CONTR 100.5010.0047 HIGHWAY ADMIN CONTR 100.5010.0080 HIGHWAY ADMIN TRAIN 100.5010.0080 HIGHWAY ADMIN TRAIN 100.5010.0080 HIGHWAY GARAGE EQUIF 100.5132.0020 HIGHWAY GARAGE EQUIF 100.5132.0021 HIGHWAY GARAGE EQUIF 100.5132.0041 HIGHWAY GARAGE ECONT 100.5132.0042 HIGHWAY GARAGE ECONT 100.5132.0044 HIGHWAY GARAGE LATH 100.5132.0045 HIGHWAY GARAGE LOUF 100.5132.0046 HIGHWAY GARAGE ALARI 100.5132.0047 HIGHWAY GARAGE ALARI 100.5132.0046 HIGHWAY GARAGE ALARI 100.5132.0047 HIGHWAY REFUSE DISPO 100.5132.0046 HIGHWAY GARAGE ALARI 100.5132.0047		,		4,615.40	0.00	4,615.40	4,615.40	
100.5010.0010 HWY SUPT PERSONAL SEF 100.5010.0011 HWY ADMIN STAFF COM 100.5010.0012 OVERTIME 100.5010.0013 TEMP STAFF 100.5010.0014 HIGHWAY ADMIN LONGE 100.5010.0019 HWY ADMIN STAFF OTHE 100.5010.0019 HWY ADMIN STAFF OTHE 100.5010.0040 HIGHWAY ADMIN CONTR 100.5010.0047 HIGHWAY ADMIN CONTR 100.5010.0046 HIGHWAY ADMIN CONTR 100.5010.0080 HIGHWAY ADMIN NEMP BI 100.5010.0086 RETIREES HEALTH INSRUF 100.5132.0021 HIGHWAY GARAGE EQUIT 100.5132.0021 HIGHWAY GARAGE CONT 100.5132.0041 HIGHWAY GARAGE CONT 100.5132.0042 HIGHWAY GARAGE PROP 100.5132.0044 HIGHWAY GARAGE LONG 100.5132.0045 HIGHWAY GARAGE ALARE 100.5132.0046 HIGHWAY GARAGE ALARE 100.5132.0047 HIGHWAY GARAGE ALARE 100.5132.0046 HIGHWAY GARAGE ALARE 100.5132.0047 HIGHWAY GARAGE ALARE 100.5132.0046 HIGHWAY GARAGE ALARE 100.5132.0047	,	,		3,836.71	0.00	3,836.71	3,836.71	
100.5010.0011 HWY ADMIN STAFF COM 100.5010.0012 OVERTIME 100.5010.0013 TEMP STAFF 100.5010.0014 HIGHWAY ADMIN LONGE 100.5010.0019 HWY ADMIN STAFF OTHE 100.5010.0040 HIGHWAY ADMIN CONTR 100.5010.0040 HIGHWAY ADMIN CONTR 100.5010.0040 HIGHWAY ADMIN CONTR 100.5010.0047 HIGHWAY ADMIN CONTR 100.5010.0086 RETIREES HEALTH INSRUA 100.50132.0020 HIGHWAY GARAGE SPEC 100.5132.0021 HIGHWAY GARAGE CONT 100.5132.0041 HIGHWAY GARAGE UTILT 100.5132.0042 HIGHWAY GARAGE UTILT 100.5132.0044 HIGHWAY GARAGE UTILT 100.5132.0045 HIGHWAY GARAGE ALARI 100.5132.0046 HIGHWAY GARAGE ALARI 100.5132.0047 HIGHWAY GARAGE ALARI 100.5132.0046 HIGHWAY GARAGE ALARI 100.5132.0047 HIGHWAY GARAGE ALARI 100.5132.0046 HIGHWAY GARAGE ALARI 100.5132.0047 HIGHWAY SARAGE ALARI 100.5132.0046 HIGHWAY SARAGE ALARI 100.5132.0047		,		85,043.84	0.00	85,043.84	85,043.84	
100.5010.0012 OVERTIME 100.5010.0013 TEMP STAFF 100.5010.0014 HIGHWAY ADMIN LONGE 100.5010.0019 HWY ADMIN STAFF OTHE 100.5010.0019 HWY ADMIN STAFF OTHE 100.5010.0040 HIGHWAY ADMIN CONTR 100.5010.0046 HIGHWAY ADMIN CONTR 100.5010.0047 HIGHWAY ADMIN TRAIN 100.5010.0046 HIGHWAY ADMIN TRAIN 100.5010.0047 HIGHWAY ADMIN TRAIN 100.5010.0046 HIGHWAY GARAGE EQUI 100.5132.0020 HIGHWAY GARAGE EQUI 100.5132.0021 HIGHWAY GARAGE CONT 100.5132.0040 HIGHWAY GARAGE UTILI 100.5132.0041 HIGHWAY GARAGE UTILI 100.5132.0042 HIGHWAY GARAGE UTILI 100.5132.0044 HIGHWAY GARAGE UTILI 100.5132.0045 HIGHWAY GARAGE LARI 100.5132.0046 HIGHWAY REFUSE DISPO 100.5132.0047 HIGHWAY REFUSE DISPO 100.5132.0040 STREET LIGHTING UTILITI 100.5132.0040 STREET LIGHTING UTILITI 100.5132.0040 REC.ADMIN PERSONAL SE 100.7020.0010		,	,	162,345.20	0.00	162,345.20	162,345.20	
100.5010.0013 TEMP STAFF 100.5010.0014 HIGHWAY ADMIN LONGE 100.5010.0019 HWY ADMIN STAFF OTHE 100.5010.0019 HWY ADMIN STAFF OTHE 100.5010.0040 HIGHWAY ADMIN CONTR 100.5010.0046 HIGHWAY ADMIN CONTR 100.5010.0047 HIGHWAY ADMIN TRAIN 100.5010.0080 HIGHWAY ADMIN EMP BI 100.5010.0080 RETIREES HEALTH INSRUA 100.5132.0020 HIGHWAY GARAGE EQUIF 100.5132.0021 HIGHWAY GARAGE EQUIF 100.5132.0040 HIGHWAY GARAGE PROP 100.5132.0041 HIGHWAY GARAGE UTILI 100.5132.0042 HIGHWAY GARAGE PROP 100.5132.0044 HIGHWAY GARAGE ALARI 100.5132.0045 HIGHWAY GARAGE ALARI 100.5132.0046 HIGHWAY REFUSE DISPO 100.5132.0047 HIGHWAY REFUSE DISPO 100.5132.0040 STREET LIGHTING UTILITI 100.5132.0040 STREET LIGHTING UTILITI 100.5132.0040 REC.ADMIN PERSONAL SE 100.7020.0010 REC.ADMIN STAFF OVERT	2,50			859.01	0.00	859.01	859.01	
100.5010.0014 HIGHWAY ADMIN LONGE 100.5010.0019 HWY ADMIN STAFF OTHE 100.5010.0040 HIGHWAY ADMIN CONTR 100.5010.0046 HIGHWAY ADMIN CONTR 100.5010.0046 HIGHWAY ADMIN CONTR 100.5010.0047 HIGHWAY ADMIN TRAIN 100.5010.0080 HIGHWAY ADMIN TRAIN 100.5010.0080 RETIREES HEALTH INSRUA 100.5132.0020 HIGHWAY GARAGE EQUIF 100.5132.0021 HIGHWAY GARAGE CONT 100.5132.0040 HIGHWAY GARAGE CONT 100.5132.0041 HIGHWAY GARAGE HEAT 100.5132.0042 HIGHWAY GARAGE PROP 100.5132.0044 HIGHWAY GARAGE LARI 100.5132.0045 HIGHWAY GARAGE ALARI 100.5132.0046 HIGHWAY GARAGE ALARI 100.5132.0047 HIGHWAY REFUSE DISPO 100.5132.0046 HIGHWAY REFUSE DISPO 100.5132.0047 HIGHWAY REFUSE DISPO 100.5132.0040 STREET LIGHTING UTILITI 100.5132.0040 STREET LIGHTING UTILITI 100.5132.0040 STREET LIGHTING UTILITI 100.7020.0010 REC.ADMIN STAFF 100.	2,50			2,500.00	0.00	2,500.00	2,500.00	
100.5010.0019 HWY ADMIN STAFF OTHE 100.5010.0040 HIGHWAY ADMIN CONTR 100.5010.0046 HIGHWAY ADMIN CONTR 100.5010.0047 HIGHWAY ADMIN CONTR 100.5010.0080 HIGHWAY ADMIN TRAIN 100.5010.0080 HIGHWAY ADMIN TRAIN 100.5010.0080 RETIREES HEALTH INSRU/ 100.5112.0020 HIGHWAY GARAGE EQUIF 100.5132.0021 HIGHWAY GARAGE CONT 100.5132.0041 HIGHWAY GARAGE CONT 100.5132.0042 HIGHWAY GARAGE CONT 100.5132.0044 HIGHWAY GARAGE CONT 100.5132.0045 HIGHWAY GARAGE DILL 100.5132.0046 HIGHWAY GARAGE DILL 100.5132.0047 HIGHWAY GARAGE PROP 100.5132.0046 HIGHWAY GARAGE ALARI 100.5132.0047 HIGHWAY REFUSE DISPO: 100.5132.0046 HIGHWAY REFUSE DISPO: 100.5132.0047 HIGHWAY REFUSE DISPO: 100.5132.0046 HIGHWAY REFUSE DISPO: 100.5132.0047 HIGHWAY REFUSE DISPO: 100.5132.0048 STREET LIGHTING UTILITI 100.7020.0010 REC.ADMIN STAFF 100.70	,	,		2,100.00	0.00	2,100.00	2,100.00	
100.5010.0040 HIGHWAY ADMIN CONTR 100.5010.0046 HIGHWAY ADMIN CONTR 100.5010.0047 HIGHWAY ADMIN CONTR 100.5010.0047 HIGHWAY ADMIN TAIN 100.5010.0080 HIGHWAY ADMIN EMP BI 100.5010.0086 RETIREES HEALTH INSRUA 100.5132.0020 HIGHWAY GARAGE EQUID 100.5132.0021 HIGHWAY GARAGE CONT 100.5132.0040 HIGHWAY GARAGE CONT 100.5132.0041 HIGHWAY GARAGE UTILIT 100.5132.0042 HIGHWAY GARAGE UTILIT 100.5132.0044 HIGHWAY GARAGE ALARI 100.5132.0045 HIGHWAY GARAGE ALARI 100.5132.0046 HIGHWAY GARAGE ALARI 100.5132.0047 HIGHWAY REFUSE DISPO 100.5132.0046 HIGHWAY REFUSE DISPO 100.5132.0047 HIGHWAY REFUSE DISPO 100.5132.0046 HIGHWAY REFUSE DISPO 100.5132.0047 HIGHWAY REFUSE DISPO 100.5182.0040 STREET LIGHTING UTILITI 100.7020.0011 REC.ADMIN PERSONAL SE 100.7020.0011 REC.ADMIN STAFF 100.7020.0012 REC ADMIN STAFF OVERT <td></td> <td>,</td> <td></td> <td>5,000.00</td> <td>0.00</td> <td>5,000.00</td> <td>5,000.00</td> <td></td>		,		5,000.00	0.00	5,000.00	5,000.00	
100.5010.0046 HIGHWAY ADMIN CONTR 100.5010.0047 HIGHWAY ADMIN TRAIN 100.5010.0080 HIGHWAY ADMIN TRAIN 100.5010.0080 HIGHWAY ADMIN EMP BI 100.5010.0080 HIGHWAY ADMIN EMP BI 100.5132.0020 HIGHWAY GARAGE EQUIF 100.5132.0021 HIGHWAY GARAGE SPEC 100.5132.0040 HIGHWAY GARAGE HEATT 100.5132.0041 HIGHWAY GARAGE HEATT 100.5132.0042 HIGHWAY GARAGE HEATT 100.5132.0044 HIGHWAY GARAGE HEATT 100.5132.0045 HIGHWAY GARAGE LARR 100.5132.0046 HIGHWAY GARAGE LARR 100.5132.0047 HIGHWAY REFUSE DISPO: 100.5132.0040 STREET LIGHTING UTILITI 100.5132.0040 STREET LIGHTING UTILITI 100.5132.0040 STREET LIGHTING UTILITI 100.5132.0040 STREET LIGHTING UTILITI 100.5132.0040 REC.ADMIN STAFF 100.7020.0011 REC.ADMIN STAFF OVERT	,			1,147.50	200.00	947.50	947.50	
100.5010.0047 HIGHWAY ADMIN TRAIN 100.5010.0080 HIGHWAY ADMIN EMP BI 100.5010.0086 RETIREES HEALTH INSRUA 100.5132.0020 HIGHWAY GARAGE EQUIF 100.5132.0021 HIGHWAY GARAGE EQUIF 100.5132.0040 HIGHWAY GARAGE CONT 100.5132.0041 HIGHWAY GARAGE HEATT 100.5132.0042 HIGHWAY GARAGE HEATT 100.5132.0044 HIGHWAY GARAGE HEATT 100.5132.0045 HIGHWAY GARAGE ALARI 100.5132.0046 HIGHWAY GARAGE ALARI 100.5132.0047 HIGHWAY REFUSE DISPO 100.5132.0040 STREET LIGHTING UTILITI 100.5132.0041 HIGHWAY REFUSE DISPO 100.5132.0045 HIGHWAY REFUSE DISPO 100.5132.0046 STREET LIGHTING UTILITI 100.5132.0047 HIGHWAY REFUSE DISPO 100.5132.0040 STREET LIGHTING UTILITI 100.5020.0010 REC.ADMIN STAFF 100.7020.0011 REC ADMIN STAFF OVERT		,		1,594.65	1,344.65	250.00	250.00	
100.5010.0080 HIGHWAY ADMIN EMP BI 100.5010.0086 RETIREES HEALTH INSRUA 100.5132.0020 HIGHWAY GARAGE EQUIF 100.5132.0021 HIGHWAY GARAGE EQUIF 100.5132.0040 HIGHWAY GARAGE CONT 100.5132.0041 HIGHWAY GARAGE CONT 100.5132.0042 HIGHWAY GARAGE UTILI 100.5132.0044 HIGHWAY GARAGE UTILI 100.5132.0045 HIGHWAY GARAGE LARI 100.5132.0046 HIGHWAY GARAGE LARI 100.5132.0047 HIGHWAY REFUSE DISPO 100.5132.0040 STREET LIGHTING UTILITI 100.5132.0040 STREET LIGHTING UTILITI 100.5132.0041 HIGHWAY REFUSE DISPO 100.5132.0045 HIGHWAY SARAGE ALARI 100.5132.0046 STREET LIGHTING UTILITI 100.5132.0047 HIGHWAY REFUSE DISPO 100.5132.0040 STREET LIGHTING UTILITI 100.5132.0041 REC.ADMIN PERSONAL SE 100.7020.0011 REC.ADMIN STAFF 100.7020.0012 REC ADMIN STAFF OVERT		,		2,660.00	512.00	2,148.00	2,148.00	
100.5010.0086 RETIREES HEALTH INSRUA 100.5132.0020 HIGHWAY GARAGE EQUIF 100.5132.0021 HIGHWAY GARAGE SPEC 100.5132.0040 HIGHWAY GARAGE CONT 100.5132.0041 HIGHWAY GARAGE HEAT 100.5132.0042 HIGHWAY GARAGE UTILIT 100.5132.0044 HIGHWAY GARAGE PROP 100.5132.0045 HIGHWAY GARAGE PROP 100.5132.0046 HIGHWAY GARAGE ALAR 100.5132.0047 HIGHWAY GARAGE ALAR 100.5132.0046 HIGHWAY REFUSE DISPO 100.5132.0047 HIGHWAY REFUSE DISPO 100.5132.0040 STREET LIGHTING UTILITI 100.5132.0041 REC.ADMIN PERSONAL SE 100.7020.0011 REC.ADMIN STAFF 100.7020.0012 REC ADMIN STAFF OVERT	,	,		105,127.97	0.00	105,127.97	105,127.97	
100.5132.0020 HIGHWAY GARAGE EQUII 100.5132.0021 HIGHWAY GARAGE SPEC 100.5132.0040 HIGHWAY GARAGE CONT 100.5132.0041 HIGHWAY GARAGE CONT 100.5132.0041 HIGHWAY GARAGE HEAT 100.5132.0042 HIGHWAY GARAGE UTLIT 100.5132.0044 HIGHWAY GARAGE PROP 100.5132.0045 HIGHWAY GARAGE ALARI 100.5132.0046 HIGHWAY GARAGE ALARI 100.5132.0047 HIGHWAY REFUSE DISPO 100.5132.0046 STREET LIGHTING UTLILTI 100.5132.0047 HIGHWAY REFUSE DISPO 100.5132.0046 STREET LIGHTING UTLILTI 100.5182.0040 STREET LIGHTING UTLILTI 100.7020.0010 REC.ADMIN PERSONAL SE 100.7020.0011 REC.ADMIN STAFF 100.7020.0012 REC ADMIN STAFF OVERT	-/			39,402.80	0.00	39,402.80	39,402.80	
100.5132.0021 HIGHWAY GARAGE SPEC 100.5132.0040 HIGHWAY GARAGE CONT 100.5132.0041 HIGHWAY GARAGE HEAT 100.5132.0042 HIGHWAY GARAGE UTILIT 100.5132.0044 HIGHWAY GARAGE UTILIT 100.5132.0045 HIGHWAY GARAGE PROP 100.5132.0046 HIGHWAY GARAGE ALARI 100.5132.0047 HIGHWAY GARAGE ALARI 100.5132.0046 HIGHWAY REFUSE DISPO 100.5132.0047 HIGHWAY REFUSE DISPO 100.5182.0040 STREET LIGHTING UTILITI 100.7020.0010 REC.ADMIN PERSONAL SE 100.7020.0011 REC.ADMIN STAFF 100.7020.0012 REC ADMIN STAFF OVERT		,		5,799.99	0.00	5,799.99	5,799.99	
100.5132.0040 HIGHWAY GARAGE CONT 100.5132.0041 HIGHWAY GARAGE HEAT 100.5132.0042 HIGHWAY GARAGE UTILIT 100.5132.0044 HIGHWAY GARAGE PROP 100.5132.0045 HIGHWAY GARAGE ALARI 100.5132.0046 HIGHWAY GARAGE ALARI 100.5132.0046 HIGHWAY GARAGE ALARI 100.5132.0047 HIGHWAY REFUSE DISPO 100.5182.0040 STREET LIGHTING UTILITI 100.7020.0010 REC.ADMIN PERSONAL SE 100.7020.0011 REC.ADMIN STAFF 100.7020.0012 REC ADMIN STAFF OVERT		,		3,779.47	669.22	3,110.25	3,110.25	
100.5132.0041 HIGHWAY GARAGE HEAT 100.5132.0042 HIGHWAY GARAGE UTILIT 100.5132.0044 HIGHWAY GARAGE PROP 100.5132.0045 HIGHWAY BUILDING CLE 100.5132.0046 HIGHWAY BUILDING CLE 100.5132.0047 HIGHWAY REFUSE DISPO: 100.5132.0040 STREET LIGHTING UTILITI 100.5020.0010 REC.ADMIN PERSONAL SE 100.7020.0011 REC.ADMIN STAFF 100.7020.0012 REC ADMIN STAFF OVERT				26,461.89	14,300.36	12,161.53	12,161.53	
100.5132.0042 HIGHWAY GARAGE UTILIT 100.5132.0044 HIGHWAY GARAGE PROP 100.5132.0045 HIGHWAY BUILDING CLEA 100.5132.0046 HIGHWAY BUILDING CLEA 100.5132.0047 HIGHWAY GARAGE ALARI 100.5132.0040 STREET LIGHTING UTILITI 100.5120.0010 REC.ADMIN PERSONAL SE 100.7020.0011 REC.ADMIN STAFF 100.7020.0012 REC ADMIN STAFF OVERT		,	,	8,270.31	0.00	8,270.31	8,270.31	
100.5132.0044 HIGHWAY GARAGE PROP 100.5132.0045 HIGHWAY BUILDING CLE/ 100.5132.0046 HIGHWAY GARAGE ALARI 100.5132.0047 HIGHWAY REFUSE DISPO 100.5132.0040 STREET LIGHTING UTILITI 100.5020.0010 REC.ADMIN PERSONAL SE 100.7020.0011 REC.ADMIN STAFF 100.7020.0012 REC ADMIN STAFF OVERT		,		10,707.14	1,679.55	9,027.59	9,027.59	
100.5132.0045 HIGHWAY BUILDING CLE/ 100.5132.0046 HIGHWAY GARAGE ALARI 100.5132.0047 HIGHWAY REFUSE DISPO 100.5182.0040 STREET LIGHTING UTILITI 100.7020.0010 REC.ADMIN PERSONAL SE 100.7020.0011 REC.ADMIN STAFF 100.7020.0012 REC ADMIN STAFF OVERT		,		31,064.00	0.00	31.064.00	31.064.00	
100.5132.0046 HIGHWAY GARAGE ALARI 100.5132.0047 HIGHWAY REFUSE DISPO 100.5182.0040 STREET LIGHTING UTILITI 100.7020.0010 REC.ADMIN PERSONAL SE 100.7020.0011 REC.ADMIN STAFF 100.7020.0012 REC ADMIN STAFF OVERT				3,427.40	3,427.40	0.00	0.00	
100.5132.0047 HIGHWAY REFUSE DISPO 100.5132.0040 STREET LIGHTING UTILITI 100.7020.0010 REC.ADMIN PERSONAL SE 100.7020.0011 REC.ADMIN STAFF 100.7020.0012 REC ADMIN STAFF OVERT		,		2,667.95	0.00	2,667.95	2,667.95	
100.5182.0040 STREET LIGHTING UTILITI 100.7020.0010 REC.ADMIN PERSONAL SE 100.7020.0011 REC.ADMIN STAFF 100.7020.0012 REC ADMIN STAFF OVERT	/-	,		2,525.00	0.00	2,525.00	2,525.00	
100.7020.0010 REC.ADMIN PERSONAL SE 100.7020.0011 REC.ADMIN STAFF 100.7020.0012 REC ADMIN STAFF OVERT	,			12,164.59	0.00	12,164.59	12,164.59	
100.7020.0011 REC.ADMIN STAFF 100.7020.0012 REC ADMIN STAFF OVERT		,	,	77,286.60	0.00	77,286.60	77,286.60	
100.7020.0012 REC ADMIN STAFF OVERT				122,752.90	0.00	122,752.90	122,752.90	
				10,103.74	0.00	10,103.74	10,103.74	
100.7020.0013 NEC ADIVIN TENTORART	,			19,752.06	0.00	19,752.06	10,103.74	
100.7020.0014 REC.ADM.STAFF LONGEV		,	,	2,700.00	0.00	2,700.00	2,700.00	
100.7020.0014 REC.ADMI.STAFF LONGEV 100.7020.0017 REC ADM UNIFORM ALLC		0.00 7,100.00 0.00 500.00	,	500.00	0.00	500.00	500.00	
100.7020.0017 REC ADM UNIFORM ALLC				0.00	0.00	0.00	0.00	
100.7020.0019 REC STAFF PAID Absence 100.7020.0020 REC ADM OFFICE EQUIPM			,	(2,591.94)	0.00	(2,591.94)	3,000.00 408.06	BR#7

		ORIGINAL	ADJUSTED	YTD ACTUAL	UNEXPENDED	YTD	YTD AVAILABLE	BUDGET	NET BUDGET	BUDGET
ACCOUNT #	ACCOUNT DESCRIPTION	BUDGET	BUDGET	EXPENDED	BALANCE	ENCUMBERED	BALANCE	ADJUSTMENT	BALANCE	REVISION #
100.7020.0040	REC ADM CONTRACTUAL EXP	13,000.00	13,000.00	7,229.78	5,770.22	1,211.70	4,558.52		4,558.52	
100.7020.0041	REC ADMIN VEHICLE FUELS	1,500.00	1,500.00	0.00	1,500.00	0.00	1,500.00		1,500.00	
100.7020.0042	RECREATION UTILITIES	20,000.00	20,000.00	16,231.25	3,768.75	200.00	3,568.75		3,568.75	
100.7020.0043	BLDG ALARM CONTRACTS	1,245.00	1,245.00	1,100.00	145.00	0.00	145.00		145.00	
100.7020.0044	REC BLDG CONCESSION EXP	2,000.00	0.00	0.00	0.00	0.00	0.00		0.00	
100.7020.0045	REC BLDG.SPECIAL REPAIRS	5,000.00	10,000.00	0.00	10,000.00	9,937.94	62.06		62.06	
100.7020.0047	RECREATION STAFF TRAINING	1,000.00	1,000.00	0.00	1,000.00	0.00	1,000.00		1,000.00	
100.7020.0048	RECREATION PUBLICATION EX	14,000.00	14,000.00	7,435.04	6,564.96	0.00	6,564.96		6,564.96	
100.7020.0049	REC ADMIN MISC EXPENSES	9,500.00	9,500.00	5,400.87	4,099.13	0.00	4,099.13		4,099.13	
100.7020.0080	REC ADMIN EMPLOYE BENEFIT	187,000.00	187,000.00	66,844.43	120,155.57	0.00	120,155.57		120,155.57	
	RETIREES HEALTH INSURANCE	40,000.00	40,000.00	11,751.72	28,248.28	0.00	28,248.28		28,248.28	
100.7110.0011 100.7110.0012	PARK MAINTAINENCE STAFF PARK STAFF OVERTIME	194,963.00	194,963.00	74,246.92	120,716.08	0.00	120,716.08	500.00	120,716.08 387.35	BR#7
100.7110.0012	PARK STAFF OVERTIME PARK MAINT TEMP STAFF	3,000.00 30,000.00	3,000.00 30,000.00	3,112.65 1,723.36	(112.65) 28,276.64	0.00	(112.65) 28,276.64	500.00		BR#7
	PARK MAINT TENP STAFF PARK MAINT STAFF LONG.	5,300.00	5,300.00	4,600.00	700.00	0.00	700.00	(500.00)	27,776.64 700.00	DR#7
100.7110.0014	PARK MAINT STAFF LONG. PARK STAFF UNIFORM ALLOW	1,500.00	1,500.00	4,000.00	1,500.00	0.00	1,500.00		1,500.00	
	PARK MAINTAINENCE EQUIP	30,000.00	30,000.00	1,016.50	28,983.50	0.00	28,983.50		28,983.50	
100.7110.0022	PARK SPECIAL EQUIPMENT	0.00	21,887.00	0.00	21,887.00	0.00	21,887.00		21,887.00	
	PARK CONTRACTUAL EXPENSE	60,000.00	60,100.00	46,695.17	13,404.83	3,866.84	9,537.99		9,537.99	
	PARK & MAINTAINENCE FUELS	6,700.00	6,700.00	2,087.73	4,612.27	0.00	4,612.27		4,612.27	
100.7110.0042	PARK OUT BLDG.UTILITIES	2,000.00	2,000.00	533.87	1,466.13	0.00	1,466.13		1,466.13	
100.7110.0045	PARK MAINTENANCE CONTRACT	70,000.00	70,000.00	0.00	70,000.00	153.39	69,846.61		69,846.61	
100.7110.0046	PARK FACILITY LEASES	110,000.00	110,000.00	0.00	110,000.00	0.00	110,000.00		110,000.00	
100.7110.0047	PARK REFUSE DISPOSAL	3,500.00	3,500.00	584.00	2,916.00	0.00	2,916.00		2,916.00	
	PARK EMPLOYEE BENEFITS	131,500.00	131,500.00	43,120.69	88,379.31	0.00	88,379.31		88,379.31	
	RETIREES HEALTH INSURANCE	7,500.00	7,500.00	2,355.12	5,144.88	0.00	5,144.88		5,144.88	
	SYCAMORE BALLFIELD EQUIP	1,000.00	1,000.00	0.00	1,000.00	0.00	1,000.00		1,000.00	
	SYCAMORE FIELD CONT EXP	2,000.00	0.00	0.00	0.00	0.00	0.00		0.00	
	MCDONOUGH FIELDS EQUIPMENT	1,000.00	1,000.00	0.00	1,000.00	0.00	1,000.00		1,000.00	
	MCDONOUGH FIELDS CONTRACT EXP MCDONOUGH RD SKATE PARK	5,000.00	5,000.00 18,790.00	2,317.75	2,682.25 18,790.00	355.00 0.00	2,327.25		2,327.25 18,790.00	
	MCDONOUGH RD SKATE PARK MCDONOUGH FIELDS UTILITIES	11,800.00	11,800.00	3,670.21	8,129.79	0.00	8,129.79		8,129.79	
	MCDONOUGH FIELDS OTILITIES MCDONOUGH FIELDS ALARM EXPENSE	2,500.00	2,500.00	1,956.36	543.64	0.00	543.64		543.64	
	MCDONOUGH FIELDS ALARM EXPENSE	40,000.00	40,000.00	0.00	40,000.00	0.00	40,000.00	(5,000.00)		BR#7
	CHAMBER PARK IMPROVEMENTS	5,000.00	5,000.00	0.00	5,000.00	0.00	5,000.00	(3,000.00)	5,000.00	Dian
100.7113.0040	CHAMBER PARK CONTRACT EXP	5,000.00	5,000.00	460.00	4,540.00	2,283.00	2,257.00		2,257.00	
	CHAMBER PARK UTILITY EXPENSE	5,000.00	5,000.00	150.98	4,849.02	0.00	4,849.02		4,849.02	
100.7113.0043	CHAMBER PARK ALARM EXPENSE	2,000.00	2,000.00	1,697.28	302.72	0.00	302.72		302.72	
100.7113.0045	SWAN COVE PARK IMPROVEMENTS	50,000.00	150,000.00	24,320.99	125,679.01	19,325.00	106,354.01		106,354.01	
100.7114.0040	RED MILLS CONTRACT EXPENS	5,000.00	5,000.00	3,579.31	1,420.69	0.00	1,420.69		1,420.69	
100.7114.0042	RED MILLS PARK - UTILITIES	1,000.00	1,000.00	125.88	874.12	0.00	874.12		874.12	
	AIRPORT PARK EQUIPMENT	50,000.00	99,140.00	7,192.34	91,947.66	27,047.76	64,899.90		64,899.90	
100.7115.0040	AIRPORT PK CONTRACT EXPNS	20,000.00	20,000.00	21,054.51	(1,054.51)	855.78	(1,910.29)	5,000.00	3,089.71	BR#7
	AIRPORT PARK UTILITY EXPENSE	12,000.00	12,000.00	6,071.97	5,928.03	0.00	5,928.03		5,928.03	
	AIRPORT PARK ALARM EXPENSE	500.00	1,160.00	1,160.00	0.00	0.00	0.00		0.00	
	VOLZ PARK CONTRACT EXPNSE	200.00	200.00	0.00	200.00	0.00	200.00		200.00	
100.7117.0020	CARMADA PARK EQUIPMENT	1,000.00	1,000.00	0.00	1,000.00	0.00	1,000.00		1,000.00	
100.7117.0040	CARMADA PARK CONT EXPENSE	10,000.00	10,000.00	3,238.50	6,761.50	355.00	6,406.50		6,406.50	
100.7117.0042 100.7117.0043	CARMARDA PARK UTILITIES	4,000.00	4,000.00	232.32	3,767.68	0.00	3,767.68		3,767.68 2,000.00	
100./11/.0043	CAMARDA PARK ALARM EXPENSE BALDWIN MEADOW EQUIPMENT	2,000.00	2,000.00 500.00	0.00	2,000.00 500.00	0.00	2,000.00		2,000.00	
100 7119 0020	BALD WIN WEADOW EQUIPWENT		75,800.00	149.00	75,651.00	1,832.23	73,818.77		73,818.77	
100.7118.0020	BALDWIN MEADOW CONT EXPNS	1 000 00			/ 0.031.00	1,032.25	/3,010.//		/ 3,010.//	
100.7118.0040	BALDWIN MEADOW CONT EXPNS	4,000.00	,		,	0.00	2 742 67		2 7/2 67	
100.7118.0040 100.7118.0042	BALDWIN MEADOW UTILITIES	3,500.00	3,500.00	757.33	2,742.67	0.00	2,742.67 537.00		2,742.67	
100.7118.0040		,	,		,	0.00 0.00 0.00	2,742.67 537.00 2,000.00		2,742.67 537.00 2,000.00	

		ORIGINAL	ADJUSTED	YTD ACTUAL	UNEXPENDED	YTD	YTD AVAILABLE	BUDGET	NET BUDGET	BUDGET
ACCOUNT #	ACCOUNT DESCRIPTION	BUDGET	BUDGET	EXPENDED	BALANCE	ENCUMBERED	BALANCE	ADJUSTMENT	BALANCE	REVISION #
100.7120.0013	FARMERS MARKET TEMP STAFF	0.00	7,500.00	2,340.37	5,159.63	0.00	5,159.63		5,159.63	
100.7120.0040	FARMERS MARKET CONTRACT EXPENSE	2,000.00	2,000.00	914.00	1,086.00	0.00	1,086.00		1,086.00	
100.7140.0013	PLAYGROUND+REC TEMP STAFF	110,000.00	110,000.00	846.64	109,153.36	0.00	109,153.36		109,153.36	
100.7140.0020	PLAYGROUND EQUIPMENT	5,000.00	5,000.00	0.00	5,000.00	1,300.00	3,700.00		3,700.00	
100.7140.0040	PLAYGROUND CONT EXPENSE	6,000.00	6,034.87	781.71	5,253.16	3,942.39	1,310.77		1,310.77	
100.7140.0080	PLAYGRD EMPLOYEE BENEFITS	11,500.00	11,500.00	564.77	10,935.23	0.00	10,935.23		10,935.23	
100.7180.0013	BEACH TEMPORARY STAFF	75,000.00	75,000.00	0.00	75,000.00	0.00	75,000.00		75,000.00	
100.7180.0020	BEACH EQUIPMENT	2,500.00	2,500.00	0.00	2,500.00	0.00	2,500.00	(0.000.00)	2,500.00	
100.7180.0022		5,000.00	5,000.00	0.00	5,000.00	0.00	5,000.00	(3,000.00)		BR#7
100.7180.0040 100.7180.0042	BEACH CONTRACTUAL EXPENSE BEACH UTILITIES EXPENSE	10,000.00 2,000.00	10,000.00 2,000.00	0.00 781.21	10,000.00 1,218.79	2,170.23	7,829.77		7,829.77	
100.7180.0042	BEACH UTILITIES EXPENSE BEACH EMPLOYEE BENEFITS	5,500.00	5,500.00	400.00	5,100.00	0.00	5,100.00		5,100.00	
100.7190.0080	SKATING RINK EQUIPMENT	500.00	500.00	0.00	500.00	0.00	500.00		500.00	
100.7190.0020	SKATING RINK EQUIPMENT	11,000.00	41,000.00	0.00	41,000.00	0.00	41,000.00		41,000.00	
100.7190.0040	SKATING RINK CONTEXTENSE	1,000.00	1,000.00	104.49	895.51	0.00	895.51		895.51	
100.7190.0042	EQUIPMENT/LEASE RENTALS	700.00	700.00	0.00	700.00	153.39	546.61		546.61	
100.7190.0048	SKATING RINK OTHER EXPEN	500.00	500.00	0.00	500.00	0.00	500.00		500.00	
100.7190.0080	PARK OTHER EMPLOY BENEFIT	300.00	300.00	0.00	300.00	0.00	300.00		300.00	
100.7270.0040	CONCERT SERIES CONT.EXP	14,000.00	34,000.00	8,240.00	25,760.00	10,470.00	15,290.00		15,290.00	
100.7310.0013	YOUTH PROGRAM TEMP STAFF	6,000.00	6,000.00	3,946.33	2,053.67	0.00	2,053.67		2,053.67	
100.7310.0040	YOUTH CONTRACTUAL EXPENSE	16,000.00	16,060.00	4,746.98	11,313.02	591.64	10,721.38		10,721.38	
100.7310.0045	YOUTH SELF SUSTAIN PROGRM	95,000.00	95,000.00	29,253.60	65,746.40	11,805.42	53,940.98		53,940.98	
100.7410.0040	LIBRARY CONTRACT-MAHOPAC	60,000.00	60,000.00	60,000.00	0.00	0.00	0.00		0.00	
100.7410.0041	LIBRARY CONTRACT-REED MEM	40,000.00	40,000.00	40,000.00	0.00	0.00	0.00		0.00	
100.7450.0040	MUSEUM CONTRACT EXPENSE	1,000.00	1,000.00	0.00	1,000.00	0.00	1,000.00		1,000.00	
100.7450.0042	MUSEUM UTILITIES EXP	5,000.00	5,000.00	1,510.49	3,489.51	0.00	3,489.51		3,489.51	
100.7450.0043	MUSEUM ALARM EXPENSE	1,000.00	1,000.00	356.25	643.75	0.00	643.75		643.75	
100.7450.0044	MUSEUM ARCHITECT EXPENSE	0.00	2,712.50	2,325.00	387.50	387.50	0.00		0.00	
100.7510.0040	TWN.HISTORIAN CONTRACTUAL	1,000.00	1,000.00	0.00	1,000.00	0.00	1,000.00		1,000.00	
100.7550.0040	CELEBRATION CONTRACTUAL	4,000.00	4,000.00	0.00	4,000.00	0.00	4,000.00		4,000.00	
100.7610.0013	PROG.FOR AGING TEMP STAFF	2,400.00	2,400.00	1,000.00	1,400.00	0.00	1,400.00		1,400.00	
100.7610.0040	PROG FOR AGING CONT EXP	40,000.00	40,000.00	14,976.80	25,023.20	4,350.00	20,673.20		20,673.20	
100.7610.0041	OUTREACH PROGRAM FOR AGING	5,000.00	5,000.00	0.00	5,000.00	5,000.00	0.00		0.00	
100.7610.0080	EMPLOYEE BENEFITS	120.00	120.00	77.18	42.82	0.00	42.82		42.82	
100.7999.0040	PARK CAPITAL IMPROVEMENTS	50,000.00	50,000.00	0.00	50,000.00	0.00	50,000.00		50,000.00	
100.8010.0010	ZONING BOARD PERSONAL SVS	15,548.00	15,548.00	5,980.00	9,568.00	0.00	9,568.00		9,568.00 764.51	
100.8010.0040	ZONING CONTRACT EXPENSE ZONING BRD EMP BENEFITS	2,000.00	2,000.00 1,852.00	358.74 580.08	1,641.26 1,271.92	876.75	764.51		1,271.92	<u></u>
100.8010.0080	PLANNING BOARD PERS.SERVS	20,072.00	20,072.00	7,141.00	12,931.00	0.00	1,271.92		12,931.00	
100.8020.0010	PLANNING BOARD PERS.SERVS PLANNING TEMPORARY STAFF	45,000.00	45,000.00	17,203.68	27,796.32	0.00	27,796.32		27,796.32	
100.8020.0013	PLANNING TEMPORART STAFF	1,250.00	1,250.00	843.26	406.74	152.97	253.77		253.77	
100.8020.0040	PLANNING CONTRACTORE EXP	10,000.00	10,000.00	0.00	10,000.00	0.00	10,000.00		10,000.00	
100.8020.0045	PLANNING CONSULTANT	65,000.00	65,000.00	20,000.00	45,000.00	0.00	45,000.00		45,000.00	
100.8020.0046	CONSULTING SERVICES - ARCHITECT	6,000.00	6,000.00	0.00	6,000.00	0.00	6,000.00		6,000.00	
100.8020.0047	TRAINING EXPENSES	500.00	500.00	200.00	300.00	0.00	300.00		300.00	
100.8020.0080	PLANNING BRD EMP BENEFITS	6,749.00	6,749.00	2,101.08	4,647.92	0.00	4,647.92		4,647.92	
100.8090.0011	RECYCLING REGULAR STAFF	85,290.00	85,290.00	32,800.00	52,490.00	0.00	52,490.00		52,490.00	
100.8090.0012	RECYCLE STAFF OVERTIME	2,000.00	2,000.00	1,128.35	871.65	0.00	871.65		871.65	
100.8090.0013	RECYCLING TEMPORARY STAFF	20,000.00	20,000.00	7,730.80	12,269.20	0.00	12,269.20		12,269.20	
100.8090.0014	RECYCLING STAFF LONGEVITY	1,762.00	1,762.00	0.00	1,762.00	0.00	1,762.00		1,762.00	
100.8090.0017	RECYCLE STAFF UNIFOM ALL	600.00	600.00	600.00	0.00	0.00	0.00		0.00	
100.8090.0040	RECYCLE CONTRACTUAL EXP	800.00	800.00	182.12	617.88	0.00	617.88		617.88	
100.8090.0045	RECYCLE TRASH DISPOSAL	25,000.00	25,000.00	4,872.73	20,127.27	1,600.00	18,527.27		18,527.27	
100.8090.0046	RECYCLE EQUIPMENT RENTAL	25,000.00	25,000.00	0.00	25,000.00	0.00	25,000.00		25,000.00	
100.8090.0047	RECYCLING SPECIAL EXPEND	20,000.00	20,000.00	880.00	19,120.00	1,000.00	18,120.00		18,120.00	
100.8090.0048	LANDFILL MONITORING	25,000.00	25,000.00	1,229.54	23,770.46	8,050.00	15,720.46		15,720.46	

		ORIGINAL	ADJUSTED	YTD ACTUAL	UNEXPENDED	YTD	YTD AVAILABLE	BUDGET	NET BUDGET	BUDGET
ACCOUNT #	ACCOUNT DESCRIPTION	BUDGET	BUDGET	EXPENDED	BALANCE	ENCUMBERED	BALANCE	ADJUSTMENT	BALANCE	REVISION #
	EMPLOYEE RETIREMENT	9,000.00	9,000.00	0.00	9,000.00	0.00	9,000.00	ADJOOTHILIT	9,000.00	
100.8090.0082	SOCIAL SECURITY	8,700.00	8,700.00	3,118.99	5,581.01	0.00	5,581.01		5,581.01	
100.8090.0083	WORKMANS COMPENSATION	7,305.00	7,305.00	2,500.00	4,805.00	0.00	4,805.00		4,805.00	
100.8090.0084	HEALTH INSURANCE	31,800.00	31,800.00	16,582.44	15,217.56	0.00	15,217.56		15,217.56	
100.8090.0085	WELFARE FUND	1,050.00	1,050.00	525.00	525.00	0.00	525.00		525.00	
100.8090.0086	RETIREES HEALTH INSURANCE	7,200.00	7,200.00	2,355.12	4,844.88	0.00	4,844.88		4,844.88	
100.8091.0010	ENV.CONS.BOARD PERS.SERVS	12,284.00	12,284.00	3,485.00	8,799.00	0.00	8,799.00		8,799.00	
100.8091.0011	ECB WETLANDS INSPECTOR	2,500.00	2,500.00	961.50	1,538.50	0.00	1,538.50		1,538.50	
100.8091.0040	ECB CONTRACTUAL EXPENSE	300.00	300.00	0.00	300.00	0.00	300.00		300.00	
100.8091.0080	ECB EMPLOYEE BENEFITS	2,200.00	2,200.00	413.11	1,786.89	0.00	1,786.89		1,786.89	
100.8510.0040	PARK/BEAUTIFICATION EXPEN	8,000.00	8,000.00	0.00	8,000.00	4,477.96	3,522.04		3,522.04	
100.8664.0040	COMPREHENSIVE MASTER PLAN.CONTRA	0.00	23,068.83	0.00	23,068.83	23,068.83	0.00		0.00	
100.8664.0044 100.8810.0020	DOWNTOWN REVITALIZATION ENGINEEF CEMETERIES EQUIP/REPAIRS	0.00 650.00	5,800.00 650.00	5,800.00	0.00	0.00	0.00		0.00 650.00	
100.8810.0020	CEMETERIES EQUIP/REPAIRS	13,975.00	13,975.00	0.00	13,975.00	13,975.00	0.00		0.00	
100.8810.0040	TRANS TO DEBT SERVICE FD	875,000.00	875,000.00	875,000.00	0.00	0.00	0.00		0.00	
100.9902.0099	TRANSFER TO HIGHWAY FUND	240,000.00	240,000.00	240,000.00	0.00	0.00	0.00		0.00	
	AMBULANCE	2.0,000.00	2.10,000.00	2.0,000.00	0.00	0.00	0.00		0.00	
201.4540.0040	CARMEL AMBULANCE CONTRACT	220,000.00	220,000.00	220,000.00	0.00	0.00	0.00		0.00	
201.4540.0041	NO.SALEM AMB. CONTRACT	13,000.00	13,000.00	13,000.00	0.00	0.00	0.00		0.00	
201.4540.0048	OTHER EXPENDITURES	1,700.00	1,700.00	0.00	1,700.00	0.00	1,700.00		1,700.00	
201.4540.0049	SERVICE-OTHR.DEPTS/GOVTS	4,000.00	4,000.00	0.00	4,000.00	0.00	4,000.00		4,000.00	
201.4540.0083	WORKERS COMP INS PREMIUM	15,000.00	15,000.00	8,401.00	6,599.00	0.00	6,599.00		6,599.00	
201.9025.0040	LOSAP ADMIN EXPENSE	1,500.00	1,500.00	0.00	1,500.00	0.00	1,500.00		1,500.00	
201.9025.0090	LOSAP CONTRIBUTION	26,200.00	26,200.00	0.00	26,200.00	0.00	26,200.00		26,200.00	
	FIRE DISTRICTS									
301.3410.0040	FIRE PROTECTION CONTRACT	846,500.00	846,500.00	846,500.00	0.00	0.00	0.00		0.00	
301.3410.0045	DRY HYDRANT EXPENDITURES	10,000.00	10,000.00	0.00	10,000.00	0.00	10,000.00		10,000.00	
301.3410.0048	OTHER EXPENDITURES	500.00	500.00	0.00	500.00	0.00	500.00		500.00	
301.3410.0049	SERVICES-OTHR.DEPTS/GOVTS	10,500.00	10,500.00	0.00	10,500.00	0.00	10,500.00		10,500.00	
301.3410.0099 301.9025.0040		59,500.00	59,500.00	48,853.00	10,647.00	0.00	10,647.00		10,647.00	
301.9025.0040	LOSAP ADMIN. EXPENSE	7,500.00	7,500.00	0.00	7,500.00	0.00	7,500.00		7,500.00	
302.3410.0040	FIRE PROTECTION CONTRACT	290,000.00 1,500,000.00	290,000.00 1,500,000.00	850,000.00	290,000.00 650,000.00	650,000.00	290,000.00		290,000.00	
302.3410.0040	DRY HYDRANT EXPENDITURES	1,000.00	1,500,000.00 1,000.00	850,000.00 0.00	1,000.00	5,500.00	(4,500.00)	4,500.00	0.00	BR#9
302.3410.0048	OTHER EXPENDITURES	6,000.00	6,000.00	4,830.14	1,169.86	0.00	1,169.86	4,500.00	1,169.86	Dias
302.3410.0049	SERVICES-OTHR.DEPTS/GOVTS	20,550.00	20,550.00	0.00	20,550.00	0.00	20,550.00		20,550.00	
302.3410.0099	WORKERS COMP INS PREMIUM	89,500.00	89,500.00	73,279.00	16,221.00	0.00	16,221.00	(4,500.00)		BR#9
302.9025.0040	LOSAP ADMIN. EXPENSE	8,800.00	8,800.00	0.00	8,800.00	0.00	8,800.00		8,800.00	
302.9025.0090	LOSAP CONTRIBUTION	305,000.00	305,000.00	0.00	305,000.00	0.00	305,000.00		305,000.00	
303.3410.0040	FIRE PROTECTION CONTRACT	888,375.00	888,375.00	888,375.00	0.00	0.00	0.00		0.00	
303.3410.0048	OTHER EXPENDITURES	3,000.00	3,000.00	0.00	3,000.00	0.00	3,000.00		3,000.00	
303.3410.0049	SERVICES-OTHR.DEPTS/GOVTS	8,625.00	8,625.00	0.00	8,625.00	0.00	8,625.00		8,625.00	
351.3410.0040	PAYMENT TO FIRE DIST	267,826.00	267,826.00	267,826.00	0.00	0.00	0.00		0.00	
352.3410.0040	PAID TO FIRE DIST.TREAS.	142,593.00	142,593.00	142,593.00	0.00	0.00	0.00		0.00	
	LAKE DISTRICTS									
401.7140.0013	TEMPORARY LABOR	40,000.00	40,000.00	0.00	40,000.00	0.00	40,000.00		40,000.00	
401.7140.0020	EQUIPMENT	7,000.00	7,000.00	0.00	7,000.00	0.00	7,000.00		7,000.00	
401.7140.0040	CONTRACTUAL EXPENSES	16,000.00	16,000.00	231.18	15,768.82	718.82	15,050.00		15,050.00	
401.7140.0041 401.7140.0042	LAKE TREATMENTS UTILITIES EXPENSES	8,500.00 9,500.00	8,500.00 9,500.00	0.00	8,500.00 2,730.09	500.00 0.00	8,000.00		8,000.00 2,730.09	
401.7140.0042	INSURANCE	1,300.00	1,300.00	6,769.91	1,300.00	0.00	1,300.00		1,300.00	
401.7140.0043	ENGINEERING SERVICES	3,410.00	3,410.00	0.00	3,410.00	0.00	3,410.00		3,410.00	
-01.7140.0044		13,000.00	13,000.00	5,416.65	7,583.35	0.00	7,583.35		7,583.35	
401,7140 0045							,,,,,,,,,,,,,,,,,,,,,,,,,,,,,,,,,,,,,,,		,,,,,,,,,,,,,,,,,,,,,,,,,,,,,,,,,,,,,,,	
401.7140.0045 401.7140.0046	O&M CUSTODIAL CONTRACT CONTRACT SPECIAL SERVICES	500.00	500.00	0.00	500.00	0.00	500.00		500.00	

		ORIGINAL	ADJUSTED	YTD ACTUAL	UNEXPENDED	YTD	YTD AVAILABLE	BUDGET	NET BUDGET	BUDGET
ACCOUNT #	ACCOUNT DESCRIPTION	BUDGET	BUDGET	EXPENDED	BALANCE	ENCUMBERED	BALANCE	ADJUSTMENT	BALANCE	REVISION #
401.7140.0048	OTHER EXPENDITURES	2,000.00	2,000.00	679.16	1,320.84	0.00	1,320.84		1,320.84	
401.7140.0049	SERVICES-OTHR.DEPTS/GOVTS	12,000.00	12,000.00	0.00	12,000.00	0.00	12,000.00		12,000.00	
401.7140.0054	CAPITAL EXPENDITURES	20,000.00	20,000.00	0.00	20,000.00	0.00	20,000.00		20,000.00	
401.7140.0082	SOCIAL SECURITY	3,200.00	3,200.00	0.00	3,200.00	0.00	3,200.00		3,200.00	
401.7140.0083	WORKMANS COMPENSATION INS	1,900.00	1,900.00	800.00	1,100.00	0.00	1,100.00		1,100.00	
401.7140.0099	REPAIR RESERVE FUND	6,000.00	6,000.00	0.00	6,000.00	0.00	6,000.00		6,000.00	
401.9901.0099	TRANSFER DEBT FUND	28,500.00	28,500.00	28,500.00	0.00	0.00	0.00		0.00	
402.7110.0020	EQUIPMENT	5,000.00	5,000.00	0.00	5,000.00	0.00	5,000.00		5,000.00	
402.7110.0040	CONTRACTUAL EXPENSES	20,300.00	20,300.00	2,975.00	17,325.00	4,636.86	12,688.14		12,688.14	
402.7110.0041	WATER QUALITY/BIOMASS STUDY EXPEN	6,000.00	6,000.00	0.00	6,000.00	3,845.00	2,155.00		2,155.00	
402.7110.0043	INSURANCE	600.00	600.00	0.00	600.00	0.00	600.00		600.00	
402.7110.0044	ENGINEERING SERVICES	2,280.00	2,280.00	0.00	2,280.00	0.00	2,280.00		2,280.00	
402.7110.0048	OTHER EXPENITURES	2,000.00	2,000.00	1,259.68	740.32	0.00	740.32		740.32	
402.7110.0049	SERVICES-OTHR.DEPTS/GOVTS	7,500.00	7,500.00	0.00	7,500.00	0.00	7,500.00		7,500.00	
402.7110.0099	REPAIR RESERVE FUND	4,400.00	4,400.00	0.00	4,400.00	0.00	4,400.00		4,400.00	
402.9901.0099 403.7140.0020	TRANSFER TO DEBT FUND	20,000.00	20,000.00	20,000.00	0.00	0.00	0.00		0.00	
403.7140.0020		785.00	785.00	0.00 246.56	785.00	0.00	785.00		785.00	
403.7140.0040	CONTRACTUAL EXPENSES	10,000.00 8,925.00	10,000.00 8,925.00	4,200.00	9,753.44 4,725.00	3,748.43 4,725.00	6,005.01		6,005.01	
403.7140.0041	INSURANCE	350.00	350.00	4,200.00	350.00	4,723.00	350.00		350.00	
403.7140.0043	ENGINEERING SERVICES	3,420.00	3,420.00	0.00	3,420.00	0.00	3,420.00		3,420.00	
403.7140.0045	MAINTENANCE CONTRACTS	6,000.00	6,000.00	0.00	6,000.00	6,000.00	0.00		0.00	
403.7140.0048	OTHER EXPENDITURES	5,000.00	5,000.00	600.00	4,400.00	0.00	4,400.00		4,400.00	
403.7140.0049	SERVICE-OTHR.DEPTS/GOVTS	4,500.00	4,500.00	0.00	4,500.00	0.00	4,500.00		4,500.00	
403.7140.0054	CAPITAL EXPENDITURES	9,000.00	9,000.00	0.00	9,000.00	0.00	9,000.00		9,000.00	
403.7140.0099	REPAIR RESERVE FUND	6,070.00	6,070.00	0.00	6,070.00	0.00	6,070.00		6,070.00	
403.9901.0099	TEAKETTLE SPOUT PARK DIST. TRANSFER	13,500.00	13,500.00	13,500.00	0.00	0.00	0.00		0.00	
404.7140.0013	TEMPORARY LABOR	25,000.00	25,000.00	0.00	25,000.00	0.00	25,000.00		25,000.00	
404.7140.0020	EQUIPMENT	7,350.00	7,350.00	0.00	7,350.00	0.00	7,350.00		7,350.00	
404.7140.0040	CONTRACTUAL EXPENSES	8,394.00	8,394.00	0.00	8,394.00	6,650.00	1,744.00		1,744.00	
404.7140.0041	SUPPLIES & MATERIALS	2,400.00	2,400.00	116.67	2,283.33	457.48	1,825.85		1,825.85	
404.7140.0042	UTILITIES EXPENSES	560.00	560.00	267.42	292.58	0.00	292.58		292.58	
404.7140.0043	INSURANCE	450.00	450.00	0.00	450.00	0.00	450.00		450.00	
404.7140.0044	ENGINEERING SERVICES	3,200.00	3,200.00	0.00	3,200.00	0.00	3,200.00		3,200.00	
404.7140.0045	MAINTENANCE CONTRACTS	3,850.00	3,850.00	0.00	3,850.00	3,850.00	0.00		0.00	
404.7140.0046	CONTRACTUAL RENTALS	400.00	400.00	0.00	400.00	0.00	400.00		400.00	
404.7140.0047	REFUSE DISPOSAL	300.00	300.00	0.00	300.00	0.00	300.00		300.00	
404.7140.0048	OTHER EXPENDITURES	1,000.00	1,000.00	197.21	802.79	0.00	802.79		802.79	
404.7140.0049	SERVICES-OTHR.DEPTS/GOVTS	3,907.00	3,907.00	0.00	3,907.00	0.00	3,907.00		3,907.00	
404.7140.0082	SOCIAL SECURITY	1,849.00	1,849.00	0.00	1,849.00	0.00	1,849.00		1,849.00	
404.7140.0083	WORKMANS COMPENSATION INS	1,200.00	1,200.00	800.00	400.00	0.00	400.00		400.00	
404.7140.0099 471.7140.0040	REPAIR RESERVE FUND	2,000.00	2,000.00	0.00	2,000.00	0.00	2,000.00		2,000.00	
471.7140.0040	CONTRACTUAL EXPENSES HIGHWAY FUND	303,423.00	303,423.00	303,423.00	0.00	0.00	0.00		0.00	
500.5110.0011	GENERAL REPAIR LABOR	1,806,830.00	1,806,830.00	694,872.00	1,111,958.00	0.00	1,111,958.00		1,111,958.00	
500.5110.0011 500.5110.0012	GENERAL REPAIR LABOR	5,000.00	5,000.00	694,872.00 4,315.18	1,111,958.00 684.82	0.00	1,111,958.00 684.82	3,500.00	4,184.82	BR#8A
500.5110.0012	GEN REP LABOR TEMPORARY	65,000.00	65,000.00	3,580.63	61,419.37	0.00	61,419.37	5,500.00	61,419.37	DITHOM
500.5110.0013	GENERAL REPAIR LONGEVITY	45,539.00	45,539.00	19,110.00	26,429.00	0.00	26,429.00		26,429.00	
500.5110.0017	STAFF CLOTHING ALLOWANCE	12,600.00	12,600.00	12,600.00	0.00	0.00	0.00		0.00	
500.5110.0017	HIGHWAY DIFFERENTIAL COMP	8,000.00	8,000.00	1,526.24	6,473.76	0.00	6,473.76		6,473.76	
500.5110.0019	GEN REP PAID ABSENCES	2,500.00	4,730.00	2,500.00	2,230.00	0.00	2,230.00		2,230.00	
500.5110.0020	GENERAL REPAIR ROAD TOOLS	10,000.00	10,000.00	2,201.76	7,798.24	0.00	7,798.24		7,798.24	
500.5110.0040	GENERAL REP.CONTRACT EXP.	160,000.00	160,000.00	35,087.56	124,912.44	60,500.00	64,412.44		64,412.44	
500.5110.0041	GENERAL REPAIR GAS & FUEL	80,000.00	80,000.00	10,260.31	69,739.69	16,400.00	53,339.69		53,339.69	
500.5110.0046	CONTRACTUAL ROAD RENTALS	7,000.00	7,000.00	0.00	7,000.00	3,000.00	4,000.00		4,000.00	
500.5110.0080	EMPLOYEE RETIREMENT SYST.	260,500.00	260,500.00	0.00	260,500.00	0.00	260,500.00		260,500.00	
-					,		,			

		ORIGINAL	ADJUSTED	YTD ACTUAL	UNEXPENDED	YTD	YTD AVAILABLE	BUDGET	NET BUDGET	BUDGET
ACCOUNT #	ACCOUNT DESCRIPTION	BUDGET	BUDGET	EXPENDED	BALANCE	ENCUMBERED	BALANCE	ADJUSTMENT	BALANCE	REVISION #
500.5110.0081	MCT MOBILITY TAX	5,575.00	5,575.00	1,576.33	3,998.67	0.00	3,998.67		3,998.67	
500.5110.0082	SOCIAL SECURITY	160,000.00	160,000.00	52,761.44	107,238.56	0.00	107,238.56		107,238.56	
500.5110.0083	WORKERS COMPENSATION INS.	407.000.00	407.000.00	320.000.00	87.000.00	0.00	87.000.00	(3.500.00)	83,500.00	BR#8A
500.5110.0084	HEALTH INSURANCE	560,000.00	560,000.00	284,620.20	275,379.80	0.00	275,379.80	(0,0000)	275,379.80	
500.5110.0085	EMPLOYEE WELFARE FUND	22,100.00	22,100.00	11,025.00	11,075.00	0.00	11,075.00		11,075.00	
500.5110.0086	RETIREES HEALTH INSURANCE	325,000.00	325,000.00	104,827.13	220,172.87	0.00	220,172.87		220,172.87	
500.5110.0087	DISABIL INSURANCE EXPENSE	3,000.00	3,000.00	203.94	2,796.06	0.00	2,796.06		2,796.06	
500.5110.0089	HWY STAFF MEDICAL EXAMS	2,000.00	2,000.00	1,750.00	250.00	250.00	0.00		0.00	
500.5112.0012	CHIPS OVERTIME	35,000.00	35,000.00	1,317.12	33,682.88	0.00	33,682.88		33,682.88	
500.5112.0020	C.H.I.P.S-CONTRCT EXPENSE	626,000.00	626,000.00	0.00	626,000.00	300,000.00	326,000.00		326,000.00	
500.5112.0082	SOCIAL SECURITY	7,296.00	7,296.00	100.39	7,195.61	0.00	7,195.61		7,195.61	
500.5130.0011	MACHINERY REPAIR LABOR	346,408.00	346,408.00	133,224.00	213,184.00	0.00	213,184.00		213,184.00	
500.5130.0012	MACHINERY REPAIR OVERTIME	8,000.00	8,000.00	241.96	7,758.04	0.00	7,758.04		7,758.04	
500.5130.0014	MACH REP.STAFF LONGEVITY	6,778.00	6,778.00	0.00	6,778.00	0.00	6,778.00		6,778.00	
500.5130.0016	CENTRAL GARAGE SERVICES	5,000.00	5,000.00	0.00	5,000.00	0.00	5,000.00		5,000.00	
500.5130.0017	STAFF CLOTHING ALLOWANCE	2,400.00	2,400.00	2,400.00	0.00	0.00	0.00		0.00	
500.5130.0018	TOOL EXP REIMBURSEMENT	1,400.00	1,400.00	350.00	1,050.00	1,050.00	0.00		0.00	
500.5130.0020	MACHINERY REPAIR TOOLS	12,000.00	12,000.00	9,097.74	2,902.26	0.00	2,902.26		2,902.26	
500.5130.0021	HWY MACHINERY & EQUIPMENT	2,000.00	2,000.00	0.00	2,000.00	0.00	2,000.00		2,000.00	
500.5130.0040	MACHINERY REPAIR EXPENSES	550,000.00	550,000.00	240,815.48	309,184.52	69,440.17	239,744.35		239,744.35	
500.5130.0041	MACHINERY REPAIR CAPTL EX	150,000.00	767,429.32	208,695.23	558,734.09	507,429.32	51,304.77		51,304.77	
500.5130.0046	EQUIPMENT LEASES/RENTALS	36,000.00	36,000.00	13,127.64	22,872.36	19,789.00	3,083.36		3,083.36	
500.5130.0080	EMPLOYEE RETIREMENT	56,500.00	56,500.00	0.00	56,500.00	0.00	56,500.00		56,500.00	
500.5130.0081	MCT MOBILITY TAX	1,272.00	1,272.00	334.17	937.83	0.00	937.83		937.83	
500.5130.0082	SOCIAL SECURITY	30,000.00	30,000.00	10,009.28	19,990.72	0.00	19,990.72		19,990.72	
500.5130.0083	WORKERS COMPENSATION INS.	35,000.00	35,000.00	22,000.00	13,000.00	0.00	13,000.00		13,000.00	
500.5130.0084	HEALTH INSURANCE	127,200.00	127,200.00	61,551.38	65,648.62	0.00	65,648.62		65,648.62	
500.5130.0085	EMPLOYEE WELFARE FUND	4,200.00	4,200.00	2,100.00	2,100.00	0.00	2,100.00		2,100.00	
500.5140.0011 500.5140.0012	WEEDS & BRUSH LABOR WEEDS & BRUSH OVERTIME	261,118.00	261,118.00	100,424.00	160,694.00	0.00	160,694.00		160,694.00	
500.5140.0012	WEEDS & BRUSH LONGEVITY	30,000.00	30,000.00	4,144.26	25,855.74	0.00	25,855.74		25,855.74 1,762.00	
500.5140.0014	STAFF CLOTHING ALLOWANCES	3,931.00	3,931.00	2,169.00	1,762.00	0.00	1,762.00		,	
500.5140.0017	WEEDS & BRUSH OTHER COMP	1,800.00 5,000.00	1,800.00 5,000.00	1,800.00 0.00	0.00 5,000.00	0.00	0.00 5,000.00		0.00 5,000.00	
500.5140.0019	WEEDS AND BRUSH TOOLS	3,500.00	3,500.00	32.38	3,467.62	0.00	3,467.62		3,467.62	
500.5140.0020	WEEDS & BRUSH EXPENSE	5,000.00	5,000.00	0.00	5,000.00	0.00	5,000.00		5,000.00	
500.5140.0040	WEEDS & BRUSH-GAS & FUEL	27,000.00	27,000.00	9,771.99	17,228.01	3,600.00	13,628.01		13,628.01	
500.5140.0049	OTHER EXPENDITURES	3,000.00	3,000.00	15.24	2,984.76	500.00	2,484.76		2,484.76	
500.5140.0080	EMPLOYEE RETIREMENT	38,000.00	38,000.00	0.00	38,000.00	0.00	38,000.00		38,000.00	
500.5140.0081	MCT MOBILITY TAX	771.00	771.00	131.03	639.97	0.00	639.97		639.97	
500.5140.0082	SOCIAL SECURITY	25,500.00	25,500.00	7,811.10	17,688.90	0.00	17,688.90		17,688.90	
500.5140.0083	WORKERS COMPENSATION INS.	25,000.00	25,000.00	14,000.00	11,000.00	0.00	11,000.00		11,000.00	
500.5140.0084	HEALTH INSURANCE	95,400.00	95,400.00	49,747.32	45,652.68	0.00	45,652.68		45,652.68	
500.5140.0085	EMPLOYEE WELFARE FUND	3,150.00	3,150.00	1,575.00	1,575.00	0.00	1,575.00		1,575.00	
500.5142.0011	SNOW REMOVAL LABOR	341,158.00	341,158.00	131,200.00	209,958.00	0.00	209,958.00		209,958.00	
500.5142.0012	SNOW REMOVAL OVERTIME	350,000.00	350,000.00	290,562.11	59,437.89	0.00	59,437.89		59,437.89	
500.5142.0014	SNOW REMOVAL LONGEVITY	7,049.00	7,049.00	2,440.00	4,609.00	0.00	4,609.00		4,609.00	
500.5142.0017	STAFF CLOTHING ALLOWANCE	2,400.00	2,400.00	2,400.00	0.00	0.00	0.00		0.00	
500.5142.0040	SNOW REMOVAL RENTALS	4,200.00	4,200.00	1,632.00	2,568.00	1,768.00	800.00		800.00	
500.5142.0041	SNOW REMOVAL-GAS & FUEL	65,000.00	65,000.00	42,667.66	22,332.34	0.00	22,332.34		22,332.34	
500.5142.0046	CONTRACTUAL SWEEPING	40,000.00	40,000.00	0.00	40,000.00	0.00	40,000.00		40,000.00	
500.5142.0049	SNOW CONTROL MATERIALS	700,000.00	700,000.00	445,038.63	254,961.37	0.00	254,961.37		254,961.37	
500.5142.0080	EMPLOYEE RETIREMNT	108,000.00	108,000.00	0.00	108,000.00	0.00	108,000.00		108,000.00	
500.5142.0081	MCT MOBILITY TAX	1,805.00	1,805.00	948.92	856.08	0.00	856.08		856.08	
500.5142.0082	SOCIAL SECURITY	57,000.00	57,000.00	32,181.17	24,818.83	0.00	24,818.83		24,818.83	
500.5142.0083	WORKERS COMPENSATION INS.	32,000.00	32,000.00	20,000.00	12,000.00	0.00	12,000.00		12,000.00	
500.5142.0084	HEALTH INSURANCE	127,200.00	127,200.00	66,329.76	60,870.24	0.00	60,870.24		60,870.24	

		ORIGINAL	ADJUSTED	YTD ACTUAL	UNEXPENDED	YTD	YTD AVAILABLE	BUDGET	NET BUDGET	BUDGET
ACCOUNT #	ACCOUNT DESCRIPTION	BUDGET	BUDGET	EXPENDED	BALANCE	ENCUMBERED	BALANCE	ADJUSTMENT	BALANCE	REVISION #
	EMPLOYEE WELFARE FUND	4,200.00	4,200.00	2,100.00	2,100.00	0.00	2,100.00	ADJOSTWENT	2,100.00	
500.5148.0011	SERVICES OTHER GOVT LABOR	1,000.00	1,000.00	0.00	1,000.00	0.00	1,000.00		1,000.00	
	SERVICE FOR OTHER GOVTS	2,000.00	2,000.00	4,347.14	(2,347.14)	0.00	(2,347.14)	3,347.00	999.86	BR#8
500.9901.0099	TRANSFER TO DEBT SERV FD	1,300,000.00	1,300,000.00	1,300,000.00	0.00	0.00	0.00	0,000	0.00	21110
	GARBAGE DISTRICTS	,,	,,	,,						
571.8160.0045	GARBAGE CONTRACT	4,314,000.00	4,314,000.00	1,434,849.32	2,879,150.68	2,869,698.68	9,452.00		9,452.00	
	SPECIAL DIST ADMIN EXPENSES	15,000.00	15,000.00	0.00	15,000.00	0.00	15,000.00		15,000.00	
572.8160.0045	GARBAGE CONTRACT	493,000.00	493,000.00	123,246.00	369,754.00	369,738.00	16.00		16.00	
	SPECIAL DIST ADMIN EXPENSES	5,000.00	5,000.00	0.00	5,000.00	0.00	5,000.00		5,000.00	
572.9901.0099	TRANSFER TO OTHER FUNDS	20,000.00	20,000.00	20,000.00	0.00	0.00	0.00		0.00	
	WATER DISTRICTS	.,	.,	.,						
601.8310.0020	EQUIPMENT METERS	3,500.00	3,500.00	205.34	3,294.66	2,943.79	350.87	2,000.00	2,350.87	BR#10
601.8310.0021	ASSET MANAGEMENT SPECIAL EXP	350.00	850.00	0.00	850.00	500.00	350.00	2,000.00	350.00	
601.8310.0040	CONTRACTUAL REPAIRS	15,000.00	15,000.00	4,616.16	10,383.84	1,113.18	9,270.66	10,000.00	19,270.66	
601.8310.0041	CHEMICAL EXPENSE	3,777.00	3,777.00	116.74	3,660.26	77.41	3,582.85		3.582.85	
601.8310.0043	INSURANCE EXPENDITURES	700.00	700.00	0.00	700.00	0.00	700.00		700.00	
601.8310.0044	ENGINEERING SERVICES	3,420.00	3,420.00	0.00	3,420.00	0.00	3,420.00		3,420.00	
601.8310.0047	EMERGENCY REPAIRS	24,300.00	34,300.00	25,296.07	9,003.93	17,487.52	(8,483.59)	17,750.00	9,266.41	BR#10
601.8310.0048	OTHR.OPERATING EXPENSES	5,006.00	5,006.00	31.71	4,974.29	0.00	4,974.29		4,974,29	
601.8310.0049	SERVICES-OTHR.DEPTS/GOVTS	12.000.00	12,000.00	0.00	12,000.00	0.00	12.000.00		12,000.00	
601.8310.0099	REPAIR RESERVE FUND	14,750.00	4,750.00	0.00	4,750.00	0.00	4,750.00	(4,750.00)	,	BR#10
601.9901.0099	TRANSFER TO OTHER FUNDS	17,500.00	17,500.00	17,500.00	0.00	0.00	0.00	(1): 55:55	0.00	
601.9902.0099	TRANSFER TO 868 DEBT FUND	2,300.00	2,300.00	2,300.00	0.00	0.00	0.00		0.00	
601.9903.0099	TRANSFER TO 861 DEBT FUND	30,000.00	30,000.00	30,000.00	0.00	0.00	0.00		0.00	
602.8310.0020	EQUIPMENT-METERS	40,000.00	40,000.00	3,125.00	36,875.00	3,032.00	33,843.00		33,843.00	
602.8310.0021	ASSET MANAGEMENT SPECIAL EXP	3,700.00	4,200.00	0.00	4,200.00	500.00	3,700.00		3,700.00	
602.8310.0040	CONTRACTUAL REPAIRS	70,000.00	70,000.00	19,073.54	50,926.46	16,419.15	34,507.31		34,507.31	
602.8310.0041	CHEMICAL EXPENSES	67,500.00	67,500.00	41,271.12	26,228.88	744.00	25,484.88		25,484.88	
602.8310.0042	UTILITIES EXPENSES	100,000.00	100,000.00	44,173.97	55,826.03	0.00	55,826.03		55,826.03	
602.8310.0043	INSURANCE EXPENDITURES	12,000.00	12,000.00	0.00	12,000.00	0.00	12,000.00		12,000.00	
602.8310.0044	ENGINEERING SERVICES	39,900.00	39,900.00	0.00	39,900.00	0.00	39,900.00		39,900.00	
602.8310.0045	OPER.& MAINT.CONTRACT	268,438.00	268,438.00	111,848.80	156,589.20	0.00	156,589.20		156,589.20	
	PURCHASE OF WATER	845,000.00	845,000.00	186,092.52	658,907.48	658,907.48	0.00		0.00	
602.8310.0047	EMERGENCY REPAIRS	180,000.00	180,000.00	76,659.75	103,340.25	21,987.45	81,352.80		81,352.80	
	OTHER OPERATING EXPENSES	45,530.00	45,530.00	28,028.20	17,501.80	0.00	17,501.80		17,501.80	
602.8310.0049	SERVICES-OTHR.DEPTS/GOVTS	190,000.00	190,000.00	0.00	190,000.00	0.00	190,000.00		190,000.00	
602.8310.0090	CONTINGENCY	60,000.00	60,000.00	0.00	60,000.00	0.00	60,000.00		60,000.00	
602.8310.0099	REPAIR RESERVE FUND	34,000.00	34,000.00	0.00	34,000.00	0.00	34,000.00		34,000.00	
602.9901.0099	TRANS TO DEBT SERVICE FD	650,000.00	650,000.00	650,000.00	0.00	0.00	0.00		0.00	
603.8310.0020	EQUIPMENT	5,000.00	5,000.00	0.00	5,000.00	11,079.00	(6,079.00)	10,890.00	4,811.00	BR#11
603.8310.0021	ASSET MANAGEMENT SPECIAL EXP	1,000.00	1,500.00	0.00	1,500.00	500.00	1,000.00		1,000.00	
603.8310.0040	CONTRACTUAL REPAIRS	13,500.00	13,500.03	2,971.12	10,528.91	507.03	10,021.88		10,021.88	
603.8310.0041	CHEMICAL EXPENSES	2,800.00	2,800.00	0.00	2,800.00	0.00	2,800.00		2,800.00	
603.8310.0042	UTILITIES EXPENSES	16,500.00	16,500.00	9,097.53	7,402.47	0.00	7,402.47		7,402.47	
603.8310.0043	INSURANCE EXPENDITURES	2,200.00	2,200.00	0.00	2,200.00	0.00	2,200.00		2,200.00	
603.8310.0044	ENGINEERING SERVICES	13,680.00	13,680.00	0.00	13,680.00	0.00	13,680.00		13,680.00	
	OPER.& MAINT.CONTRACT	37,909.00	37,909.00	15,794.75	22,114.25	0.00	22,114.25		22,114.25	
603.8310.0046	PURCHASE OF WATER	5,000.00	5,000.00	0.00	5,000.00	0.00	5,000.00		5,000.00	
603.8310.0047	EMERGENCY REPAIRS	45,000.00	45,000.00	16,045.45	28,954.55	16,793.95	12,160.60		12,160.60	
603.8310.0048	OTHR.OPERATING EXPENSES	8,626.00	8,626.00	4,044.15	4,581.85	0.00	4,581.85		4,581.85	
	SERVICES-OTHR.DEPTS/GOVTS	19,500.00	19,500.00	0.00	19,500.00	0.00	19,500.00		19,500.00	
603.8310.0099	REPAIR RESERVE FUND	10,890.00	10,890.00	0.00	10,890.00	0.00	10,890.00	(10,890.00)		BR#11
	TRANS TO DEBT SERVICE FD.	124,500.00	124,500.00	124,500.00	0.00	0.00	0.00	(0.00	
604.8310.0020	EQUIPMENT	3,000.00	3,000.00	0.00	3,000.00	0.00	3,000.00		3,000.00	
604.8310.0021	ASSET MANAGEMENT SPECIAL EXP	650.00	900.00	0.00	900.00	250.00	650.00		650.00	
004.0510.0021										

		ORIGINAL	ADJUSTED	YTD ACTUAL	UNEXPENDED	YTD	YTD AVAILABLE	BUDGET	NET BUDGET	BUDGET
ACCOUNT #	ACCOUNT DESCRIPTION	BUDGET	BUDGET	EXPENDED	BALANCE	ENCUMBERED	BALANCE	ADJUSTMENT	BALANCE	REVISION #
604.8310.0041	CHEMICAL EXPENSES	1,500.00	1,500.00	0.00	1,500.00	0.00	1,500.00		1,500.00	
604.8310.0042	UTILITIES EXPENSES	9,000.00	9,000.00	3,858.06	5,141.94	0.00	5,141.94		5,141.94	
604.8310.0043	INSURANCE EXPENDITURES	2,200.00	2,200.00	0.00	2,200.00	0.00	2,200.00		2,200.00	
604.8310.0044	ENGINEERING SERVICES	2,850.00	2,850.00	0.00	2,850.00	0.00	2,850.00		2,850.00	
604.8310.0045	OPERATION & MAINT CONTRCT	20,260.00	20,260.00	8,441.60	11,818.40	0.00	11,818.40		11,818.40	
604.8310.0046	PURCHASE OF WATER	500.00	500.00	0.00	500.00	0.00	500.00		500.00	
604.8310.0047	EMERGENCY REPAIRS	60,000.00	60,000.00	21,148.62	38,851.38	7,336.26	31,515.12		31,515.12	
604.8310.0048	OTHER OPERATING EXPENSES	3,814.00	3,814.00	944.83	2,869.17	0.00	2,869.17		2,869.17	
	SERVICES-OTHR.DEPTS/GOVTS	15,000.00	15,000.00	0.00	15,000.00	0.00	15,000.00		15,000.00	
604.8310.0086	RETIREES HEALTH INSURNACE	7,000.00	7,000.00	0.00	7,000.00	0.00	7,000.00		7,000.00	
604.8310.0099	REPAIR RESERVE FUND	4,450.00	4,450.00	0.00	4,450.00	0.00	4,450.00		4,450.00	
604.9901.0099 605.8310.0020	TRANSFER TO DEBT SERVICE EQUIPMENT	45,000.00 5,000.00	45,000.00 5,000.00	45,000.00	0.00 5,000.00	0.00	0.00 5,000.00		0.00 5,000.00	
605.8310.0020	ASSET MANAGEMENT SPECIAL EXP	500.00	750.00	0.00	750.00	250.00	500.00		500.00	
	CONTRACTUAL REPAIRS	4,000.00	4,000.00	29.50	3,970.50	0.00	3,970.50		3,970.50	
605.8310.0040	CHEMICAL EXPENSES	250.00	250.00	0.00	250.00	0.00	250.00		250.00	
605.8310.0041	UTILITIES EXPENSES	6,200.00	6,200.00	1,562.49	4,637.51	0.00	4,637.51		4,637.51	
605.8310.0043	INSURANCE EXPENDITURES	800.00	800.00	0.00	800.00	0.00	800.00		800.00	
605.8310.0044	ENGINEERING SERVICES	1,710.00	1,710.00	0.00	1,710.00	0.00	1,710.00		1,710.00	
605.8310.0045	OPER.& MAINT.CONTRACT	12,101.00	12,101.00	5,041.70	7,059.30	0.00	7,059.30		7,059.30	
605.8310.0047	EMERGENCY REPAIRS	7,250.00	7,250.00	0.00	7,250.00	0.00	7,250.00		7,250.00	
605.8310.0048	OTHR.OPERATING EXPENSES	2,673.00	2,673.00	826.37	1,846.63	0.00	1,846.63		1,846.63	
605.8310.0049	SERVICES-OTHR.DEPTS/GOVTS	5,800.00	5,800.00	0.00	5,800.00	0.00	5,800.00		5,800.00	
605.8310.0099	REPAIR RESERVE FUND	2,500.00	2,500.00	0.00	2,500.00	0.00	2,500.00		2,500.00	
605.9901.0099	TRANSFER TO DEBT FUND	5,190.00	5,190.00	5,190.00	0.00	0.00	0.00		0.00	
606.8310.0020	EQUIPMENT	20,000.00	20,000.00	0.00	20,000.00	0.00	20,000.00		20,000.00	
606.8310.0021	ASSET MANAGEMENT SPECIAL EXP	600.00	1,100.00	0.00	1,100.00	500.00	600.00		600.00	
606.8310.0040	CONTRACTUAL REPAIRS	6,000.00	6,000.00	2,421.95	3,578.05	0.00	3,578.05		3,578.05	
606.8310.0041	CHEMICAL EXPENSES	700.00	700.00	0.00	700.00	0.00	700.00		700.00	
606.8310.0042 606.8310.0043	UTILITIES EXPENSES INSURANCE EXPENDITURES	12,000.00 1,500.00	12,000.00 1,500.00	4,562.87	7,437.13	0.00	7,437.13		7,437.13	
606.8310.0043	ENGINEERING SERVICES	3,500.00	3,500.00	0.00	3,500.00	0.00	3,500.00		3,500.00	
606.8310.0044	OPER.& MAINT.CONTRACT	19,227.00	19,227.00	8,011.00	11,216.00	0.00	11,216.00		11,216.00	
606.8310.0047	EMERGENCY REPAIRS	15,000.00	15,000.00	15,946.31	(946.31)	770.00	(1,716.31)	5,000.00		BR#12
606.8310.0048	OTHR.OPERATING EXPENSES	3,993.00	3,993.00	1,514.17	2,478.83	0.00	2,478.83	5,000.00	2,478.83	DIGIT
606.8310.0049	SERVICES-OTHR.DEPTS/GOVTS	11,000.00	11,000.00	0.00	11,000.00	0.00	11,000.00		11,000.00	
606.8310.0099	REPAIR RESERVE FUND	5,000.00	5,000.00	0.00	5,000.00	0.00	5,000.00	(5,000.00)	,	BR#12
606.9901.0099	TRANSFER TO DEBT FUND	19,500.00	19,500.00	19,500.00	0.00	0.00	0.00		0.00	
607.8310.0020	EQUIPMENT	2,000.00	7,575.00	5,183.60	2,391.40	0.00	2,391.40		2,391.40	
607.8310.0021	ASSET MANAGEMENT SPECIAL EXP	600.00	850.00	0.00	850.00	250.00	600.00		600.00	
607.8310.0040	CONTRACTUAL REPAIRS	9,400.00	9,400.00	267.25	9,132.75	0.00	9,132.75		9,132.75	
607.8310.0041	CHEMICAL EXPENSES	300.00	300.00	0.00	300.00	0.00	300.00		300.00	
607.8310.0042	UTILITIES EXPENSES	10,900.00	10,900.00	3,548.55	7,351.45	0.00	7,351.45		7,351.45	
607.8310.0043	INSURANCE EXPENDITURES	1,200.00	1,200.00	0.00	1,200.00	0.00	1,200.00		1,200.00	
607.8310.0044	ENGINEERING SERVICES	2,580.00	2,580.00	0.00	2,580.00	0.00	2,580.00		2,580.00	
607.8310.0045	OPER.& MAINT.CONTRACT	16,120.00	16,120.00	6,716.35	9,403.65	0.00	9,403.65		9,403.65	
607.8310.0046	PURCHASE OF WATER	500.00	500.00	0.00	500.00	0.00	500.00	F 000 00	500.00	00#13
607.8310.0047 607.8310.0048	EMERGENCY REPAIRS OTHER OPERATING EXPENSES	15,000.00	15,000.00	9,472.30 986.95	5,527.70	740.00	4,787.70	5,000.00		BR#13
607.8310.0048	SERVICES-OTHR.DEPTS/GOVTS	3,150.00 7,366.00	3,150.00 7,366.00	986.95	2,163.05 7,366.00	0.00	2,163.05 7,366.00		2,163.05 7,366.00	
607.8310.0049	REPAIR RESERVE FUND	7,366.00 7,000.00	7,366.00 5,000.00	0.00	7,366.00 5,000.00	0.00	7,366.00 5,000.00	(5,000.00)		BR#13
607.9901.0099	TRANSFER TO DEBT FUND	3,200.00	3,200.00	3,200.00	0.00	0.00	0.00	(3,000.00)	0.00	DIATIS
608.8310.0020	EQUIPMENT	15,000.00	22,000.00	1,305.72	20,694.28	18,718.68	1,975.60		1,975.60	
608.8310.0021	ASSET MANAGEMENT SPECIAL EXP	1,100.00	1,450.00	0.00	1,450.00	350.00	1,100.00		1,100.00	
		,	38,051.57	5,612.56	32,439.01	8,429.91	24,009.10		24,009.10	
608.8310.0040	CONTRACTUAL REPAIRS	36,700.00	38.051.57	5.012.50	52.459,01				24.009.10	

		ORIGINAL	ADJUSTED	YTD ACTUAL	UNEXPENDED	YTD	YTD AVAILABLE	BUDGET	NET BUDGET	BUDGET
ACCOUNT #	ACCOUNT DESCRIPTION	BUDGET	BUDGET	EXPENDED	BALANCE	ENCUMBERED	BALANCE	ADJUSTMENT	BALANCE	REVISION #
608.8310.0042	UTILITIES EXPENSES	30,000.00	30,000.00	13,369.76	16,630.24	0.00	16,630.24	ABJOSTNIEN	16,630.24	
608.8310.0043	INSURANCE EXPENDITURES	5,500.00	5,500.00	0.00	5,500.00	0.00	5,500.00		5,500.00	
608.8310.0044	ENGINEERING SERVICES	20,600.00	20,600.00	0.00	20,600.00	0.00	20,600.00		20,600.00	
608.8310.0045	OPER.&MAINT.CONTRACT	193,760.00	193,760.00	80,733.05	113,026.95	0.00	113,026.95		113,026.95	
608.8310.0047	EMERGENCY REPAIRS	55,000.00	55,000.00	40,150.65	14,849.35	14,834.69	14.66	10,500.00	10,514.66	BR#14
608.8310.0048	OTHER OPERATING EXPENSES	8,340.00	8,340.00	2,117.85	6,222.15	0.00	6,222.15		6,222.15	
608.8310.0049	SERVICES-OTHR.DEPTS/GOVTS	50,300.00	50,300.00	0.00	50,300.00	0.00	50,300.00		50,300.00	
608.8310.0090	CONTINGENCY	10,500.00	10,500.00	0.00	10,500.00	0.00	10,500.00	(10,500.00)	0.00	BR#14
608.8310.0099	REPAIR RESERVE FUND	7,900.00	900.00	0.00	900.00	0.00	900.00		900.00	
608.9901.0099	TRANSFER TO DEBT FUND	245,000.00	245,000.00	245,000.00	0.00	0.00	0.00		0.00	
609.8310.0020	EQUIPMENT	8,500.00	8,500.00	0.00	8,500.00	0.00	8,500.00		8,500.00	
609.8310.0021	ASSET MANAGEMENT SPECIAL EXP	400.00	650.00	0.00	650.00	250.00	400.00		400.00	
609.8310.0040	CONTRACTUAL REPAIRS CHEMICAL EXPENSES	9,000.00	9,000.00 700.00	273.50	8,726.50 700.00	0.00	8,726.50		8,726.50	
609.8310.0041 609.8310.0042	UTILITIES EXPENSES	700.00 9,500.00	9,500.00	0.00 3,494.69	6,005.31	0.00	700.00 6,005.31		700.00 6,005.31	
609.8310.0042	INSURANCE EXPENDITURES	2,000.00	2,000.00	0.00	2,000.00	0.00	2,000.00		2,000.00	
609.8310.0043	ENGINEERING SERVICES	3,200.00	3,200.00	0.00	3,200.00	0.00	3,200.00		3,200.00	
609.8310.0045	OPER.& MAINT.CONTRACT	12,400.00	12,400.00	5,166.45	7,233.55	0.00	7,233.55		7,233.55	
609.8310.0047	EMERGENCY REPAIRS	28,000.00	28,000.00	5,660.00	22,340.00	0.00	22,340.00		22,340.00	
609.8310.0048	OTHER OPERATING EXPENSES	5,890.00	5,890.00	2,939.83	2,950.17	0.00	2,950.17		2,950.17	
609.8310.0049	SERVICES-OTHR.DEPTS/GOVTS	11,000.00	11,000.00	0.00	11,000.00	0.00	11,000.00		11,000.00	
609.8310.0090	CONTINGENCY	5,000.00	5,000.00	0.00	5,000.00	0.00	5,000.00		5,000.00	
609.8310.0099	REPAIR RESERVE FUND	5,000.00	5,000.00	0.00	5,000.00	0.00	5,000.00		5,000.00	
609.9901.0099	TRANSFER TO DEBT FUND	140,000.00	140,000.00	140,000.00	0.00	0.00	0.00		0.00	
610.8310.0020	EQUIPMENT	34,000.00	34,000.00	1,684.90	32,315.10	6,239.56	26,075.54	(6,000.00)	20,075.54	BR#15
610.8310.0021	ASSET MANAGEMENT SPECIAL EXP	450.00	700.00	0.00	700.00	250.00	450.00		450.00	
610.8310.0040	CONTRACTUAL REPAIRS	8,500.00	8,500.00	6,051.47	2,448.53	2,359.44	89.09	6,000.00	6,089.09	BR#15
610.8310.0041	CHEMICAL EXPENSE	3,500.00	3,500.00	247.43	3,252.57	164.06	3,088.51		3,088.51	
610.8310.0042 610.8310.0043		4,200.00	4,200.00 2,000.00	1,273.67	2,926.33 2,000.00	0.00	2,926.33		2,926.33	
610.8310.0043	INSURANCE EXPENDITURES ENGINEERING SERVICES	2,000.00 2,820.00	2,000.00	0.00	2,000.00	0.00	2,000.00		2,000.00 2,820.00	
610.8310.0044	EMERGENCY REPAIRS	30,000.00	38,000.00	37,729.53	2,820.00	2,396.22	(2,125.75)	8,600.00	6,474.25	BR#15
610.8310.0048	OTHER OPERATING EXPENSES			37,723.33	2/0.4/	2,330.22	(2,125.75)	8,000.00		DN#15
610.8310.0049		2 530 00	2 530 00	366.95	2 163 05	0.00	2 163 05			
010.0310.0045		2,530.00	2,530.00	366.95	2,163.05	0.00	2,163.05		2,163.05	
610.8310.0090	SERVICES-OTHR.DEPTS/GOVTS	13,400.00	13,400.00	0.00	13,400.00	0.00	13,400.00	(8,600,00)	13,400.00	BR#15
	SERVICES-OTHR.DEPTS/GOVTS CONTINGENCY	13,400.00 8,600.00	13,400.00 8,600.00	0.00 0.00	13,400.00 8,600.00	0.00 0.00	13,400.00 8,600.00	(8,600.00)	13,400.00 0.00	BR#15
	SERVICES-OTHR.DEPTS/GOVTS	13,400.00	13,400.00	0.00	13,400.00	0.00	13,400.00	(8,600.00)	13,400.00	BR#15
610.8310.0099 610.9901.0099	SERVICES-OTHR.DEPTS/GOVTS CONTINGENCY REPAIR RESERVE FUND	13,400.00 8,600.00 8,000.00	13,400.00 8,600.00 0.00	0.00 0.00 0.00	13,400.00 8,600.00 0.00	0.00 0.00 0.00	13,400.00 8,600.00 0.00	(8,600.00)	13,400.00 0.00 0.00	BR#15
610.8310.0099 610.9901.0099 610.9902.0099	SERVICES-OTHR.DEPTS/GOVTS CONTINGENCY REPAIR RESERVE FUND TRANSFER TO DEBT FUND	13,400.00 8,600.00 8,000.00 38,000.00	13,400.00 8,600.00 0.00 38,000.00	0.00 0.00 0.00 38,000.00	13,400.00 8,600.00 0.00 0.00	0.00 0.00 0.00 0.00	13,400.00 8,600.00 0.00 0.00	(8,600.00)	13,400.00 0.00 0.00 0.00	BR#15
610.8310.0099 610.9901.0099 610.9902.0099 610.9903.0099	SERVICES-OTHR.DEPTS/GOVTS CONTINGENCY REPAIR RESERVE FUND TRANSFER TO DEBT FUND TRANSFER TO OTHER FUND	13,400.00 8,600.00 8,000.00 38,000.00 37,000.00	13,400.00 8,600.00 0.00 38,000.00 37,000.00	0.00 0.00 0.00 38,000.00 37,000.00	13,400.00 8,600.00 0.00 0.00 0.00	0.00 0.00 0.00 0.00 0.00	13,400.00 8,600.00 0.00 0.00 0.00	(8,600.00)	13,400.00 0.00 0.00 0.00 0.00	BR#15
610.8310.0099 610.9901.0099 610.9902.0099 610.9903.0099 612.8310.0020 612.8310.0021	SERVICES-OTHR.DEPTS/GOVTS CONTINGENCY REPAIR RESERVE FUND TRANSFER TO DEBT FUND TRANSFER TO OTHER FUND TRANSFER TO CWD 8 DEBT	13,400.00 8,600.00 8,000.00 38,000.00 37,000.00 2,700.00	13,400.00 8,600.00 0.00 38,000.00 37,000.00 2,700.00	0.00 0.00 38,000.00 37,000.00 2,700.00 0.00 0.00	13,400.00 8,600.00 0.00 0.00 0.00 0.00	0.00 0.00 0.00 0.00 0.00 0.00	13,400.00 8,600.00 0.00 0.00 0.00 0.00	(8,600.00)	13,400.00 0.00 0.00 0.00 0.00 0.00	BR#15
610.8310.0099 610.9901.0099 610.9902.0099 610.9903.0099 612.8310.0020 612.8310.0021 612.8310.0040	SERVICES-OTHR.DEPTS/GOVTS CONTINGENCY REPAIR RESERVE FUND TRANSFER TO DEBT FUND TRANSFER TO OTHER FUND TRANSFER TO CWD 8 DEBT EQUIPMENT ASSET MANAGEMENT SPECIAL EXP CONTRACTUAL REPAIRS	13,400.00 8,600.00 8,000.00 38,000.00 37,000.00 2,700.00 4,000.00 500.00 64,500.00	13,400.00 8,600.00 0.00 38,000.00 37,000.00 2,700.00 4,000.00 750.00 64,500.00	0.00 0.00 38,000.00 37,000.00 2,700.00 0.00 0.00 2,253.08	13,400.00 8,600.00 0.00 0.00 0.00 4,000.00 750.00 62,246.92	0.00 0.00 0.00 0.00 0.00 0.00 250.00 0.00	13,400.00 8,600.00 0.00 0.00 0.00 4,000.00 500.00 62,246.92	(8,600.00)	13,400.00 0.00 0.00 0.00 0.00 4,000.00 500.00 62,246.92	BR#15
610.8310.0099 610.9901.0099 610.9902.0099 610.9903.0099 612.8310.0020 612.8310.0021 612.8310.0040 612.8310.0041	SERVICES-OTHR.DEPTS/GOVTS CONTINGENCY REPAIR RESERVE FUND TRANSFER TO DEBT FUND TRANSFER TO OTHER FUND TRANSFER TO CWD 8 DEBT EQUIPMENT ASSET MANAGEMENT SPECIAL EXP CONTRACTUAL REPAIRS CHEMICAL EXPENSES	13,400.00 8,600.00 8,000.00 38,000.00 2,700.00 4,000.00 500.00 64,500.00 3,000.00	13,400.00 8,600.00 38,000.00 37,000.00 2,700.00 4,000.00 750.00 64,500.00 3,000.00	0.00 0.00 38,000.00 37,000.00 2,700.00 0.00 0.00 2,253.08 0.00	13,400.00 8,600.00 0.00 0.00 0.00 4,000.00 750.00 62,246.92 3,000.00	0.00 0.00 0.00 0.00 0.00 0.00 250.00 0.00	13,400.00 8,600.00 0.00 0.00 0.00 4,000.00 500.00 62,246.92 3,000.00	(8,600.00)	13,400.00 0.00 0.00 0.00 0.00 4,000.00 500.00 62,246.92 3,000.00	BR#15
610.8310.0099 610.9901.0099 610.9902.0099 610.9903.0099 612.8310.0020 612.8310.0040 612.8310.0041 612.8310.0042	SERVICES-OTHR.DEPTS/GOVTS CONTINGENCY REPAIR RESERVE FUND TRANSFER TO DEBT FUND TRANSFER TO OTHER FUND TRANSFER TO CWD 8 DEBT EQUIPMENT ASSET MANAGEMENT SPECIAL EXP CONTRACTUAL REPAIRS CHEMICAL EXPENSES UTILITIES EXPENSES	13,400.00 8,600.00 8,000.00 38,000.00 2,700.00 4,000.00 500.00 64,500.00 3,000.00 18,500.00	13,400.00 8,600.00 38,000.00 37,000.00 2,700.00 4,000.00 750.00 64,500.00 3,000.00 18,500.00	0.00 0.00 38,000.00 37,000.00 2,700.00 0.00 2,253.08 0.00 5,204.46	13,400.00 8,600.00 0.00 0.00 0.00 4,000.00 750.00 62,246.92 3,000.00 13,295.54	0.00 0.00 0.00 0.00 0.00 0.00 250.00 0.00	13,400.00 8,600.00 0.00 0.00 0.00 4,000.00 62,246.92 3,000.00 13,295.54	(8,600.00)	13,400.00 0.00 0.00 0.00 0.00 4,000.00 500.00 62,246.92 3,000.00 13,295.54	BR#15
610.8310.0099 610.9901.0099 610.9902.0099 610.9903.0099 612.8310.0020 612.8310.0040 612.8310.0041 612.8310.0042 612.8310.0043	SERVICES-OTHR.DEPTS/GOVTS CONTINGENCY REPAIR RESERVE FUND TRANSFER TO DEBT FUND TRANSFER TO OTHER FUND TRANSFER TO CWD 8 DEBT EQUIPMENT ASSET MANAGEMENT SPECIAL EXP CONTRACTUAL REPAIRS CHEMICAL EXPENSES UTILITIES EXPENSES INSURANCE EXPENDITURES	13,400.00 8,600.00 8,000.00 37,000.00 2,700.00 4,000.00 500.00 64,500.00 3,000.00 18,500.00 1,200.00	13,400.00 8,600.00 38,000.00 37,000.00 2,700.00 4,000.00 750.00 64,500.00 3,000.00 18,500.00 1,200.00	0.00 0.00 38,000.00 37,000.00 2,700.00 0.00 2,253.08 0.00 5,204.46 0.00	13,400.00 8,600.00 0.00 0.00 0.00 4,000.00 750.00 62,246.92 3,000.00 13,295.54 1,200.00	0.00 0.00 0.00 0.00 0.00 0.00 250.00 0.00	13,400.00 8,600.00 0.00 0.00 0.00 4,000.00 500.00 62,246.92 3,000.00 13,295.54 1,200.00	(8,600.00)	13,400.00 0.00 0.00 0.00 0.00 4,000.00 500.00 62,246.92 3,000.00 13,295.54 1,200.00	BR#15
610.8310.0099 610.9901.0099 610.9902.0099 612.8310.0020 612.8310.0021 612.8310.0041 612.8310.0041 612.8310.0042 612.8310.0043 612.8310.0044	SERVICES-OTHR.DEPTS/GOVTS CONTINGENCY REPAIR RESERVE FUND TRANSFER TO DEBT FUND TRANSFER TO OTHER FUND TRANSFER TO CWD 8 DEBT EQUIPMENT ASSET MANAGEMENT SPECIAL EXP CONTRACTUAL REPAIRS CHEMICAL EXPENSES UTILITIES EXPENSES INSURANCE EXPENDITURES ENGINEERING SERVICES	13,400.00 8,600.00 8,000.00 37,000.00 2,700.00 4,000.00 500.00 64,500.00 3,000.00 18,500.00 1,200.00	13,400.00 8,600.00 38,000.00 37,000.00 2,700.00 4,000.00 750.00 64,500.00 3,000.00 18,500.00 1,200.00 5,700.00	0.00 0.00 38,000.00 37,000.00 2,700.00 0.00 2,253.08 0.00 5,204.46 0.00 0.00	13,400.00 8,600.00 0.00 0.00 0.00 4,000.00 750.00 62,246.92 3,000.00 13,295.54 1,200.00 5,700.00	0.00 0.00 0.00 0.00 0.00 250.00 0.00 0.0	13,400.00 8,600.00 0.00 0.00 4,000.00 500.00 62,246.92 3,000.00 13,295.54 1,200.00 5,700.00	(8,600.00)	13,400.00 0.00 0.00 0.00 0.00 4,000.00 500.00 62,246.92 3,000.00 13,295.54 1,200.00 5,700.00	BR#15
610.8310.0099 610.9901.0099 610.9902.0099 610.9903.0099 612.8310.0020 612.8310.0021 612.8310.0040 612.8310.0041 612.8310.0043 612.8310.0044 612.8310.0045	SERVICES-OTHR.DEPTS/GOVTS CONTINGENCY REPAIR RESERVE FUND TRANSFER TO DEBT FUND TRANSFER TO OTHER FUND TRANSFER TO CWD 8 DEBT EQUIPMENT ASSET MANAGEMENT SPECIAL EXP CONTRACTUAL REPAIRS CHEMICAL EXPENSES UTILITIES EXPENSES UTILITIES EXPENSES INSURANCE EXPENDITURES ENGINEERING SERVICES OPER.& MAINT.CONTRACT	13,400.00 8,600.00 8,000.00 38,000.00 2,700.00 4,000.00 500.00 64,500.00 3,000.00 18,500.00 1,200.00 5,700.00 11,360.00	13,400.00 8,600.00 38,000.00 37,000.00 2,700.00 4,000.00 750.00 64,500.00 3,000.00 18,500.00 1,200.00 5,700.00 11,360.00	0.00 0.00 38,000.00 37,000.00 2,700.00 0.00 2,253.08 0.00 5,204.46 0.00 5,204.46 0.00 0.00 4,732.60	13,400.00 8,600.00 0.00 0.00 0.00 4,000.00 750.00 62,246.92 3,000.00 13,295.54 1,200.00 5,700.00 6,627.40	0.00 0.00 0.00 0.00 0.00 0.00 250.00 0.00	13,400.00 8,600.00 0.00 0.00 0.00 4,000.00 62,246.92 3,000.00 13,295.54 1,200.00 5,700.00 6,627.40	(8,600.00)	13,400.00 0.00 0.00 0.00 0.00 4,000.00 500.00 62,246.92 3,000.00 13,295.54 1,200.00 5,700.00 6,627.40	BR#15
610.8310.0099 610.9901.0099 610.9902.0099 612.8310.0020 612.8310.0021 612.8310.0041 612.8310.0041 612.8310.0042 612.8310.0043 612.8310.0045 612.8310.0045	SERVICES-OTHR.DEPTS/GOVTS CONTINGENCY REPAIR RESERVE FUND TRANSFER TO DEBT FUND TRANSFER TO OTHER FUND TRANSFER TO OWD 8 DEBT EQUIPMENT ASSET MANAGEMENT SPECIAL EXP CONTRACTUAL REPAIRS CHEMICAL EXPENSES UTILITIES EXPENSES INSURANCE EXPENDITURES ENGINEERING SERVICES OPER.& MAINT.CONTRACT PURCHASE OF WATER	13,400.00 8,600.00 8,000.00 38,000.00 2,700.00 4,000.00 500.00 64,500.00 3,000.00 18,500.00 1,200.00 11,360.00 15,000.00	13,400.00 8,600.00 38,000.00 37,000.00 2,700.00 4,000.00 750.00 64,500.00 3,000.00 18,500.00 1,200.00 5,700.00 11,360.00 15,000.00	0.00 0.00 38,000.00 37,000.00 2,700.00 0.00 2,253.08 0.00 5,204.46 0.000 0.00 4,732.60 0.00	13,400.00 8,600.00 0.00 0.00 0.00 4,000.00 750.00 62,246.92 3,000.00 13,295.54 1,200.00 5,700.00 6,627.40 15,000.00	0.00 0.00 0.00 0.00 0.00 0.00 250.00 0.00	13,400.00 8,600.00 0.00 0.00 0.000 4,000.00 500.00 62,246.92 3,000.00 13,295.54 1,200.00 5,700.00 6,627.40 15,000.00	(8,600.00)	13,400.00 0.00 0.00 0.00 0.00 4,000.00 500.00 62,246.92 3,000.00 13,295.54 1,200.00 5,700.00 6,627.40 15,000.00	BR#15
610.8310.0099 610.9901.0099 610.9902.0099 612.8310.0020 612.8310.0021 612.8310.0041 612.8310.0041 612.8310.0043 612.8310.0044 612.8310.0045 612.8310.0045 612.8310.0047	SERVICES-OTHR.DEPTS/GOVTS CONTINGENCY REPAIR RESERVE FUND TRANSFER TO DEBT FUND TRANSFER TO OTHER FUND TRANSFER TO OTHER FUND TRANSFER TO OWD 8 DEBT EQUIPMENT ASSET MANAGEMENT SPECIAL EXP CONTRACTUAL REPAIRS CHEMICAL EXPENSES UTILITIES EXPENSES INSURANCE EXPENDITURES ENGINEERING SERVICES OPER.& MAINT.CONTRACT PURCHASE OF WATER EMERGENCY REPAIRS	13,400.00 8,600.00 8,000.00 38,000.00 37,000.00 2,700.00 4,000.00 500.00 64,500.00 18,500.00 18,500.00 1,200.00 11,360.00 15,000.00 48,000.00	13,400.00 8,600.00 38,000.00 37,000.00 2,700.00 4,000.00 750.00 64,500.00 18,500.00 1,200.00 11,360.00 11,360.00 15,000.00 48,000.00	0.00 0.00 38,000.00 37,000.00 2,700.00 0.00 2,253.08 0.00 5,204.46 0.00 5,204.46 0.00 4,732.60 0.00 12,162.74	13,400.00 8,600.00 0.00 0.00 0.00 4,000.00 750.00 62,246.92 3,000.00 13,295.54 1,200.00 5,700.00 6,627.40 15,000.00 35,837.26	0.00 0.00 0.00 0.00 0.00 0.00 250.00 0.00	13,400.00 8,600.00 0.00 0.00 0.00 4,000.00 500.00 62,246.92 3,000.00 13,295.54 1,200.00 5,770.00 6,627.40 15,000.00 33,450.08	(8,600.00)	13,400.00 0.00 0.00 0.00 0.00 4,000.00 500.00 62,246.92 3,000.00 13,295.54 1,200.00 5,700.00 6,627.40 15,000.00 33,450.08	BR#15
610.8310.0099 610.9901.0099 610.9902.0099 612.8310.0020 612.8310.0021 612.8310.0040 612.8310.0042 612.8310.0044 612.8310.0044 612.8310.0044 612.8310.0045 612.8310.0047 612.8310.0047	SERVICES-OTHR.DEPTS/GOVTS CONTINGENCY REPAIR RESERVE FUND TRANSFER TO DEBT FUND TRANSFER TO OTHER FUND TRANSFER TO CWD & DEBT EQUIPMENT ASSET MANAGEMENT SPECIAL EXP CONTRACTUAL REPAIRS CHEMICAL EXPENSES UTILITIES EXPENSES INSURANCE EXPENDITURES ENGINEERING SERVICES OPER.& MAINT.CONTRACT PURCHASE OF WATER EMERGENCY REPAIRS OTHER OPERATING EXPENSES	13,400.00 8,600.00 8,000.00 37,000.00 2,700.00 4,000.00 500.00 64,500.00 1,200.00 1,200.00 1,200.00 1,360.00 11,360.00 15,000.00 48,000.00 6,845.00	13,400.00 8,600.00 38,000.00 37,000.00 2,700.00 4,000.00 750.00 64,500.00 3,000.00 18,500.00 1,200.00 11,360.00 15,000.00 48,000.00 6,845.00	0.00 0.00 38,000.00 37,000.00 2,700.00 0.00 2,253.08 0.00 5,204.46 0.00 0.00 4,732.60 0.00 12,152.74 2,745.56	13,400.00 8,600.00 0.00 0.00 0.00 4,000.00 750.00 62,246.92 3,000.00 13,295.54 1,200.00 5,700.00 6,627.40 15,000.00 35,837.26 4,099.44	0.00 0.00 0.00 0.00 0.00 250.00 0.00 0.0	13,400.00 8,600.00 0.00 0.00 0.00 4,000.00 62,246.92 3,000.00 13,295.54 1,200.00 5,700.00 6,627.40 15,000.00 33,450.08 4,099.44	(8,600.00)	13,400.00 0.00 0.00 0.00 0.00 4,000.00 500.00 62,246.92 3,000.00 13,295.54 1,200.00 6,627.40 15,000.00 33,450.08 4,099.44	BR#15
610.8310.0099 610.9901.0099 610.9902.0099 612.8310.0020 612.8310.0021 612.8310.0040 612.8310.0042 612.8310.0043 612.8310.0044 612.8310.0045 612.8310.0047 612.8310.0047 612.8310.0048 612.8310.0049	SERVICES-OTHR.DEPTS/GOVTS CONTINGENCY REPAIR RESERVE FUND TRANSFER TO DEBT FUND TRANSFER TO OEBT FUND TRANSFER TO CWD 8 DEBT EQUIPMENT ASSET MANAGEMENT SPECIAL EXP CONTRACTUAL REPAIRS CHEMICAL EXPENSES UTILITIES EXPENSES INSURANCE EXPENDITURES ENGINEERING SERVICES OPER.& MAINT.CONTRACT PURCHASE OF WATER EMERGENCY REPAIRS OTHER OPERATING EXPENSES SERVICES-OTHR.DEPTS/GOVTS	13,400.00 8,600.00 8,000.00 37,000.00 2,700.00 4,000.00 500.00 64,500.00 18,500.00 1,200.00 1,360.00 11,360.00 15,000.00 48,000.00 6,845.00 19,500.00	13,400.00 8,600.00 38,000.00 37,000.00 2,700.00 4,000.00 750.00 64,500.00 3,000.00 18,500.00 1,200.00 11,360.00 11,360.00 15,000.00 48,000.00 6,845.00 19,500.00	0.00 0.00 38,000.00 37,000.00 2,700.00 0.00 2,253.08 0.00 5,204.46 0.00 4,732.60 0.00 4,732.60 0.00 12,162.74 2,745.56 0.00	13,400.00 8,600.00 0.00 0.00 0.00 4,000.00 750.00 62,246.92 3,000.00 13,295.54 1,200.00 5,700.00 6,627.40 15,000.00 35,837.26 4,099.44 19,500.00	0.00 0.00 0.00 0.00 0.00 250.00 0.00 0.0	13,400.00 8,600.00 0.00 0.00 4,000.00 500.00 62,246.92 3,000.00 13,295.54 1,200.00 5,700.00 6,627.40 15,000.00 3,3450.08 4,099.44 19,500.00	(8,600.00)	13,400.00 0.00 0.00 0.00 0.00 4,000.00 62,246.92 3,000.00 13,295.54 1,200.00 5,700.00 6,627.40 15,000.00 33,450.08 4,099.44 19,500.00	BR#15
610.8310.0099 610.9901.0099 610.9902.0099 612.8310.0020 612.8310.0021 612.8310.0041 612.8310.0041 612.8310.0043 612.8310.0044 612.8310.0045 612.8310.0045 612.8310.0047 612.8310.0048 612.8310.0049 612.8310.0049	SERVICES-OTHR.DEPTS/GOVTS CONTINGENCY REPAIR RESERVE FUND TRANSFER TO DEBT FUND TRANSFER TO OEBT FUND TRANSFER TO OTHER FUND TRANSFER TO CWD 8 DEBT EQUIPMENT ASSET MANAGEMENT SPECIAL EXP CONTRACTUAL REPAIRS CHEMICAL EXPENSES UTILITIES EXPENSES INSURANCE EXPENDITURES ENGINEERING SERVICES OPER.& MAINT.CONTRACT PURCHASE OF WATER EMERGENCY REPAIRS OTHER OPERATING EXPENSES SERVICES-OTHR.DEPTS/GOVTS REPAIR RESERVE FUND	13,400.00 8,600.00 8,000.00 37,000.00 2,700.00 4,000.00 500.00 64,500.00 18,500.00 1,200.00 1,360.00 11,360.00 15,000.00 48,000.00 6,845.00 19,500.00 10,000.00	13,400.00 8,600.00 38,000.00 37,000.00 2,700.00 4,000.00 750.00 64,500.00 18,500.00 18,500.00 1,200.00 11,360.00 15,000.00 48,000.00 6,845.00 19,500.00 10,000.00	0.00 0.00 38,000.00 37,000.00 2,700.00 0.00 2,253.08 0.00 5,204.46 0.00 5,204.46 0.00 4,732.60 0.00 12,162.74 2,745.56 0.00	13,400.00 8,600.00 0.00 0.00 0.00 4,000.00 750.00 62,246.92 3,000.00 13,295.54 1,200.00 5,700.00 6,627.40 15,000.00 35,837.26 4,099.44 19,500.00	0.00 0.00 0.00 0.00 0.00 250.00 0.00 0.0	13,400.00 8,600.00 0.00 0.00 4,000.00 500.00 62,246.92 3,000.00 13,295.54 1,200.00 5,700.00 6,627.40 15,000.00 33,450.08 4,099.44 19,500.00 10,000.00	(8,600.00)	13,400.00 0.00 0.00 0.00 0.00 4,000.00 500.00 62,246.92 3,000.00 13,295.54 1,200.00 5,700.00 6,627.40 15,000.00 33,450.08 4,099.44 19,500.00 10,000.00	BR#15
610.8310.0099 610.9901.0099 610.9902.0099 612.8310.0020 612.8310.0021 612.8310.0041 612.8310.0041 612.8310.0043 612.8310.0044 612.8310.0045 612.8310.0045 612.8310.0047 612.8310.0048 612.8310.0049 612.8310.0049	SERVICES-OTHR.DEPTS/GOVTS CONTINGENCY REPAIR RESERVE FUND TRANSFER TO DEBT FUND TRANSFER TO OEBT FUND TRANSFER TO CWD 8 DEBT EQUIPMENT ASSET MANAGEMENT SPECIAL EXP CONTRACTUAL REPAIRS CHEMICAL EXPENSES UTILITIES EXPENSES INSURANCE EXPENDITURES ENGINEERING SERVICES OPER.& MAINT.CONTRACT PURCHASE OF WATER EMERGENCY REPAIRS OTHER OPERATING EXPENSES SERVICES-OTHR.DEPTS/GOVTS	13,400.00 8,600.00 8,000.00 38,000.00 2,700.00 4,000.00 64,500.00 3,000.00 18,500.00 1,200.00 1,200.00 1,200.00 1,360.00 15,000.00 48,000.00 6,845.00 19,500.00 1,000.00	13,400.00 8,600.00 38,000.00 37,000.00 2,700.00 4,000.00 750.00 64,500.00 3,000.00 18,500.00 1,200.00 11,360.00 15,000.00 48,000.00 6,845.00 19,500.00 10,000.00	0.00 0.00 38,000.00 37,000.00 2,700.00 0.00 2,253.08 0.00 5,204.46 0.00 5,204.46 0.00 4,732.60 0.00 12,162.74 2,745.56 0.00 12,162.74	13,400.00 8,600.00 0.00 0.00 4,000.00 750.00 62,246.92 3,000.00 13,295.54 1,200.00 5,700.00 6,627.40 15,000.00 35,837.26 4,099.44 19,500.00 10,000.00	0.00 0.00 0.00 0.00 0.00 250.00 0.00 0.0	13,400.00 8,600.00 0.00 0.00 0.00 4,000.00 500.00 62,246.92 3,000.00 13,295.54 1,200.00 5,700.00 6,627.40 15,000.00 33,450.08 4,099.44 19,500.00 10,000.00		13,400.00 0.00 0.00 0.00 0.00 4,000.00 500.00 62,246.92 3,000.00 13,295.54 1,200.00 5,700.00 6,627.40 15,000.00 33,450.08 4,099.44 19,500.00 10,000.00	BR#15
610.8310.0099 610.9901.0099 610.9902.0099 612.8310.0020 612.8310.0021 612.8310.0041 612.8310.0041 612.8310.0042 612.8310.0044 612.8310.0044 612.8310.0045 612.8310.0047 612.8310.0047 612.8310.0049 612.8310.0099 612.9901.0099	SERVICES-OTHR.DEPTS/GOVTS CONTINGENCY REPAIR RESERVE FUND TRANSFER TO DEBT FUND TRANSFER TO OTHER FUND TRANSFER TO OTHER FUND TRANSFER TO CWD 8 DEBT EQUIPMENT ASSET MANAGEMENT SPECIAL EXP CONTRACTUAL REPAIRS CHEMICAL EXPENSES UTILITIES EXPENSES UTILITES EXPENSES UTILITES EXPENSES INSURANCE EXPENDITURES ENGINEERING SERVICES OPER.& MAINT.CONTRACT PURCHASE OF WATER EMERGENCY REPAIRS OTHER OPERATING EXPENSES SERVICES-OTHR.DEPTS/GOVTS REPAIR RESERVE FUND TRANSFER TO DEBT FUND 887	13,400.00 8,600.00 8,000.00 37,000.00 2,700.00 4,000.00 500.00 64,500.00 18,500.00 1,200.00 1,360.00 11,360.00 15,000.00 48,000.00 6,845.00 19,500.00 10,000.00	13,400.00 8,600.00 38,000.00 37,000.00 2,700.00 4,000.00 750.00 64,500.00 18,500.00 18,500.00 1,200.00 11,360.00 15,000.00 48,000.00 6,845.00 19,500.00 10,000.00	0.00 0.00 38,000.00 37,000.00 2,700.00 0.00 2,253.08 0.00 5,204.46 0.00 5,204.46 0.00 4,732.60 0.00 12,162.74 2,745.56 0.00	13,400.00 8,600.00 0.00 0.00 0.00 4,000.00 750.00 62,246.92 3,000.00 13,295.54 1,200.00 5,700.00 6,627.40 15,000.00 35,837.26 4,099.44 19,500.00	0.00 0.00 0.00 0.00 0.00 250.00 0.00 0.0	13,400.00 8,600.00 0.00 0.00 4,000.00 500.00 62,246.92 3,000.00 13,295.54 1,200.00 5,700.00 6,627.40 15,000.00 33,450.08 4,099.44 19,500.00 10,000.00	(8,600.00)	13,400.00 0.00 0.00 0.00 0.00 4,000.00 500.00 62,246.92 3,000.00 13,295.54 1,200.00 5,700.00 6,627.40 15,000.00 33,450.08 4,099.44 19,500.00 10,000.00	

		ORIGINAL	ADJUSTED	YTD ACTUAL	UNEXPENDED	YTD	YTD AVAILABLE	BUDGET	NET BUDGET	BUDGET
ACCOUNT #	ACCOUNT DESCRIPTION	BUDGET	BUDGET	EXPENDED	BALANCE	ENCUMBERED	BALANCE	ADJUSTMENT	BALANCE	REVISION #
	CHEMICAL EXPENSE	2,310.00	2,310.00	162.41	2,147.59	107.69	2,039.90	ADJOSTIMENT	2,039.90	
613.8310.0043	INSURANCE EXPENDITURES	1,200.00	1,200.00	0.00	1,200.00	0.00	1,200.00		1,200.00	
613.8310.0044	ENGINEERING SERVICES	1,710.00	1,710.00	0.00	1,710.00	0.00	1,710.00		1,710.00	
613.8310.0047	EMERGENCY REPAIRS	8,000.00	8,000.00	4,722.91	3,277.09	1,572.92	1,704.17	2,500.00	4,204.17	BR#16
613.8310.0048	OTHER OPERATING EXPENSES	730.00	730.00	158.74	571.26	0.00	571.26		571.26	
613.8310.0049	SERVICES-OTHR.DEPTS/GOVTS	6,600.00	6,600.00	0.00	6,600.00	0.00	6,600.00		6,600.00	
613.8310.0099	REPAIR RESERVE FUND	4,500.00	4,500.00	0.00	4,500.00	0.00	4,500.00	(4,500.00)	0.00	BR#16
613.9901.0099	TRANS TO DEBT SERVICE FD	68,300.00	68,300.00	68,300.00	0.00	0.00	0.00		0.00	
613.9902.0099	TRANS TO CWD #8	24,000.00	24,000.00	24,000.00	0.00	0.00	0.00		0.00	
613.9903.0099	CWD 8 DEBT FUND	2,500.00	2,500.00	2,500.00	0.00	0.00	0.00		0.00	
613.9904.0099	CWD10 DEBT FUND	450.00	450.00	450.00	0.00	0.00	0.00		0.00	
614.8310.0020	EQUIPMENT	6,000.00	6,000.00	0.00	6,000.00	0.00	6,000.00		6,000.00	
614.8310.0021	ASSET MANAGEMENT SPECIAL EXP	500.00	750.00	0.00	750.00	250.00	500.00		500.00	
614.8310.0040		6,000.00	6,000.00	1,081.10	4,918.90	0.00	4,918.90		4,918.90	
614.8310.0041 614.8310.0042	CHEMICAL EXPENSES UTILITIES EXPENSES	350.00 5,200.00	350.00 5,200.00	0.00 2,805.79	350.00 2,394.21	0.00	350.00 2,394.21		350.00 2,394.21	
614.8310.0042			1,300.00	2,805.79	1,300.00					
614.8310.0043	INSURANCE EXPENDITURES ENGINEERING SERVICES	1,300.00 1,430.00	1,300.00	0.00	1,300.00	0.00	1,300.00		1,300.00 1,430.00	
614.8310.0045	OPER.& MAINT.CONTRACT	20,139.00	20,139.00	8,391.05	1,430.00	0.00	11,747.95		11,747.95	
614.8310.0047	EMERGENCY REPAIRS	20,135.00	20,000.00	15,245.64	4,754.36	0.00	4,754.36		4,754.36	
614.8310.0048	OTHER OPERATING EXPENSES	2,011.00	2,011.00	985.42	1,025.58	0.00	1,025.58		1,025.58	
614.8310.0049	SERVICES-OTHR.DEPTS/GOVTS	7,500.00	7,500.00	0.00	7,500.00	0.00	7,500.00		7,500.00	
614.8310.0099	REPAIR RESERVE FUND	5,210.00	5,210.00	0.00	5,210.00	0.00	5,210.00		5,210.00	
614.9901.0099	TRANS TO DEBT SERVICE FD	64,500.00	64,500.00	64,500.00	0.00	0.00	0.00		0.00	
622.8310.0040	CONTRACTUAL REPAIRS	3,000.00	3,000.00	0.00	3,000.00	0.00	3,000.00		3,000.00	
622.8310.0043	INSURANCE EXPENDITURES	1,500.00	1,500.00	0.00	1,500.00	0.00	1,500.00		1,500.00	
622.8310.0044	ENGINEERING SERVICES	3,420.00	3,420.00	0.00	3,420.00	0.00	3,420.00		3,420.00	
622.8310.0047	EMERGENCY REPAIRS	5,000.00	5,000.00	0.00	5,000.00	0.00	5,000.00		5,000.00	
622.8310.0048	OTHER OPERATING EXPENSES	340.00	340.00	45.29	294.71	0.00	294.71		294.71	
622.8310.0049	SERVICES-OTHR.DEPTS/GOVTS	31,500.00	31,500.00	0.00	31,500.00	0.00	31,500.00		31,500.00	
622.8310.0099	REPAIR RESERVE FUND	3,400.00	3,400.00	0.00	3,400.00	0.00	3,400.00		3,400.00	
622.9901.0099	TRANS TO CWD#2-O & M FD	293,926.00	293,926.00	293,926.00	0.00	0.00	0.00		0.00	
622.9902.0099	TRANSFER TO CWD#2-DEBT FD	63,200.00	63,200.00	63,200.00	0.00	0.00	0.00		0.00	
	SEWER DISTRICTS									
701.8130.0020	EQUIPMENT	25,000.00	25,000.00	0.00	25,000.00	0.00	25,000.00		25,000.00	
701.8130.0021	ASSET MANAGEMENT SPECIAL EXP	500.00	750.00	0.00	750.00	250.00	500.00		500.00	
701.8130.0040	CONTRACTUAL REPAIRS	24,000.00	27,121.95	6,150.08	20,971.87	1,137.50	19,834.37		19,834.37	
701.8130.0042	UTILITIES EXPENSES	2,000.00	2,000.00	614.65	1,385.35	0.00	1,385.35		1,385.35	
701.8130.0043	INSURANCE EXPENDITURES	750.00	750.00	0.00	750.00	0.00	750.00		750.00	
701.8130.0044	ENGINEERING SERVICES	2,850.00	2,850.00	0.00	2,850.00	0.00	2,850.00		2,850.00	
701.8130.0045	OPER & MAINT CONTRACT OTHR.OPERATING EXPENSES	9,428.00	9,428.00	3,927.60	5,500.40	0.00	5,500.40		5,500.40	
701.8130.0048 701.8130.0049	SERVICES-OTHR.DEPTS/GOVTS	1,772.00 5,800.00	1,772.00 5,800.00	267.80	1,504.20 5,800.00	0.00	1,504.20 5,800.00		1,504.20 5,800.00	
701.8130.0049	REPAIR RESERVE APPROP	4,900.00	4,900.00	0.00	4,900.00	0.00	4,900.00		4,900.00	
702.8130.0099	EQUIPMENT	200,000.00	619,380.00	42,312.00	577,068.00	453,569.01	123,498.99		123,498.99	
702.8130.0020	ASSET MANAGEMENT SPECIAL EXP	5,000.00	5,277.86	42,312.00	5,277.86	277.86	5,000.00		5,000.00	
702.8130.0021	CONTRACTUAL REPAIRS	235,000.00	257,083.23	48,451.57	208,631.66	35,031.35	173,600.31		173,600.31	
702.8130.0040	CHEMICAL EXPENSES	0.00	5,000.00	1,391.28	3,608.72	0.00	3,608.72		3,608.72	
702.8130.0042	UTILITIES EXPENSES	228,800.00	228,800.00	101,122.07	127,677.93	0.00	127,677.93		127,677.93	
702.8130.0043	INSURANCE EXPENDITURE	36,500.00	36,500.00	0.00	36,500.00	0.00	36,500.00		36,500.00	
702.8130.0044	ENGINEERING SERVICES	64,195.00	64,195.00	0.00	64,195.00	0.00	64,195.00		64,195.00	
702.8130.0045	OPERATION & MAIN CONTRACT	436,850.00	436,850.00	182,019.60	254,830.40	0.00	254,830.40		254,830.40	
702.8130.0046	PURCHASE OF WATER	1,000.00	1,000.00	947.67	52.33	0.00	52.33		52.33	
702.8130.0047	WASTE DISP/SLUDGE HAULING	325,000.00	345,554.00	0.00	345,554.00	20,554.00	325,000.00		325,000.00	
702.8130.0048	OTHER OPERATING EXPENSES	30,000.00	30,000.00	8,831.91	21,168.09	320.00	20,848.09		20,848.09	
702.8130.0048										

		ORIGINAL	ADJUSTED	YTD ACTUAL	UNEXPENDED	YTD	YTD AVAILABLE	BUDGET	NET BUDGET	BUDGET
ACCOUNT #	ACCOUNT DESCRIPTION	BUDGET	BUDGET	EXPENDED	BALANCE	ENCUMBERED	BALANCE	ADJUSTMENT	BALANCE	REVISION #
702.8130.0054	CAPITAL EXPENDITURES	0.00	29,650.00	29,650.00	0.00	0.00	0.00		0.00	
702.8130.0090	CONTINGENCY	30,000.00	30,000.00	0.00	30,000.00	0.00	30,000.00		30,000.00	
702.8130.0099	REPAIR RESERVE FUND	40,000.00	8,923.00	0.00	8,923.00	0.00	8,923.00		8,923.00	
702.8130.0120	MICRO EQUIPMENT EXPENSE	50,000.00	388,010.00	43,001.90	345,008.10	309,835.50	35,172.60		35,172.60	
702.8130.0140	MICRO-CONTRACTUAL REPAIRS	80,000.00	89,289.86	8,388.90	80,900.96	15,671.50	65,229.46		65,229.46	
702.8130.0141	MICRO-CHEMICAL EXPENSES	100,000.00	100,000.00	37,667.50	62,332.50	9,252.00	53,080.50		53,080.50	
702.8130.0142	MICRO-UTILITIES EXPENSE	9,466.00	9,466.00	3,168.37	6,297.63	0.00	6,297.63		6.297.63	
702.8130.0145	MICRO-OPER & MAINT CONTRACT	147,489.00	147,489.00	61,452.80	86,036.20	0.00	86,036.20		86,036.20	
703.8130.0021	ASSET MANAGEMENT SPECIAL EXP	500.00	1,000.00	0.00	1,000.00	500.00	500.00		500.00	
703.8130.0040	CONTRACTUAL REPAIRS	9,600.00	9,600.00	0.00	9,600.00	0.00	9,600.00		9,600.00	
703.8130.0042	UTILITIES EXPENSES	1,670.00	1,670.00	394.03	1,275.97	0.00	1,275.97		1,275.97	
703.8130.0043	INSURANCE EXPENDITURES	120.00	120.00	0.00	120.00	0.00	120.00		120.00	
703.8130.0044	ENGINEERING SERVICES	1,710.00	1,710.00	0.00	1,710.00	0.00	1,710.00		1,710.00	
703.8130.0048	OTHER OPERATING EXPENSES	100.00	100.00	0.00	100.00	0.00	100.00		100.00	
703.8130.0049	SERVICES-OTHR.DEPTS/GOVTS	1,500.00	1,500.00	0.00	1,500.00	0.00	1,500.00		1,500.00	
703.8130.0099	REPAIR RESERVE FUND	2,000.00	2,000.00	0.00	2,000.00	0.00	2,000.00		2,000.00	
704.8130.0020	EQUIPMENT	36,000.00	36,000.00	0.00	36,000.00	5,941.00	30,059.00		30,059.00	
704.8130.0040	CONTRACTUAL REPAIRS	125,800.00	127,924.57	26,861.32	101,063.25	1,066.64	99,996.61		99,996.61	
704.8130.0041	CHEMICAL EXPENSES	1,500.00	1,500.00	0.00	1,500.00	0.00	1,500.00		1,500.00	
704.8130.0042	UTILITIES EXPENSES	65,000.00	65,000.00	24,087.01	40,912.99	0.00	40,912.99		40,912.99	
704.8130.0043	INSURANCE EXPENDITURES	3,500.00	3,500.00	0.00	3,500.00	0.00	3,500.00		3,500.00	
704.8130.0044	ENGINEERING SERVICES	34,105.00	34,105.00	0.00	34,105.00	18,760.00	15,345.00		15,345.00	
704.8130.0045	OPERATION & MAIN.CONTRACT	205,774.00	205,774.00	85,738.45	120,035.55	0.00	120,035.55		120,035.55	
704.8130.0046	PURCHASE OF WATER	660.00	660.00	0.00	660.00	0.00	660.00		660.00	
704.8130.0047	WASTE DISP/SLUDGE HAULING	54,000.00	57,824.00	0.00	57,824.00	3,824.00	54,000.00		54,000.00	
704.8130.0048	OTHER OPERATING EXPENSES	6,247.00	6,247.00	1,699.10	4,547.90	0.00	4,547.90		4,547.90	
704.8130.0049	SERVICES-OTHR.DEPTS/GOVTS	61,500.00	61,500.00	0.00	61,500.00	0.00	61,500.00		61,500.00	
704.8130.0090	CONTINGENCY	10,000.00	10,000.00	0.00	10,000.00	0.00	10,000.00		10,000.00	
704.8130.0099	REPAIR RESERVE FUND	38,925.00	38,925.00	0.00	38,925.00	0.00	38,925.00		38,925.00	
704.8130.0140	MICRO-CONTRACTUAL REPAIRS	81,500.00	81,500.00	1,652.52	79,847.48	26,888.81	52,958.67		52,958.67	
704.8130.0141	MICRO-CHEMICAL EXPENSES	15,000.00	15,000.00	7,074.67	7,925.33	0.00	7,925.33		7,925.33	
704.8130.0142	MICRO-UTILITIES EXPENSE	10,000.00	10,000.00	6,446.60	3,553.40	3,354.67	198.73		198.73	
704.8130.0145	MICRO-OPER & MAINT CONTRACT	147,489.00	147,489.00	61,452.80	86,036.20	0.00	86,036.20		86,036.20	
705.8130.0020	EQUIPMENT	1,500.00	3,500.00	1,493.58	2,006.42	0.00	2,006.42		2,006.42	
705.8130.0040	CONTRACTUAL REPAIRS	17,000.00	17,000.00	4,139.83	12,860.17	708.96	12,151.21		12,151.21	
705.8130.0041	CHEMICAL EXPENSES	3,700.00	3,700.00	649.28	3,050.72	0.00	3,050.72		3,050.72	
705.8130.0042	UTILITIES EXPENSES	2,559.00	2,559.00	1,263.03	1,295.97	0.00	1,295.97		1,295.97	
705.8130.0043	INSURANCE EXPENDITURES	900.00	900.00	0.00	900.00	0.00	900.00		900.00	
705.8130.0044	ENGINEERING SERVICES	15,000.00	16,055.00	3,160.00	12,895.00	11,395.00	1,500.00		1,500.00	
705.8130.0045	OPERATION & MAIN CONTRACT	5,052.00	5,052.00	2,103.40	2,948.60	0.00	2,948.60		2,948.60	
705.8130.0046	PURCHASE OF WATER	857.00	857.00	155.94	701.06	492.48	208.58		208.58	
705.8130.0047	WASTE DISP/SLUDGE HAULING	24,000.00	25,032.00	0.00	25,032.00	1,032.00	24,000.00		24,000.00	
705.8130.0048	OTHER OPERATING EXPENSES	2,950.00	2,950.00	978.90	1,971.10	0.00	1,971.10		1,971.10	
705.8130.0049	SERVICES-OTHR.DEPTS/GOVTS	6,652.00	6,652.00	0.00	6,652.00	0.00	6,652.00		6,652.00	
705.8130.0099	REPAIR RESERVE FUND	5,000.00	3,000.00	0.00	3,000.00	0.00	3,000.00		3,000.00	
706.8130.0020	EQUIPMENT	5,000.00	5,000.00	0.00	5,000.00	0.00	5,000.00		5,000.00	
706.8130.0040	CONTRACTUAL REPAIRS	23,055.00	23,055.00	4,228.55	18,826.45	707.96	18,118.49		18,118.49	
706.8130.0041	CHEMICAL EXPENSES	2,500.00	2,500.00	649.28	1,850.72	0.00	1,850.72		1,850.72	
706.8130.0042	UTILITIES EXPENSES	11,000.00	11,000.00	785.18	10,214.82	0.00	10,214.82		10,214.82	
706.8130.0042	INSURANCE EXPENDITURES	1,200.00	1,200.00	0.00	1,200.00	0.00	1,200.00		1,200.00	
706.8130.0043	ENGINEERING SERVICES	4,560.00	4,560.00	0.00	4,560.00	0.00	4,560.00		4,560.00	
706.8130.0044	OPERATION & MAIN.CONTRACT	32,425.00	32,425.00	13,509.65	18,915.35	0.00	18,915.35		18,915.35	
706.8130.0045	PURCHASE OF WATER	400.00	400.00	60.97	339.03	0.00	339.03		339.03	
706.8130.0040	WASTE DISP/SLUDGE HAULING	23,000.00	26,096.00	0.00	26,096.00	3,096.00	23,000.00		23,000.00	
706.8130.0047	OTHER OPERATING EXPENSES	3,000.00	3,000.00	847.05	2,152.95	0.00	2,152.95		2,152.95	
706.8130.0048	SERVICES-OTHR.DEPTS/GOVTS	8,550.00	8,550.00	0.00	8,550.00	0.00	8,550.00		8,550.00	
/00.0130.0049	JENVICES-UTIN.DEP13/00V13	6,550.00	6,330.00	0.00	6,550.00	0.00	6,550.00		0,000.00	

		ORIGINAL	ADJUSTED	YTD ACTUAL	UNEXPENDED	YTD	YTD AVAILABLE	BUDGET	NET BUDGET	BUDGET
ACCOUNT #	ACCOUNT DESCRIPTION	BUDGET	BUDGET	EXPENDED	BALANCE	ENCUMBERED	BALANCE	ADJUSTMENT	BALANCE	REVISION #
	REPAIR RESERVE FUND	5,120.00	5,120.00	0.00	5,120.00	0.00	5,120.00		5,120.00	
707.8130.0020	EQUIPMENT	3,000.00	4,254.77	0.00	4,254.77	1,254.77	3,000.00		3,000.00	
707.8130.0040	CONTRACTUAL REPAIRS	30,000.00	30,000.00	5,277.50	24,722.50	4,234.39	20,488.11	(5,000.00)	15,488.11	BR#17
707.8130.0041	CHEMICAL EXPENSES	500.00	500.00	0.00	500.00	0.00	500.00		500.00	
707.8130.0042	UTILITIES EXPENSES	12,500.00	12,500.00	2,914.19	9,585.81	0.00	9,585.81		9,585.81	
707.8130.0043	INSURANCE EXPENDITURE	2,000.00	2,000.00	0.00	2,000.00	0.00	2,000.00		2,000.00	
707.8130.0044	ENGINEERING SERVICES	20,520.00	20,520.00	0.00	20,520.00	0.00	20,520.00		20,520.00	
707.8130.0045	OPERATION & MAINT.CONTRACT	30,259.00	30,259.00	12,607.25	17,651.75	0.00	17,651.75		17,651.75	
707.8130.0046	PURCHASE OF WATER	482.00	482.00	242.14	239.86	207.86	32.00		32.00	
707.8130.0047	WASTE DISP/SLUDGE HAULING	27,000.00	30,096.00	0.00	30,096.00	3,096.00	27,000.00		27,000.00	
707.8130.0048	OTHER OPERATING EXPENSES	5,000.00	5,000.00	1,426.02	3,573.98	0.00	3,573.98		3,573.98	
707.8130.0049	SERVICE-OTHR.DEPTS/GOVTS	30,000.00	30,000.00	0.00	30,000.00	0.00	30,000.00	(3,500.00)	26,500.00	BR#17
707.8130.0090		6,500.00	6,500.00	0.00	6,500.00	0.00	6,500.00	(6,500.00)	0.00	BR#17
707.8130.0099 707.8130.0140	REPAIR RESERVE FUND MICRO-CONTRACTUAL REPAIRS	12,000.00 25,315.00	0.00 89,305.00	0.00 58,034.04	0.00 31,270.96	0.00 34,162.00	0.00 (2,891.04)	15,000.00	0.00 12,108.96	BR#17
707.8130.0140	MICRO-CONTRACTOAL REPAIRS MICRO-CHEMICAL EXPENSES	13,500.00	13,500.00	3,053.11	10,446.89	0.00	10,446.89	15,000.00	10,446.89	DK#17
707.8130.0141	MICRO-CHEMICAL EXPENSES	20,500.00	20,500.00	6,354.24	10,446.89	0.00	10,446.89		10,446.89	
707.8130.0142	MICRO-OPER & MAINT CONTRACT	147,489.00	147,489.00	61,452.80	86,036.20	0.00	86,036.20		86,036.20	
708.8130.0020	EQUIPMENT	2,500.00	2,500.00	01,432.80	2,500.00	0.00	2,500.00		2,500.00	
708.8130.0021	ASSET MANAGEMENT SPECIAL EXP	500.00	1,000.00	0.00	1,000.00	500.00	500.00		500.00	
708.8130.0040	CONTRACTUAL REPAIRS	15,000.00	15,000.00	25,117.93	(10,117.93)	28,574.50	(38,692.43)		(38,692.43)	
708.8130.0041	CHEMICAL EXPENSES	500.00	500.00	0.00	500.00	0.00	500.00		500.00	
708.8130.0042	UTILITIES EXPENSES	7,000.00	7,000.00	2,677.91	4,322.09	0.00	4,322.09		4,322.09	
708.8130.0043	INSURANCE EXPENDITURE	4,000.00	4,000.00	0.00	4,000.00	0.00	4,000.00		4,000.00	
708.8130.0044	ENGINEERING SERVICES	6,840.00	6,840.00	0.00	6,840.00	0.00	6,840.00		6,840.00	
708.8130.0045	OPERATION & MAINT.CONTRACT	13,467.00	13,467.00	5,610.45	7,856.55	0.00	7,856.55		7,856.55	
708.8130.0047	WASTE DISP/SLUDGE HAULING	500.00	500.00	0.00	500.00	0.00	500.00		500.00	
708.8130.0048	OTHER OPERATING EXPENSES	1,304.00	1,304.00	568.22	735.78	0.00	735.78		735.78	
708.8130.0049	SERVICE-OTHR.DEPTS/GOVTS	22,330.00	22,330.00	0.00	22,330.00	0.00	22,330.00		22,330.00	
708.8130.0099	REPAIR RESERVE FUND	6,700.00	6,700.00	0.00	6,700.00	0.00	6,700.00		6,700.00	
708.9901.0099	TRANSFER TO CSD#2-0&M FD.	181,159.00	181,159.00	181,159.00	0.00	0.00	0.00		0.00	
713.8130.0020		1,500.00	1,500.00	0.00	1,500.00	0.00	1,500.00		1,500.00	
713.8130.0021 713.8130.0040	ASSET MANAGEMENT SPECIAL EXP CONTRACTUAL REPAIRS	500.00 7,500.00	750.00 7,500.00	0.00	750.00	250.00 712.48	500.00 6,787.52		500.00 6,787.52	
713.8130.0040	CHEMICAL EXPENSE	500.00	500.00	0.00	500.00	0.00	500.00		500.00	
713.8130.0041	UTILITIES EXPENSES	4,800.00	4,800.00	1,302.87	3,497.13	0.00	3,497.13		3,497.13	
713.8130.0042	INSURANCE EXPENDITURES	2,700.00	2,700.00	0.00	2,700.00	0.00	2,700.00		2,700.00	
713.8130.0044	ENGINEERING SERVICES	1,650.00	1,650.00	0.00	1,650.00	0.00	1,650.00		1,650.00	
713.8130.0045	OPER & MAINT CONTRACT	18,870.00	18,870.00	7,861.50	11,008.50	0.00	11,008.50		11,008.50	
713.8130.0048	OTHR.OPERATING EXPENSES	5,450.00	5,450.00	4,161.32	1,288.68	0.00	1,288.68		1,288.68	
713.8130.0049	SERVICES-OTHR.DEPTS/GOVTS	6,300.00	6,300.00	0.00	6,300.00	0.00	6,300.00		6,300.00	
713.8130.0099	REPAIR RESERVE APPROP	4,850.00	4,850.00	0.00	4,850.00	0.00	4,850.00		4,850.00	
	LIGHTING DISTRICTS									
751.5182.0040	CONTRACTUAL EXPENDITURES	3,000.00	3,000.00	0.00	3,000.00	0.00	3,000.00		3,000.00	
751.5182.0042	CONTRACTUAL UTILITIES	80,000.00	80,000.00	25,670.65	54,329.35	0.00	54,329.35		54,329.35	
751.5182.0043	INSURANCE EXPENDITURE	1,200.00	1,200.00	0.00	1,200.00	0.00	1,200.00		1,200.00	
751.5182.0048	OTHER EXPENSES	1,000.00	1,000.00	244.12	755.88	0.00	755.88		755.88	
751.5182.0049	SERVICES-OTHR.DEPTS/GOVTS	4,900.00	4,900.00	0.00	4,900.00	0.00	4,900.00		4,900.00	
752.5182.0040	CONTRACTUAL EXPENDITURES	2,500.00	2,500.00	0.00	2,500.00	0.00	2,500.00		2,500.00	
752.5182.0042	CONTRACTUAL UTILITIES	24,000.00	24,000.00	7,640.77	16,359.23	0.00	16,359.23		16,359.23	
752.5182.0043		500.00	500.00	0.00	500.00	0.00	500.00		500.00	
752.5182.0048		1,500.00	1,500.00	0.00	1,500.00	0.00	1,500.00		1,500.00	
752.5182.0049	SERVICES-OTHR.DEPTS/GOVTS	2,000.00	2,000.00	0.00	2,000.00	0.00	2,000.00		2,000.00	
753.5182.0042 753.5182.0043	CONTRACTUAL UTILITIES INSURANCE EXPENDITURE	2,400.00 120.00	2,400.00 120.00	750.91	1,649.09 120.00	0.00	1,649.09 120.00		1,649.09 120.00	
753.5182.0043	SERVICES-OTHR.DEPTS/GOVTS	250.00	250.00	0.00	250.00	0.00	250.00		250.00	
/ 33.3162.0049	JENVICES-UTHR. DEPTS/GUVIS	250.00	250.00	0.00	250.00	0.00	250.00		250.00	

		ORIGINAL	ADJUSTED	YTD ACTUAL	UNEXPENDED	YTD	YTD AVAILABLE	BUDGET	NET BUDGET	BUDGET
ACCOUNT #	ACCOUNT DESCRIPTION	BUDGET	BUDGET	EXPENDED	BALANCE	ENCUMBERED	BALANCE	ADJUSTMENT	BALANCE	REVISION #
754.5182.0042	CONTRACTUAL UTILITIES	5,900.00	5,900.00	2,339.11	3,560.89	0.00	3,560.89		3,560.89	
754.5182.0043	INSURANCE EXPENDITURE	150.00	150.00	0.00	150.00	0.00	150.00		150.00	
754.5182.0049	SERVICES-OTHR.DEPTS/GOVTS	350.00	350.00	0.00	350.00	0.00	350.00		350.00	
755.5182.0042	CONTRACTUAL UTILITIES	3,500.00	3,500.00	1,404.52	2,095.48	0.00	2,095.48		2,095.48	
755.5182.0043	INSURANCE EXPENDITURE	120.00	120.00	0.00	120.00	0.00	120.00		120.00	
755.5182.0049	SERVICES-OTHR.DEPTS/GOVTS	195.00	195.00	0.00	195.00	0.00	195.00		195.00	
	DEBT FUNDS									
810.1989.0040	EFC ADMIN EXPENSES	4,000.00	4,000.00	0.00	4,000.00	0.00	4,000.00		4,000.00	
810.9710.0060	BOND PRINCIPAL	72,956.00	72,956.00	0.00	72,956.00	0.00	72,956.00		72,956.00	
810.9710.0070	BOND INTEREST	22,729.00	22,729.00	11,364.03	11,364.97	0.00	11,364.97		11,364.97	
810.9730.0061	BAN PRINCIPAL DRAINAGE	480,000.00	480,000.00	0.00	480,000.00	0.00	480,000.00		480,000.00	
810.9730.0071	BAN INTEREST DRAINAGE	51,365.00	51,365.00	0.00	51,365.00	0.00	51,365.00		51,365.00	
810.9770.0060	SRLF PRINCIPAL LANDFILL	325,000.00	325,000.00	325,000.00	0.00	0.00	0.00		0.00	
810.9770.0070	SRLF INTEREST-LANDFILL	23,950.00	23,950.00	11,498.68	12,451.32	0.00	12,451.32		12,451.32	
841.9730.0060	BAN PRINCIPAL	18,400.00	18,400.00	0.00	18,400.00	0.00	18,400.00		18,400.00	
841.9730.0070	BAN INTEREST	10,100.00	10,100.00	0.00	10,100.00	0.00	10,100.00		10,100.00	
842.9730.0060	BAN PRINCIPAL	23,000.00	23,000.00	0.00	23,000.00	0.00	23,000.00		23,000.00	
842.9730.0070	BAN INTEREST	2,000.00	2,000.00	0.00	2,000.00	0.00	2,000.00		2,000.00	
843.9730.0060	BAN PRINCIPAL	11,800.00	11,800.00	0.00	11,800.00	0.00	11,800.00		11,800.00	
843.9730.0070	BAN INTEREST	4,700.00	4,700.00	0.00	4,700.00	0.00	4,700.00		4,700.00	
850.9710.0060	BOND PRINCIPAL-ROADS	491,696.00	491,696.00	0.00	491,696.00	0.00	491,696.00		491,696.00	
850.9710.0061 850.9710.0070	BOND PRINCIPAL-MACHINERY BOND INTEREST-ROADS	253,764.00 149,802.00	253,764.00 149,802.00	0.00 74,900.62	253,764.00 74,901.38	0.00	253,764.00 74,901.38		253,764.00 74,901.38	
850.9710.0070	BOND INTEREST MACHINERY	93,594.00	93,594.00	46,796.85	46,797.15	0.00	46,797.15		46,797.15	
850.9730.0060	B A N PRINCIPAL-ROADS	100,000.00	100,000.00	46,796.85	100,000.00	0.00	100,000.00		100,000.00	
850.9730.0060	BAN PRINCIPAL-NOADS BAN PRINCIPAL-MACHINERY	250,000.00	250,000.00	0.00	250,000.00	0.00	250,000.00		250,000.00	
850.9730.0070	B A N INTEREST-ROADS	46,495.00	46,495.00	0.00	46,495.00	0.00	46,495.00		46,495.00	
850.9730.0071	BAN INTEREST-MACHINERY	19,649.00	19,649.00	0.00	19,649.00	0.00	19,649.00		19,649.00	
855.9710.0060	BOND PRINCIPAL-ROADS	15,000.00	15,000.00	0.00	15,000.00	0.00	15,000.00		15,000.00	
855.9710.0070	BOND INTEREST-ROADS	900.00	900.00	0.00	900.00	0.00	900.00		900.00	
856.9710.0060	BOND PRINCIPAL-ROADS	80,000.00	80,000.00	0.00	80,000.00	0.00	80,000.00		80,000.00	
856.9710.0070	BOND INTEREST-ROADS	39,500.00	39,500.00	20,200.00	19,300.00	0.00	19,300.00		19,300.00	
860.9710.0060	BOND PRINCIPAL	5,000.00	5,000.00	0.00	5,000.00	0.00	5,000.00		5,000.00	
860.9710.0070	BOND INTEREST	108.00	108.00	0.00	108.00	0.00	108.00		108.00	
860.9730.0060	BAN PRINCIPAL	28,000.00	28,000.00	0.00	28,000.00	0.00	28,000.00		28,000.00	
860.9730.0070	BAN INTEREST	5,492.00	5,492.00	0.00	5,492.00	0.00	5,492.00		5,492.00	
861.9730.0060	B A N PRINCIPAL	27,600.00	27,600.00	0.00	27,600.00	0.00	27,600.00		27,600.00	
861.9730.0070	B A N INTEREST	2,400.00	2,400.00	0.00	2,400.00	0.00	2,400.00		2,400.00	
862.9710.0060	BOND PRINCIPAL	97,304.00	97,304.00	0.00	97,304.00	0.00	97,304.00		97,304.00	
862.9710.0070	BOND INTEREST	57,574.00	57,574.00	28,625.53	28,948.47	0.00	28,948.47		28,948.47	
862.9730.0060	B A N PRINCIPAL	570,200.00	570,200.00	0.00	570,200.00	0.00	570,200.00		570,200.00	
862.9730.0070	B A N INTEREST	103,422.00	103,422.00	0.00	103,422.00	0.00	103,422.00		103,422.00	
863.9710.0060	BOND PRINCIPAL	7,000.00	7,000.00	0.00	7,000.00	0.00	7,000.00		7,000.00	
863.9710.0070	BOND INTEREST	151.00	151.00	0.00	151.00	0.00	151.00		151.00	
863.9730.0060	BAN PRINCIPAL	105,000.00	105,000.00	0.00	105,000.00	0.00	105,000.00		105,000.00	
863.9730.0070	BAN INTEREST	12,849.00	12,849.00	0.00	12,849.00	0.00	12,849.00		12,849.00	
864.9710.0060	BOND PRINCIPAL	18,000.00	18,000.00	0.00	18,000.00	0.00	18,000.00		18,000.00	
864.9710.0070	BOND INTEREST	2,796.00	2,796.00	1,365.63	1,430.37	0.00	1,430.37		1,430.37	
864.9730.0060	BAN PRINCIPAL	20,000.00	20,000.00	0.00	20,000.00	0.00	20,000.00		20,000.00	
864.9730.0070	BAN INTEREST	4,354.00	4,354.00	0.00	4,354.00	0.00	4,354.00		4,354.00	
865.9710.0060	BOND PRINCIPAL	4,078.00	4,078.00	0.00	4,078.00	0.00	4,078.00		4,078.00	
865.9710.0070	BOND INTEREST	1,153.00	1,153.00	554.70	598.30	0.00	598.30		598.30	
866.9710.0060	BOND PRINCIPAL	14,814.00	14,814.00	0.00	14,814.00	0.00	14,814.00		14,814.00	
866.9710.0070 867.9710.0060	BOND INTEREST BOND PRINCIPAL	5,036.00	5,036.00	2,485.40	2,550.60 2,263.00	0.00	2,550.60		2,550.60	
867.9710.0060	BOND PRINCIPAL BOND INTEREST	2,263.00 1,209.00	2,263.00 1,209.00	604.01	2,263.00	0.00	2,263.00 604.99		2,263.00 604.99	
337.3710.0070		1,209.00	1,209.00	004.01	004.99	0.00	004.99		004.99	

	ACCOUNT DESCRIPTION	ORIGINAL	ADJUSTED	YTD ACTUAL		YTD	YTD AVAILABLE	BUDGET	NET BUDGET	BUDGET
868.9710.0060 E	ACCOUNT DESCRIPTION	BUDGET	BUDGET	EXPENDED	UNEXPENDED BALANCE	ENCUMBERED	BALANCE	ADJUSTMENT	BALANCE	REVISION #
	BOND PRINCIPAL	78,000.00	78,000.00	0.00	78,000.00	0.00	78,000.00		78,000.00	
868.9710.0070 E	BOND INTEREST	53,685.00	53,685.00	26,756.22	26,928.78	0.00	26,928.78		26,928.78	
	BAN PRINCIPAL	105,000.00	105,000.00	0.00	105,000.00	0.00	105,000.00		105,000.00	
868.9730.0070 E	BAN INTEREST	16,565.00	16,565.00	0.00	16,565.00	0.00	16,565.00		16,565.00	
869.9710.0060 E	BOND PRINCIPAL	69,599.00	69,599.00	0.00	69,599.00	0.00	69,599.00		69,599.00	
869.9710.0070 E	BOND INTEREST	41,711.00	41,711.00	20,780.16	20,930.84	0.00	20,930.84		20,930.84	
	BAN PRINCIPAL	30,000.00	30,000.00	0.00	30,000.00	0.00	30,000.00		30,000.00	
	BAN INTEREST	8,690.00	8,690.00	0.00	8,690.00	0.00	8,690.00		8,690.00	
	BOND PRINCIPAL	24,701.00	24,701.00	0.00	24,701.00	0.00	24,701.00		24,701.00	
	BOND INTEREST	16,193.00	16,193.00	8,096.10	8,096.90	0.00	8,096.90		8,096.90	
	BAN PRINCIPAL	35,000.00	35,000.00	0.00	35,000.00	0.00	35,000.00		35,000.00	
	BAN INTEREST	8,506.00	8,506.00	0.00	8,506.00	0.00	8,506.00		8,506.00	
	TRANSFER TO 701 FUND	3,500.00	3,500.00	3,500.00	0.00	0.00	0.00		0.00	
	BOND PRINCIPAL BOND INTEREST	6,198.00	6,198.00 4,063.00	0.00 2,031.42	6,198.00 2,031.58	0.00	6,198.00 2,031.58		6,198.00 2,031.58	
	TRANSFER TO 703 FUND	4,063.00 5,500.00	5,500.00	5,500.00	2,031.58	0.00	2,031.58		2,031.58	
	TRANSFER TO 703 FUND	30,000.00	30,000.00	30,000.00	0.00	0.00	0.00		0.00	
	TRANSFER TO 705 FUND	6,200.00	6,200.00	6,200.00	0.00	0.00	0.00		0.00	
	TRANSFER TO 705 FUND	2,800.00	2,800.00	2,800.00	0.00	0.00	0.00		0.00	
	TRANSFER TO 707 FUND	20,850.00	20,850.00	20,850.00	0.00	0.00	0.00		0.00	
	TRANS TO 708 FUND	12,800.00	12,800.00	12,800.00	0.00	0.00	0.00		0.00	
	CONTRACTUAL EXPENSES	7,000.00	7,000.00	6,625.00	375.00	0.00	375.00		375.00	
	SRLF PRINCIPAL	135,000.00	135,000.00	135,000.00	0.00	0.00	0.00		0.00	
	SRLF INTEREST	58,014.00	58,014.00	23,839.38	34,174.62	0.00	34,174.62		34,174.62	
	TRANSFER TO 713 FUND	7,000.00	7,000.00	7,000.00	0.00	0.00	0.00		0.00	
	OTHER OPERATING EXPENSES	1,500.00	1,500.00	0.00	1,500.00	0.00	1,500.00		1,500.00	
882.9901.0099	TRANSFER TO 702 FUND	250,000.00	250,000.00	250,000.00	0.00	0.00	0.00		0.00	
883.9710.0060 E	BOND PRINCIPAL	35,000.00	35,000.00	0.00	35,000.00	0.00	35,000.00		35,000.00	
883.9710.0070 E	BOND INTEREST	13,800.00	13,800.00	6,900.00	6,900.00	0.00	6,900.00		6,900.00	
883.9730.0060 E	BAN PRINCIPAL	15,400.00	15,400.00	0.00	15,400.00	0.00	15,400.00		15,400.00	
883.9730.0070 E	BAN INTEREST	4,300.00	4,300.00	0.00	4,300.00	0.00	4,300.00		4,300.00	
	BOND PRINCIPAL	11,902.00	11,902.00	0.00	11,902.00	0.00	11,902.00		11,902.00	
	BOND INTEREST	3,156.00	3,156.00	1,577.70	1,578.30	0.00	1,578.30		1,578.30	
	BAN PRINCIPAL	45,000.00	45,000.00	0.00	45,000.00	0.00	45,000.00		45,000.00	
	BAN INTEREST	4,942.00	4,942.00	0.00	4,942.00	0.00	4,942.00		4,942.00	
	BOND PRINCIPAL	2,725.00	2,725.00	0.00	2,725.00	0.00	2,725.00		2,725.00	
887.9710.0070 E	BOND INTEREST	1,455.00	1,455.00	727.28	727.72	0.00	727.72		727.72	
	CAPITAL FUNDS									
	PROJECT LABOR OVERTIME	0.00	753.83	2,157.73	(1,403.90)	0.00	(1,403.90)	15,000.00	13,596.10	BR#18
	CONTRACTUAL EXPENDITURES	0.00	3,749.88	4,150.00	(400.12)	4,150.00	(4,550.12)	175,000.00	170,449.88	BR#18
	OTHER PROJECT EXPENDITURE FICA & EMPLOY BENEFIT EXP	0.00 0.00	1,552.08 1,110.68	0.00 148.81	1,552.08 961.87	0.00	1,552.08	8,500.00	10,052.08	BR#18
				0.00		0.00	961.87	1,500.00	2,461.87	BR#18
	OVERTIME CONTRACTUAL EQUIPMENT	0.00	5,731.04 15,000.00	0.00	5,731.04 15,000.00	0.00	5,731.04		5,731.04	
	CONTRACTUAL EQUIPMENT	0.00	130,300.82	11,115.00	119,185.82	204,885.00	(85,699.18)	216,000.00	130,300.82	BR#20
	PROJECT ENGINEERING	0.00	44,821.00	0.00	44,821.00	0.00	44,821.00	210,000.00	44,821.00	DIG#20
	SPECIAL CONSULTING SVCES	0.00	3,960.51	0.00	3,960.51	0.00	3,960.51		3,960.51	
	OTHER PROJECT EXPENDITURE	0.00	379.35	0.00	379.35	0.00	379.35		379.35	
	SOCIAL SECURITY	0.00	404.07	0.00	404.07	0.00	404.07		404.07	
	CONTRACTUAL EXPENDITURES	0.00	20,365.73	0.00	20,365.73	0.00	20,365.73		20,365.73	
	IMPROVEMENT CONTRACTS	0.00	200,000.00	0.00	200,000.00	0.00	200,000.00		200,000.00	
	CONTRACTUAL EXPENDITURES	0.00	17.91	0.00	17.91	0.00	17.91		17.91	
	PROJECT ENGINEERING	0.00	218.50	0.00	218.50	0.00	218.50		218.50	
	CONTRACTED IMPROVEMENTS	0.00	4,522.50	0.00	4,522.50	4,461.50	61.00		61.00	
	CONTRACTED PLAYGROUND IMPROVEM	0.00	100,000.00	0.00	100,000.00	0.00	100,000.00		100,000.00	
910.7140.0047 (CONTRACTED BUILDING IMPROVEMENTS	0.00	5,056.98	0.00	5,056.98	0.00	5,056.98		5,056.98	

		ORIGINAL	ADJUSTED	YTD ACTUAL	UNEXPENDED	YTD	YTD AVAILABLE	BUDGET	NET BUDGET	BUDGET
ACCOUNT #	ACCOUNT DESCRIPTION	BUDGET	BUDGET	EXPENDED	BALANCE	ENCUMBERED	BALANCE	ADJUSTMENT	BALANCE	REVISION #
915.7140.0040	CONTRACTUAL EXPENDITURES	0.00	36.40	0.00	36.40	0.00	36.40		36.40	
915.7140.0045	CONTRACTED IMPROVEMENTS	0.00	21,832.53	0.00	21,832.53	21,832.53	0.00		0.00	
941.7140.0044	ENGINEERING SERVICES	0.00	22,260.24	8,818.76	13,441.48	13,441.48	0.00		0.00	
942.7140.0040	CONTRACTUAL EXPENDITURES	0.00	0.00	0.00	0.00	0.00	0.00	2,500.00	2,500.00	BR#21
942.7140.0044	ENGINEERING SERVICES	0.00	4,700.00	2,200.00	2,500.00	66,900.00	(64,400.00)	70,000.00	5,600.00	BR#21
942.7140.0048	OTHER EXPENDITURES	0.00	0.00	0.00	0.00	0.00	0.00	2,500.00	2,500.00	BR#21
943.7140.0044	ENGINEERING SERVICES	0.00	25,588.52	9,162.16	16,426.36	16,426.36	0.00		0.00	
943.7140.0045	CONTRACT IMPROVEMENTS	0.00	10,270.27	0.00	10,270.27	10,270.27	0.00		0.00	
950.5112.0012	PROJECT OVERTIME	0.00	6,171.60	0.00	6,171.60	0.00	6,171.60	9,000.00	15,171.60	BR#19
950.5112.0045	CONTRACTED PAVING SVCES	0.00	161,473.86	0.00	161,473.86	0.00	161,473.86	725,000.00	886,473.86	BR#19
950.5112.0048	OTHER PROJECT EXPENDITURE	0.00	36,360.47	0.00	36,360.47	0.00	36,360.47	15,000.00	51,360.47	BR#19
950.5112.0082 951.5130.0024	SOCIAL SECURITY BENEFITS PURCHASE OF HWY MACHINERY	0.00 0.00	1,859.10 6,378.17	0.00 0.00	1,859.10 6,378.17	0.00 0.00	1,859.10 6,378.17	1,000.00	2,859.10 6,378.17	BR#19
951.5130.0024	OTHER PROJECT EXPENITURE	0.00	7,453.76	0.00	7,453.76	0.00	7,453.76		7,453.76	
952.5112.0012	OVERTIME	0.00	68.24	0.00	68.24	0.00	68.24		68.24	
952.5112.0012	CONTRACTUAL IMPROVEMENTS	0.00	7,990.45	0.00	7,990.45	0.00	7,990.45		7,990.45	
952.5112.0045	SOCIAL SECURITY	0.00	19.23	0.00	19.23	0.00	19.23		19.23	
955.5112.0012	PROJECT OVERTIME	0.00	30,000.00	0.00	30,000.00	0.00	30,000.00		30,000.00	
955.5112.0040	GENERAL EXPENDITURES	0.00	52,797.96	0.00	52,797.96	0.00	52,797.96		52,797.96	
955.5112.0044	PROJECT ENGINEERING	0.00	212,556.60	0.00	212,556.60	0.00	212,556.60		212,556.60	
955.5112.0045	CONTRACTED PAVING SVCES	0.00	16,995.00	0.00	16,995.00	0.00	16,995.00		16,995.00	
955.5112.0048	OTHER PROJECT EXPENDITURE	0.00	2,394.86	0.00	2,394.86	0.00	2,394.86		2,394.86	
955.5112.0082	SOCIAL SECURITY BENEFITS	0.00	10,000.00	0.00	10,000.00	0.00	10,000.00		10,000.00	
960.8310.0040	CONTRACTUAL EXPENDITURES	0.00	0.00	0.00	0.00	78,585.00	(78,585.00)	78,585.00	0.00	BR#23
960.8310.0044	PROJECT ENGINEERING	0.00	3,415.65	0.00	3,415.65	3,415.65	0.00		0.00	
961.8310.0040	CONTRACTUAL EXPENDITURES	0.00	0.00	0.00	0.00	37,076.00	(37,076.00)	37,076.00	0.00	BR#23
961.8310.0044	PROJECT ENGINEERING	0.00	1,612.24	0.00	1,612.24	1,612.24	0.00		0.00	
962.8310.0040 962.8310.0044	CONTRACTUAL EXPENDITURES	0.00	535.74	228,000.00	(227,464.26)	895,000.00	(1,122,464.26)	1,123,000.00	535.74	BR#23
962.8310.0044 962.8310.0045	PROJECT ENGINEERING CONTRACT IMPROVEMENTS	0.00 0.00	2,938,781.86 2,036,809.63	76,738.14 591,584.47	2,862,043.72 1,445,225.16	2,848,540.07 4,219,554.16	13,503.65 (2,774,329.00)	3,248,400.00	13,503.65 474,071.00	BR#22
962.8310.0048	OTHER PROJECT EXPENSES	0.00	271,230.64	5,783.00	265,447.64	4,219,554.10	265,447.64	5,246,400.00	265,447.64	DR#22
962.8310.0099	TRANS TO DEBT SERVICE	0.00	459.99	0.00	459.99	0.00	459.99		459.99	
963.8310.0040	CONTRACTUAL EXPENDITURES		433.33							
963.8310.0044		0.00	0.00	0.00			(332,400,00)	332,400.00	0.00	BR#23
703.0310.0044	ENGINEERING EXPENSE	0.00 0.00	0.00 6.975.00	0.00 0.00	0.00	332,400.00	(332,400.00) 0.00	332,400.00	0.00 0.00	BR#23
	ENGINEERING EXPENSE CONTRACTUAL EXPENDITURES	0.00	6,975.00	0.00	0.00 6,975.00	332,400.00 6,975.00	0.00	332,400.00	0.00	BR#23
966.8310.0040	ENGINEERING EXPENSE CONTRACTUAL EXPENDITURES OTHER PROJECT EXPENSES				0.00	332,400.00		332,400.00		BR#23
965.8310.0044 966.8310.0040 966.8310.0048 966.8310.0099	CONTRACTUAL EXPENDITURES	0.00 0.00	6,975.00 8,991.05	0.00 0.00	0.00 6,975.00 8,991.05	332,400.00 6,975.00 0.00	0.00 8,991.05	332,400.00	0.00 8,991.05	BR#23
966.8310.0040 966.8310.0048	CONTRACTUAL EXPENDITURES OTHER PROJECT EXPENSES	0.00 0.00 0.00	6,975.00 8,991.05 13,165.00	0.00 0.00 0.00	0.00 6,975.00 8,991.05 13,165.00	332,400.00 6,975.00 0.00 0.00	0.00 8,991.05 13,165.00	332,400.00 520,755.00	0.00 8,991.05 13,165.00	BR#23 BR#23
966.8310.0040 966.8310.0048 966.8310.0099 968.8310.0040	CONTRACTUAL EXPENDITURES OTHER PROJECT EXPENSES TRANSFER TO DEBT FUND	0.00 0.00 0.00 0.00	6,975.00 8,991.05 13,165.00 203.95	0.00 0.00 0.00 0.00	0.00 6,975.00 8,991.05 13,165.00 203.95	332,400.00 6,975.00 0.00 0.00 0.00	0.00 8,991.05 13,165.00 203.95		0.00 8,991.05 13,165.00 203.95	
966.8310.0040 966.8310.0048 966.8310.0099 968.8310.0040 968.8310.0044 968.8310.0048	CONTRACTUAL EXPENDITURES OTHER PROJECT EXPENSES TRANSFER TO DEBT FUND CONTRACTUAL EXPENDITURES PROJECT ENGINEERING OTHER PROJECT EXPENSES	0.00 0.00 0.00 0.00 0.00 0.00 0.00	6,975.00 8,991.05 13,165.00 203.95 950.63 8,778.00 4,466.98	0.00 0.00 0.00 0.00 0.00 0.00 0.00	0.00 6,975.00 8,991.05 13,165.00 203.95 950.63 8,778.00 4,466.98	332,400.00 6,975.00 0.00 0.00 520,755.00 7,805.95 0.00	0.00 8,991.05 13,165.00 203.95 (519,804.37) 972.05 4,466.98		0.00 8,991.05 13,165.00 203.95 950.63 972.05 4,466.98	
966.8310.0040 966.8310.0048 966.8310.0099 968.8310.0040 968.8310.0044 968.8310.0048 969.8310.0040	CONTRACTUAL EXPENDITURES OTHER PROJECT EXPENSES TRANSFER TO DEBT FUND CONTRACTUAL EXPENDITURES PROJECT ENGINEERING OTHER PROJECT EXPENSES CONTRACTUAL EXPENDITURES	0.00 0.00 0.00 0.00 0.00 0.00 0.00	6,975.00 8,991.05 13,165.00 203.95 950.63 8,778.00 4,466.98 2,465.73	0.00 0.00 0.00 0.00 0.00 0.00 0.00	0.00 6,975.00 8,991.05 13,165.00 203.95 950.63 8,778.00 4,466.98 2,465.73	332,400.00 6,975.00 0.00 0.00 520,755.00 7,805.95 0.00 0.00	0.00 8,991.05 13,165.00 203.95 (519,804.37) 972.05 4,466.98 2,465.73		0.00 8,991.05 13,165.00 203.95 950.63 972.05 4,466.98 2,465.73	
966.8310.0040 966.8310.0048 966.8310.0099 968.8310.0040 968.8310.0044 969.8310.0048 969.8310.0040 969.8310.0044	CONTRACTUAL EXPENDITURES OTHER PROJECT EXPENSES TRANSFER TO DEBT FUND CONTRACTUAL EXPENDITURES PROJECT ENGINEERING OTHER PROJECT EXPENSES CONTRACTUAL EXPENDITURES ENGINEERING EXPENSE	0.00 0.00 0.00 0.00 0.00 0.00 0.00 0.0	6,975.00 8,991.05 13,165.00 203.95 950.63 8,778.00 4,466.98 2,465.73 3,590.99	0.00 0.00 0.00 0.00 0.00 0.00 0.00 0.0	0.00 6,975.00 8,991.05 13,165.00 203.95 950.63 8,778.00 4,466.98 2,465.73 3,590.99	332,400.00 6,975.00 0.00 0.00 520,755.00 7,805.95 0.00 0.00 1,600.00	0.00 8,991.05 13,165.00 203.95 (519,804.37) 972.05 4,466.98 2,465.73 1,990.99		0.00 8,991.05 13,165.00 203.95 950.63 972.05 4,466.98 2,465.73 1,990.99	
966.8310.0040 966.8310.0048 966.8310.0099 968.8310.0044 968.8310.0044 969.8310.0040 969.8310.0044 969.8310.0045	CONTRACTUAL EXPENDITURES OTHER PROJECT EXPENSES TRANSFER TO DEBT FUND CONTRACTUAL EXPENDITURES PROJECT ENGINEERING OTHER PROJECT EXPENSES CONTRACTUAL EXPENDITURES ENGINEERING EXPENSE CONTRACT IMPROVEMENTS	0.00 0.00 0.00 0.00 0.00 0.00 0.00 0.0	6,975.00 8,991.05 13,165.00 203.95 950.63 8,778.00 4,466.98 2,465.73 3,590.99 92.50	0.00 0.00 0.00 0.00 0.00 0.00 0.00 0.0	0.00 6,975.00 8,991.05 13,165.00 203.95 950.63 8,778.00 4,466.98 2,465.73 3,590.99 92.50	332,400.00 6,975.00 0.00 0.00 520,755.00 7,805.95 0.000 0.000 1,600.00	0.00 8,991.05 13,165.00 203.95 (519,804.37) 972.05 4,466.98 2,465.73 1,990.99 92.50		0.00 8,991.05 13,165.00 203.95 950.63 972.05 4,466.98 2,465.73 1,990.99 92.50	
966.8310.0040 966.8310.0048 966.8310.0099 968.8310.0044 968.8310.0044 969.8310.0044 969.8310.0044 969.8310.0045 969.8310.0048	CONTRACTUAL EXPENDITURES OTHER PROJECT EXPENSES TRANSFER TO DEBT FUND CONTRACTUAL EXPENDITURES PROJECT ENGINEERING OTHER PROJECT EXPENSES CONTRACTUAL EXPENDITURES ENGINEERING EXPENSE CONTRACT IMPROVEMENTS OTHER PROJECT EXPENSES	0.00 0.00 0.00 0.00 0.00 0.00 0.00 0.0	6,975.00 8,991.05 13,165.00 203.95 950.63 8,778.00 4,466.98 2,465.73 3,590.99 92.50 1,540.71	0.00 0.00 0.00 0.00 0.00 0.00 0.00 0.0	0.00 6,975.00 8,991.05 13,165.00 203.95 950.63 8,778.00 4,466.98 2,465.73 3,590.99 92.50 1,540.71	332,400.00 6,975.00 0.00 0.00 520,755.00 7,805.95 0.00 0.00 1,600.00 0.00 0.00	0.00 8,991.05 13,165.00 203.95 (519,804.37) 972.05 4,466.98 2,465.73 1,990.99 92.50 1,540.71		0.00 8,991.05 13,165.00 203.95 950.63 972.05 4,466.98 2,465.73 1,990.99 92.50 1,540.71	
966.8310.0040 966.8310.0048 966.8310.0099 968.8310.0044 968.8310.0044 969.8310.0044 969.8310.0045 969.8310.0045 969.8310.0048	CONTRACTUAL EXPENDITURES OTHER PROJECT EXPENSES TRANSFER TO DEBT FUND CONTRACTUAL EXPENDITURES PROJECT ENGINEERING OTHER PROJECT EXPENSES CONTRACTUAL EXPENDITURES ENGINEERING EXPENSE CONTRACT IMPROVEMENTS OTHER PROJECT EXPENSES CONTRACTUAL EXPENDITURES	0.00 0.00 0.00 0.00 0.00 0.00 0.00 0.0	6,975.00 8,991.05 13,165.00 203.95 950.63 8,778.00 4,466.98 2,465.73 3,590.99 92.50 1,540.71 945,000.00	0.00 0.00 0.00 0.00 0.00 0.00 0.00 0.0	0.00 6,975.00 8,991.05 13,165.00 203.95 950.63 8,778.00 4,466.98 2,465.73 3,590.99 92.50 1,540.71 945,000.00	332,400.00 6,975.00 0.00 0.00 520,755.00 7,805.95 0.00 1,600.00 1,600.00 0.00 0.00	0.00 8,991.05 13,165.00 203.95 (519,804.37) 972.05 4,466.98 2,465.73 1,990.99 92.50 1,540.71 945,000.00		0.00 8,991.05 13,165.00 203.95 970.05 4,466.98 2,465.73 1,990.99 92.50 1,540.71 945,000.00	
966.8310.0040 966.8310.0048 968.8310.0049 968.8310.0040 968.8310.0044 969.8310.0044 969.8310.0044 969.8310.0044 969.8310.0045 969.8310.0048 971.8130.0040	CONTRACTUAL EXPENDITURES OTHER PROJECT EXPENSES TRANSFER TO DEBT FUND CONTRACTUAL EXPENDITURES PROJECT ENGINEERING OTHER PROJECT EXPENSES CONTRACTUAL EXPENDITURES ENGINEERING EXPENSE CONTRACT IMPROVEMENTS OTHER PROJECT EXPENSES CONTRACTUAL EXPENDITURES PROJECT ENGINEERING	0.00 0.00 0.00 0.00 0.00 0.00 0.00 0.0	6,975.00 8,991.05 13,165.00 203.95 950.63 8,778.00 4,466.98 2,465.73 3,590.99 92.50 1,540.71 945,000.00 187,180.42	0.00 0.00 0.00 0.00 0.00 0.00 0.00 0.0	0.00 6,975.00 8,991.05 13,165.00 203.95 950.63 8,778.00 4,466.98 2,465.73 3,590.99 92.50 1,540.71 945,000.00 187,180.42	332,400.00 6,975.00 0.00 0.00 520,755.00 7,805.95 0.00 1,600.00 1,600.00 0.000 0.000	0.00 8,991.05 13,165.00 203.95 (519,804.37) 972.05 4,466.98 2,465.73 1,990.99 92.50 1,540.71 945,000.00		0.00 8,991.05 13,165.00 203.95 950.63 972.05 4,466.98 2,465.73 1,990.99 92.50 1,540.71 945,000.00 187,180.42	
966.8310.0040 966.8310.0048 966.8310.0049 968.8310.0044 968.8310.0044 969.8310.0044 969.8310.0044 969.8310.0045 971.8130.0044 971.8130.0045	CONTRACTUAL EXPENDITURES OTHER PROJECT EXPENSES TRANSFER TO DEBT FUND CONTRACTUAL EXPENDITURES PROJECT ENGINEERING OTHER PROJECT EXPENSES CONTRACTUAL EXPENDITURES ENGINEERING EXPENSE CONTRACT IMPROVEMENTS OTHER PROJECT EXPENSES CONTRACTUAL EXPENDITURES PROJECT ENGINEERING CONTRACT IMPROVEMENTS	0.00 0.00 0.00 0.00 0.00 0.00 0.00 0.0	6,975.00 8,991.05 13,165.00 203.95 950.63 8,778.00 4,466.98 2,465.73 3,590.99 92.50 1,540.71 945,000.00 187,180.42 119,888.33	0.00 0.00 0.00 0.00 0.00 0.00 0.00 0.0	0.00 6,975.00 8,991.05 13,165.00 203.95 950.63 8,778.00 4,466.98 2,465.73 3,590.99 92.50 1,540.71 945,000.00 187,180.42 119,888.33	332,400.00 6,975.00 0.00 0.00 520,755.00 7,805.95 0.00 1,600.00 1,600.00 0.00 0.00 0.000 0.000	0.00 8,991.05 13,165.00 203.95 (519,804.37) 972.05 4,466.98 2,465.73 1,990.99 92.50 1,540.71 945,000.00 187,180.42 119,888.33		0.00 8,991.05 13,165.00 203.95 950.63 972.05 4,466.98 2,465.73 1,990.99 92.50 1,540.71 945,000.00 187,180.42 119,888.33	
966.8310.0040 966.8310.0048 966.8310.0049 968.8310.0040 968.8310.0048 969.8310.0044 969.8310.0044 969.8310.0048 971.8130.0044 971.8130.0044 971.8130.0048	CONTRACTUAL EXPENDITURES OTHER PROJECT EXPENSES TRANSFER TO DEBT FUND CONTRACTUAL EXPENDITURES PROJECT ENGINEERING OTHER PROJECT EXPENSES CONTRACTUAL EXPENDITURES ENGINEERING EXPENSE CONTRACT IMPROVEMENTS OTHER PROJECT EXPENSES CONTRACT IMPROVEMENTS OTHER PROJECT ENGINEERING CONTRACT IMPROVEMENTS OTHER PROJECT EXPENSES	0.00 0.00 0.00 0.00 0.00 0.00 0.00 0.0	6,975.00 8,991.05 13,165.00 203.95 950.63 8,778.00 4,466.98 2,465.73 3,590.99 92.50 1,540.71 945,000.00 187,180.42 119,888.33 90,726.38	0.00 0.00 0.00 0.00 0.00 0.00 0.00 0.0	0.00 6,975.00 8,991.05 13,165.00 203.95 950.63 8,778.00 4,466.98 2,465.73 3,590.99 92.50 1,540.71 945,000.00 187,180.42 119,888.33 90,726.38	332,400.00 6,975.00 0.00 0.00 520,755.00 7,805.95 0.00 1,600.00 0.00 0.00 0.00 0.00 0.00 0.00	0.00 8,991.05 13,165.00 203.95 (519,804.37) 972.05 4,466.98 2,465.73 1,990.99 92.50 1,540.71 945,000.00 187,180.42 119,888.33 90,726.38		0.00 8,991.05 13,165.00 203.95 950.63 972.05 4,466.98 2,465.73 1,990.99 92.50 1,540.71 945,000.00 187,180.42 119,888.33 90,726.38	
966.8310.0040 966.8310.0048 966.8310.0049 968.8310.0040 968.8310.0044 969.8310.0048 969.8310.0040 969.8310.0044 969.8310.0044 971.8130.0044 971.8130.0044 971.8130.0045 971.8130.0044	CONTRACTUAL EXPENDITURES OTHER PROJECT EXPENSES TRANSFER TO DEBT FUND CONTRACTUAL EXPENDITURES PROJECT ENGINEERING OTHER PROJECT EXPENSES CONTRACTUAL EXPENDITURES ENGINEERING EXPENSE CONTRACT IMPROVEMENTS OTHER PROJECT EXPENSES CONTRACTUAL EXPENDITURES PROJECT ENGINEERING CONTRACT IMPROVEMENTS OTHER PROJECT EXPENSES PROJECT ENGINEERING	0.00 0.00 0.00 0.00 0.00 0.00 0.00 0.0	6,975.00 8,991.05 13,165.00 203.95 950.63 8,778.00 4,466.98 2,465.73 3,590.99 92.50 1,540.71 945,000.00 187,180.42 119,888.33 90,726.38	0.00 0.00 0.00 0.00 0.00 0.00 0.00 0.0	0.00 6,975.00 8,991.05 13,165.00 203.95 950.63 8,778.00 4,466.98 2,465.73 3,590.99 92.50 1,540.71 945,000.00 187,180.42 119,888.33 90,726.38	332,400.00 6,975.00 0.00 0.00 520,755.00 7,805.95 0.00 0.00 1,600.00 0.00 0.00 0.00 0.00 0.00 0.00 0.00 0.00 0.00	0.00 8,991.05 13,165.00 203.95 (519,804.37) 972.05 4,466.98 2,465.73 1,990.99 92.50 1,540.71 945,000.00 187,180.42 119,888.33 90,726.38		0.00 8,991.05 13,165.00 203.95 950.63 972.05 4,466.98 2,465.73 1,990.99 92.50 1,540.71 945,000.00 187,180.42 119,888.33 90,726.38 7,723.61	
966.8310.0040 966.8310.0048 966.8310.0049 968.8310.0040 968.8310.0044 969.8310.0044 969.8310.0045 969.8310.0045 969.8310.0048 971.8130.0044 971.8130.0045 971.8130.0044 973.8130.0045	CONTRACTUAL EXPENDITURES OTHER PROJECT EXPENSES TRANSFER TO DEBT FUND CONTRACTUAL EXPENDITURES PROJECT ENGINEERING OTHER PROJECT EXPENSES CONTRACTUAL EXPENDITURES ENGINEERING EXPENSE CONTRACT IMPROVEMENTS OTHER PROJECT EXPENSES CONTRACT IMPROVEMENTS OTHER PROJECT EXPENSES PROJECT ENGINEERING CONTRACT IMPROVEMENTS	0.00 0.00 0.00 0.00 0.00 0.00 0.00 0.0	6,975.00 8,991.05 13,165.00 203.95 950.63 8,778.00 4,466.98 2,465.73 3,590.99 92.50 1,540.71 945,000.00 187,180.42 119,888.33 90,726.38 7,723.61	0.00 0.00 0.00 0.00 0.00 0.00 0.00 0.0	0.00 6,975.00 8,991.05 13,165.00 203.95 950.63 8,778.00 4,466.98 2,465.73 3,990.99 92.50 1,540.71 945,000.00 187,180.42 119,888.33 90,726.38 7,723.61 103,168.56	332,400.00 6,975.00 0.00 0.00 520,755.00 7,805.95 0.00 1,600.00 1,600.00 0.00 0.00 0.00 0.00 0.00 0.00 0.00 0.00 0.00 0.00 0.00 0.00 0.00	0.00 8,991.05 13,165.00 203.95 (519,804.37) 972.05 4,466.98 2,465.73 1,990.99 92.50 1,540.71 945,000.00 187,180.42 119,888.33 90,726.38 7,723.61 103,168.56		0.00 8,991.05 13,165.00 203.95 950.63 972.05 4,466.98 2,465.73 1,990.99 92.50 1,540.71 945,000.00 187,180.42 119,888.33 90,726.38 7,723.61 103,168.56	
966.8310.0040 966.8310.0048 966.8310.0049 968.8310.0040 968.8310.0044 969.8310.0044 969.8310.0044 969.8310.0044 969.8310.0044 971.8130.0044 971.8130.0044 973.8130.0045 973.8130.0048	CONTRACTUAL EXPENDITURES OTHER PROJECT EXPENSES TRANSFER TO DEBT FUND CONTRACTUAL EXPENDITURES PROJECT ENGINEERING OTHER PROJECT EXPENSES CONTRACTUAL EXPENDITURES ENGINEERING EXPENSE CONTRACT IMPROVEMENTS OTHER PROJECT EXPENSES CONTRACT IMPROVEMENTS OTHER PROJECT EXPENSES PROJECT ENGINEERING CONTRACT IMPROVEMENTS OTHER PROJECT EXPENSES PROJECT ENGINEERING CONTRACT IMPROVEMENTS OTHER PROJECT EXPENSES	0.00 0.00 0.00 0.00 0.00 0.00 0.00 0.0	6,975.00 8,991.05 13,165.00 203.95 950.63 8,778.00 4,466.98 2,465.73 3,590.99 92.50 1,540.71 945,000.00 187,180.42 119,888.33 90,726.38 7,723.61 103,168.56 28,655.24	0.00 0.00 0.00 0.00 0.00 0.00 0.00 0.0	0.00 6,975.00 8,991.05 13,165.00 203.95 950.63 8,778.00 4,466.98 2,465.73 3,590.99 92.50 1,540.71 945,000.00 187,180.42 119,888.33 90,726.38 7,723.61 103,168.56 28,655.24	332,400.00 6,975.00 0.00 0.00 520,755.00 1,600.00 1,600.00 0.00	0.00 8,991.05 13,165.00 203.95 (519,804.37) 972.05 4,466.98 2,465.73 1,990.99 92.50 1,540.71 945,000.00 187,180.42 119,888.33 90,726.38 7,723.61 103,168.56		0.00 8,991.05 13,165.00 203.95 950.63 972.05 4,466.98 2,465.73 1,990.99 92.50 1,540.71 945,000.00 187,180.42 119,888.33 90,726.38 7,723.61 103,168.56 28,655.24	
966.8310.0040 966.8310.0048 968.8310.0049 968.8310.0040 968.8310.0044 969.8310.0044 969.8310.0044 969.8310.0044 969.8310.0045 971.8130.0044 971.8130.0044 971.8130.0044 973.8130.0045 973.8130.0048	CONTRACTUAL EXPENDITURES OTHER PROJECT EXPENSES TRANSFER TO DEBT FUND CONTRACTUAL EXPENDITURES PROJECT ENGINEERING OTHER PROJECT EXPENSES CONTRACTUAL EXPENDITURES ENGINEERING EXPENSE CONTRACT IMPROVEMENTS OTHER PROJECT EXPENSES CONTRACT IMPROVEMENTS OTHER PROJECT EXPENSES PROJECT ENGINEERING CONTRACT IMPROVEMENTS	0.00 0.00 0.00 0.00 0.00 0.00 0.00 0.0	6,975.00 8,991.05 13,165.00 203.95 950.63 8,778.00 4,466.98 2,465.73 3,590.99 92.50 1,540.71 945,000.00 187,180.42 119,888.33 90,726.38 7,723.61 103,168.56 28,655.24 1,450.53	0.00 0.00 0.00 0.00 0.00 0.00 0.00 0.0	0.00 6,975.00 8,991.05 13,165.00 203.95 950.63 8,778.00 4,466.98 2,465.73 3,590.99 92.50 1,540.71 945,000.00 187,180.42 119,888.33 90,726.38 7,723.61 103,168.56 28,655.24 1,450.53	332,400.00 6,975.00 0.00 0.00 520,755.00 7,805.95 0.00 1,600.00 1,600.00 0.00 0.00 0.00 0.00 0.00 0.00 0.00 0.00 0.00 0.00 0.00 0.00 0.00	0.00 8,991.05 13,165.00 203.95 (519,804.37) 972.05 2,465.73 1,990.99 92.50 1,540.71 945,000.00 187,180.42 119,888.33 90,726.38 7,723.61 103,168.56 28,655.24 1,450.53		0.00 8,991.05 13,165.00 203.95 950.63 972.05 4,466.98 2,465.73 1,990.99 92.50 1,540.71 945,000.00 187,180.42 119,888.33 90,726.38 7,723.61 103,168.56	
966.8310.0040 966.8310.0048 966.8310.0049 968.8310.0044 968.8310.0044 969.8310.0044 969.8310.0044 969.8310.0045 971.8130.0044 971.8130.0044 971.8130.0044 973.8130.0044 973.8130.0045 973.8130.0044 977.8130.0040 977.8130.0040	CONTRACTUAL EXPENDITURES OTHER PROJECT EXPENSES TRANSFER TO DEBT FUND CONTRACTUAL EXPENDITURES PROJECT ENGINEERING OTHER PROJECT EXPENSES CONTRACTUAL EXPENDITURES ENGINEERING EXPENSE CONTRACT IMPROVEMENTS OTHER PROJECT EXPENSES CONTRACT IMPROVEMENTS OTHER PROJECT EXPENSES PROJECT ENGINEERING CONTRACT IMPROVEMENTS OTHER PROJECT EXPENSES PROJECT ENGINEERING CONTRACT IMPROVEMENTS OTHER PROJECT EXPENSES CONTRACT IMPROVEMENTS OTHER PROJECT EXPENSES CONTRACT IMPROVEMENTS	0.00 0.00 0.00 0.00 0.00 0.00 0.00 0.0	6,975.00 8,991.05 13,165.00 203.95 950.63 8,778.00 4,466.98 2,465.73 3,590.99 92.50 1,540.71 945,000.00 187,180.42 119,888.33 90,726.38 7,723.61 103,168.56 28,655.24	0.00 0.00 0.00 0.00 0.00 0.00 0.00 0.0	0.00 6,975.00 8,991.05 13,165.00 203.95 950.63 8,778.00 4,466.98 2,465.73 3,590.99 92.50 1,540.71 945,000.00 187,180.42 119,888.33 90,726.38 7,723.61 103,168.56 28,655.24	332,400.00 6,975.00 0.00 0.00 520,755.00 7,805.95 0.00 1,600.00 0.000 0.0000 0.0000 0.0000 0.0000 0.0000 0.0000 0.0000 0.0000 0.0000 0.0000 0.0000 0.0000 0.00000 0.0000 0.00000 0.00000 0.00000 0.00000 0.0000000 0.00000000	0.00 8,991.05 13,165.00 203.95 (519,804.37) 972.05 4,466.98 2,465.73 1,990.99 92.50 1,540.71 945,000.00 187,180.42 119,888.33 90,726.38 7,723.61 103,168.56		0.00 8,991.05 13,165.00 203.95 950.63 972.05 4,466.98 2,465.73 1,990.99 92.50 1,540.71 945,000.00 187,180.42 119,888.33 90,726.38 7,723.61 103,168.56 28,655.24 1,450.53	
966.8310.0040 966.8310.0048 966.8310.0049 968.8310.0044 968.8310.0044 969.8310.0044 969.8310.0044 969.8310.0045 971.8130.0044 971.8130.0045	CONTRACTUAL EXPENDITURES OTHER PROJECT EXPENSES TRANSFER TO DEBT FUND CONTRACTUAL EXPENDITURES PROJECT ENGINEERING OTHER PROJECT EXPENSES CONTRACTUAL EXPENDITURES ENGINEERING EXPENSE CONTRACT IMPROVEMENTS OTHER PROJECT EXPENSES CONTRACTUAL EXPENDITURES PROJECT ENGINEERING CONTRACT IMPROVEMENTS OTHER PROJECT EXPENSES PROJECT ENGINEERING CONTRACT IMPROVEMENTS OTHER PROJECT EXPENSES PROJECT ENGINEERING CONTRACT IMPROVEMENTS OTHER PROJECT EXPENSES CONTRACTUAL EXPENDITURES UPGRADE ENGINEERING	0.00 0.00 0.00 0.00 0.00 0.00 0.00 0.0	6,975.00 8,991.05 13,165.00 203.95 950.63 8,778.00 4,466.98 2,465.73 3,590.99 92.50 1,540.71 945,000.00 187,180.42 119,888.33 90,726.38 7,723.61 103,168.56 28,655.24 1,450.53 4,443.10	0.00 0.00 0.00 0.00 0.00 0.00 0.00 0.0	0.00 6,975.00 8,991.05 13,165.00 203.95 8,778.00 4,466.98 2,465.73 3,590.99 92.50 1,540.71 945,000.00 187,180.42 119,888.33 90,726.38 7,723.61 103,168.56 28,655.24 1,450.53 4,443.10	332,400.00 6,975.00 0.00 0.00 520,755.00 0.00 1,600.00 1,600.00 0.00	0.00 8,991.05 13,165.00 203.95 (519,804.37) 972.05 4,466.98 2,465.73 1,990.99 92.50 1,540.71 945,000.00 187,180.42 119,888.33 90,726.38 7,723.61 103,168.56 28,655.24 1,450.53		0.00 8,991.05 13,165.00 203.95 950.63 972.05 4,466.98 2,465.73 1,990.99 92.50 1,540.71 945,000.00 187,180.42 119,888.33 90,726.38 7,723.61 103,168.56 28,655.24 1,450.53 4,443.10	

		ORIGINAL	ADJUSTED	YTD ACTUAL	UNEXPENDED	YTD	YTD AVAILABLE	BUDGET	NET BUDGET	BUDGET
ACCOUNT #	ACCOUNT DESCRIPTION	BUDGET	BUDGET	EXPENDED	BALANCE	ENCUMBERED	BALANCE	ADJUSTMENT	BALANCE	REVISION #
983.8310.0040	CONTRACTUAL EXPENDITURES	0.00	0.00	0.00	0.00	51,584.00	(51,584.00)	51,584.00	0.00	BR#23
983.8310.0044	PROJECT ENGINEERING	0.00	2,241.16	0.00	2,241.16	2,241.16	0.00		0.00	
984.8310.0040	CONTRACTUAL EXPENDITURES	0.00	0.00	78,356.00	(78,356.00)	403,094.00	(481,450.00)	481,450.00	0.00	BR#23
984.8310.0044	PROJECT ENGINEERING	0.00	18,586.50	8,680.00	9,906.50	9,906.50	0.00		0.00	
989.8310.0020	EQUIPMENT	0.00	628,462.01	0.00	628,462.01	0.00	628,462.01		628,462.01	
989.8310.0040	CONTRACTUAL EXPENDITURES	0.00	24,542.00	11,352.00	13,190.00	0.00	13,190.00		13,190.00	
989.8310.0045	CONTRACT IMPROVEMENTS	0.00	619,806.20	20,010.20	599,796.00	0.00	599,796.00		599,796.00	
989.8310.0048	OTHER PROJECT EXPENSES	0.00	261,710.12	0.00	261,710.12	0.00	261,710.12		261,710.12	
565.6510.0048		0.00	201,710.12	0.00	201,710.12	0.00	201,710.12		201,710.12	

Richard J.Franzetti, P.E. Town Engineer



WS6/8/2022 Agenda Item #3

(845) 628-1500 (845) 628-2087 Fax (845) 628-7085

Office of the Town Engineer 60 McAlpin Avenue Mahopac, New York 10541

MEMORANDUM

To: Carmel Town Board

From: Richard J. Franzetti P.E. Town Engineer

Date: May 5, 2020

Re: CSD#2 Comminutor at Hughson Rd South Pump Station

Inframark the operator for Carmel Sewer District #2 (CSD#2), has alerted the Engineering Department (Department) that the comminutor (sewage grinder) used at the Hughson Road pump station south is towards it useful life and replacement parts are no longer available.

Inframark requested and received the following quote (attached) for replacing this unit from JWC Environmental in the amount of \$25,871.50

Inframark has estimated the age of equipment to be replaced / repaired: 13 years and the expected life expectancy of new equipment / repair: 8-10 years

Inframark has advised this Department that the system to be installed are only provided by JWC Environmental This Department therefore considers this particular manufacturer to be a sole source. Inframark will install the unit at a cost of \$2,800.00.

This is a regulatory compliance issue as a blockage could occur if the comminutor fails which would potentially cause a raw wastewater overflow. Which would put the Town of Carmel in violation of our State Pollution Discharge Elimination System (SPDES) Permit.

There are sufficient funds in budget for this work as provided in the attached

This Department requests that the Town Board authorize the purchase of the comminutor, from JWC Environmental at a cost of \$25,871.50 and the installation from Inframark at a cost not to exceed \$2,800.00.

This Department respectfully requests that this matter be placed on the next Town Board work session.



TOWN OF CARMEL

ENGINEERING REQUEST FOR PURCHASE OR REPAIR District: CSD 2 2 Renwick Street Newburgh, NY 12550 United States

Inframark, LLC

T: +1 845 228 0460 www.Inframark.com

Date of Request: 05-25-2022

Item requested: Replacement grinder for Hughson S. Pump Station – Request for Town Board Authorizing Resolution.

Purpose of item: Grinder (muffin monster) grinds up larger items entering the plant. Not an emergency, however the risk for potential pump failures will go up the longer we wait.

Estimated age of equipment to be replaced / repaired: approx. 13 years

Estimated life expectancy of new equipment / repair: approx. 8-10 years

Labor cost for installation and/or repair: Approx. 8 hours for 2 Mechanics (approx.. \$2,720.00)

Vendor #1: JWC Environmental Vendor #2: Sole Supplier Vendor #3: Cost: \$25,871.50 Cost: Cost:



Customer:

Town of Carmel WWTP #2 11 Old Route 6 Carmel, NY 10512 US - UNITED STATES Quote Number:65884Quote Date:05/20/2022Terms:NET 30 DAYSPricing:Valid 60 DaysFOB:OriginLead Time:3-4 Weeks ARO / Shipping &
Handling IncludedGrinder Serial #:G002633-2-1Ticket #:CAS-110076-Y6T1

Project: Town of Carmel WWTP #2

All orders will be billed the applicable sales tax, based on the "ship to address", unless a valid tax exemption certificate is provided prior to shipment.

Part Number	Description	Qty	Unit Price	Extended Price
EVAL_CA	30002-0032 Eval Upgrade G002633-2-1	1	\$0.00	\$0.00
30005-0032	30005-0032-DI Muffin Monster Upgrade 11T Cam Cutters 1:1 Stack Hardened Alloy STL Buna N Elastomers Cork & Rubber Gaskets Delta P Side Rails Motor Type: Electric New 3HP/208V TENV XP IMM Motor, 40ft Sow Cable New 29:1 Reducer New Spool Paint Epoxy Green Grinder SN: TBD	1	\$24,989.50	\$24,989.50
MANUALS	O&M MANUALS	2	\$0.00	\$0.00
Shipping	Shipping & Handling	1	\$882.00	\$882.00
	Please verify serial number is correct.		Sub Total Tax	\$25,871.50
			Total	\$25,871.50

Notes:

- 1. Please fax or mail a Purchase Order for the total amount and we can process your order. Please include the following: Bill to Address, Ship to Address, and sales tax exemption certificate.
- 2. Reference the JWC quote number on your purchase order..
- 3. Availability of parts are subject to change at any time.
- 4. 20% restocking fee on all returns.
- 5. Sales tax is not included in price.



6. JWCE standard one year warranty included except for older models i.e. GTS, MS and SPF models.7. Subject to attached JWC Environmental Standard Terms and Conditions of Sale.

Thank-You for your Business!

JWC Environmental Inc Jorge Gasca Customer Service



Please provide the following information. Failure to do so may del	ay processing of order.	Quote #: 65884
Bill To Name & Address:	Ship To Name & Address:	
Email Address:		
PO#	Payment terms: Net 30	FOB: Origin
Preferred Shipping Method (Required to Process Your Order	r):	
Prepay & Add to Invoice		
Collect Account #:	Carrier:	
JWCE will add shipping and handling charges to invoices unless	otherwise specified.	

Credit cards:

I authorize JWCE to process this order on my credit card and add shipping and handling charges. Credit card orders are processed after order ships. You will be contacted by JWC Accounting for payment.

Please fax or email your PO and most recent tax certificate to: Fax (714) 549-4007 Email servicesales@jwce.com

Signature: _____

Date:	



JWC ENVIRONMENTAL TERMS AND CONDITIONS OF SALE

Unless otherwise specifically agreed to in writing by the buyer ("Buyer") of the products and or related services purchased hereunder (the "Products") and JWC Environmental (the "Seller"), the sale of the Products is made only upon the following terms and conditions. Whether these terms are included in an offer or an acceptance by Seller, such offer or acceptance is conditioned on Buyer's assent to these terms. Seller rejects all additional, conditional and different terms in Buyer's form or documents.

PAYMENT TERMS

Subject to any contrary terms set forth in our price quotation, order acceptance or invoice the full net amount of each invoice is due and payable in cash within 30 days from the date of the invoice. If any payment is not received within such 30-day period, Buyer shall pay Seller the lesser of 1 % per month or the maximum legal rate on all amounts not received by the due date of the invoice, from the 31st day after the date of invoice until said invoice and charges are paid in full. Unless Sellers documents provide otherwise, freight, storage, insurance and all taxes, duties or other governmental charges related to the Products shall be paid by the Buyer. If Seller is required to pay any such charges, Buyer shall immediately reimburse Seller for said charges. In all cases, regardless of partial payment, title to the Products shall remain the Sellers until payment for the Products has been made in full. All orders are subject to credit approval by Seller. All offers by Seller and/or acceptance of Buyer's order shall be nullified by any failure of Buyer to obtain credit approval. Furthermore, Buyer shall not assert any claim against Seller due to Buyer's inability to obtain credit approval. Irrevocable Letter of Credit from Buyer in form and term acceptable to Seller is required for Product orders delivered outside the United States of America

DELIVERY

Unless otherwise provided in our price quotation, delivery of the Products shall be made F.O.B. place of manufacture. Any shipment, delivery, installation or service dates quoted by the Seller are estimated and the Seller shall be obligated only to use reasonable efforts to meet such dates. The Seller shall in no event be liable for any delays in delivery or failure to give notice of delay or for any other failure to perform hereunder due to causes beyond the reasonable control of the Seller. Such causes shall include, but not be limited to, acts of God, the elements, acts or omissions of manufacturers or suppliers of the Products or parts thereof, acts or onissions of Buyer or civil and military authorities, fires, labor disputes or any other inability to obtain the Products, parts thereof, or necessary power, labor, materials or supplies. The Seller will be entitled to refuse to make, or to delay, any shipments of the Products if Buyer shall fail to pay when due any amount owed by it to the Seller, whether under this or any other contract between the Seller and Buyer. Any claims for shortages must be made to the Company in writing within five calendar days from the delivery date and disposition of the claim is solely subject to Sellers determination

PRICES

Prices of the Seller's Products are subject to change without notice. Quotations are conditioned upon acceptance within 30 days unless otherwise stated and are subject to correction for errors and/or omissions. Prices include charges for regular packaging but, unless expressly stated, do not include charges for special requirements of government or other purchaser. Prices are subject to adjustment should Buyer place an order past the validity period of the quotation or delay delivery of Products beyond the quoted lead time for any reason.

RETURNS

No Products may be returned for cash. No Product may be returned for credit after delivery to Buyer without Buyer first receiving written permission from the Seller. Buyer must make a request for return of Product in writing to Seller at its place of business in Costa Mesa, California. A return material authorization number must be issued by the Seller to the Buyer before a Product may be returned. Permission to return Product to Seller by Buyer is solely and exclusively the Sellers. Product to Seller at Buyers expense, including packaging, insurance, transportation and any governmental fees. Any credit for Product to the Inspection of and acceptance of the Product by the Seller and is at the sole discretion of the Seller.

LIMITED WARRANTY

Subject to the terms and conditions hereof, the Seller warrants until one year after commissioning (written notification to Seller by Buyer required) of the Product or until 18 months after delivery of such Product to Buyer, whichever is earlier, that each Product will be free of defects in material and workmanship. If (a) the Seller receives written notification of such defect during the warranty period and the defective Products use is discontinued promptly upon discovery of alleged defect, and (b) if the owner ("Owner") forwards the Product to the Seller's nearest service/repair facility, transportation and related insurance charges prepaid. The Seller will cause any Products whose defect is covered under this warranty to either be replaced or be repaired at no cost to the Owner. The foregoing warranty does not cover repairs required due to repair or alteration other than by the Seller's personnel, accident, neglect, misuse, transportation or causes other than ordinary use and maintenance in accordance with the Seller's instructions and specifications. In addition, the foregoing warranty does not cover any Products, or components thereof, which are not directly manufactured by the Seller. To the extent a warranty for repair or replacement of such Products or components not manufactured directly by the Seller is available to Buyer under agreements of the Seller will is vendors; the Seller will make such warranties available to Buyer. Costs of transportation of any covered defective item to and from the nearest service/repair center and related insurance will be paid or reimbursed by Buyer. Any replaced Products will become the property of the Seller. Any replacement Products will be warranty period and not beyond that term.

DISCLAIMER OF WARRANTIES AND LIMITATIONS OF LIABILITIES

THE SELLER'S FOREGOING LIMITED WARRANTY IS THE EXCLUSIVE AND ONLY WARRANTY WITH RESPECT TO THE PRODUCTS AND SHALL BE IN LIEU OF ALL OTHER WARRANTIES (OTHER THAN THE WARRANTY OF TITLE), EXPRESS, STATUTORY OR IMPLIED, INCLUDING, BUT NOT LIMITED TO, ANY IMPLIED WARRANTIES OF MERCHANTABILITY OR FITNESS FOR A PARTICULAR PURPOSE AND ANY STATEMENTS MADE BY EMPLOYEES, AGENTS OF THE SELLER OR OTHERS REGARDING THE PRODUCTS. THE OBLIGATIONS OF THE SELLER UNDER THE FOREGOING WARRANTY SHALL BE FULLY SATISFIED BY THE REPAIR OR THE REPLACEMENT OF THE DEFECTIVE PRODUCT OR PART, AS PROVIDED ABOVE. IN NO EVENT SHALL THE SELLER BE LIABLE FOR LOST PROFITS OR OTHER SPECIAL, INDIRECT OR CONSEQUENTIAL DAMAGES, EVEN IF THE SELLER HAS BEEN ADVISED OF THE POSSIBILITY OF SUCH DAMAGES. THE TOTAL LIABILITY OF THE SELLER TO BUYER AND DIFERS ARISING FROM ANY CAUSE WHATSOEVER IN CONNECTION WITH BUYER'S PURCHASE, USE AND DISPOSITION OF ANY PRODUCT COVERED HEREBY SHALL, UNDER NO CIRCUMSTANCES, EXCEED THE PURCHASE PRICE PAID FOR THE PRODUCT BY BUYER. NO ACTION, REGARDLESS OF FORM, ARISING FROM THIS AGREEMENT OR BASED UPON BUYER'S PURCHASE, USE OR DISPOSITION OF THE PRODUCTS MAY BE BROUGHT BY BUYER. NO ACTION, REGARDLESS OF FORM, ARISING FROM THIS AGREEMENT OR BASED UPON BUYER'S PURCHASE, USE OR DISPOSITION OF THE PRODUCTS MAY BE BROUGHT BY BUYER. NO ACTION, REGARDLESS OF FORM, ARISING FROM THIS AGREEMENT OR BASED UPON BUYER'S PURCHASE, USE OR DISPOSITION OF THE PRODUCTS MAY BE BROUGHT BY BUYER THAN ONE YEAR AFTER THE CAUSE OF ACTION ACCRUES, EXCEPT THAT ANY CAUSE OF ACTION FOR THE NONPAYMENT OF THE PURCHASE PRICE MAY BE BROUGHT AT ANY TIME

The remedies provided to Buyer pursuant to the limited warranty, disclaimer of warranties and limitations of liabilities, described herein are the sole and exclusive remedies.

Unless specifically agreed to in writing by the Seller, no charges may be made to the Seller by Buyer or any third party employed by buyer for removing, installing or modifying any Product.

The Seller and its representatives may furnish, at no additional expense, data and engineering services relating to the application, installation, maintenance or use of the Products by Buyer. The Seller will not be responsible for, and does not assume any liability whatsoever for, damages of any kind sustained either directly or indirectly by any person through the adoption or use of such data or engineering services in whole or in part.

CONFIDENTAIL INFORMATION

Except with the Seller's prior written consent, Buyer shall not use, duplicate or disclose any confidential proprietary information delivered or disclosed by the Seller to Buyer for any purpose other than for operation or maintenance of the Products.

CANCELLATION AND DEFAULT

Absolutely no credit will be allowed for any change or cancellation of an order for Products by Buyer after fabrication of the Products to fill Buyer's order has been commenced. If Buyer shall default in paying for any Products purchased hereunder, Buyer shall be responsible for all reasonable costs and expenses, including (without limitation) attorney's fees incurred by the Seller in collecting any sums owed by Buyer. All rights and remedies to the Seller hereunder or under applicable laws are cumulative and none of them shall be exclusive of any other right to remedy. No failure by the Seller to enforce any right or remedy hereunder shall be deemed to be a waiver of such right or remedy, unless a written waiver is signed by an authorized management employee of the Seller and the Seller's waiver of a breach of this agreement by Buyer shall not be deemed to be a waiver of any other breach of the same or any other provision.

CHANGES IN PRODUCTS

Changes may be made in materials, designs and specifications of the Products without notice. The Seller shall not incur any obligation to furnish or install any such changes or modifications on Products previously ordered by, or sold to, Buyer.

APPLICABLE LAW, RESOLUTION OF DISPUTES AND SEVERABILITY

This agreement is entered into in Costa Mesa, California. This agreement and performance by the parties hereunder shall be construed in accordance with, and governed by, the laws of the State of California. Any claim or dispute arising from or based upon this agreement or the Products which form its subject matter shall be resolved by binding arbitration before the American Arbitration Association in Los Angeles, California, pursuant to the Commercial Arbitration Rules, excepting only that each of the parties shall be entitled to take no more than two depositions, and serve no more than 30 interrogatories, 10 requests for admissions and 20 individual requests for production of documents, such discovery to be served pursuant to the California Code of Civil Procedure. Any award made by the arbitrator may be entered as a final judgment, in any court having jurisdiction to be on the remaining provision shall be held by a court of competent jurisdiction or an arbitrator to be unenforceable to any extent, that provision shall be enforced to the full extent permitted by law and the remaining provisions shall remain in full force and effect.

ASSIGNMENT

This agreement shall be binding upon the parties and their respective successors and assigns. However, except for rights expressly provided to subsequent Owners of the Products under "Limited Warranty" above, any assignment of this agreement or any rights hereunder by Buyer shall be void without the Company's written consent first obtained. Any exercise of rights by an Owner other than Buyer shall be subject



to all of the limitations on liability and other related terms and conditions set forth in this agreement.

EXCLUSIVE TERMS AND CONDITIONS

The terms and conditions of this agreement may be changed or modified only by an instrument in writing signed by an authorized management employee of the Seller. This instrument, together with any amendment or supplement hereto specifically agreed to in writing by an authorized management employee of the Seller, contains the entire and the only agreement between the parties with respect to the sale of the Products covered hereby and supersedes any alleged related representation, promise or condition not specifically incorporated herein.

SELLER'S PRODUCTS ARE OFFERED FOR SALE AND SOLD ONLY ON THE TERMS AND CONDITIONS CONTAINED HEREIN. NOTWITHSTANDING ANY DIFFERENT OR ADDITIONAL TERMS OR CONDITIONS CONTAINED IN BUYER'S SEPARATE PURCHASE ORDERS OR OTHER ORAL OR WRITTEN COMMUNICATION, BUYER'S ORDER IS OR SHALL BE ACCEPTED BY THE COMPANY ONLY ON THE CONDITION THAT BUYER ACCEPTS AND CONSENTS TO THE TERMS AND CONDITIONS CONTAINED HEREIN. IN THE ABSENCE OF BUYER'S ACCEPTANCE OF THE TERMS AND CONDITIONS CONTAINED HEREIN THE SELLER'S COMMENCEMENT OF PERFORMANCE AND/OR DELIVERY OF THE PRODUCTS, OR THE SELLER'S STATEMENT OF ACKNOWLEDGMENT OF THE RECEIPT OF BUYER'S PURCHASE ORDER, SHALL BE FOR BUYER'S CONVENIENCE ONLY AND SHALL NOT BE DEEMED OR CONSTRUED TO BE ACCEPTANCE OF BUYER'S DIFFERING TERMS OR CONDITIONS, OR ANY OF THEM. ANY DIFFERENT OR ADDITIONAL TERMS ARE HEREBY REJECTED UNLESS SPECIFICALLY AGREED UPON IN WRITING BY AN AUTHORIZED MANAGEMENT EMPLOYEE OF THE SELLER. IF A CONTRACT IS NOT EARLIER FORMED BY MUTUAL AGREEMENT IN WRITING, BUYER'S ACCEPTANCE OF ANY PRODUCTS COVERED HEREBY SHALL BE DEEMED ACCEPTANCE OF ALL OF THE TERMS AND CONDITIONS STATED HEREIN. THE SELLER'S FAILURE TO OBJECT TO PROVISIONS INCONSISTENT HEREWITH CONTAINED IN ANY COMMUNICATION FROM BUYER SHALL NOT BE DEEMED A WAVER OF THE PROVISIONS CONTAINED HEREIN.

F360JWCE0107

From:	<u>Esteves, Donna</u>
To:	Boyd, Diane; Franzetti, Richard
Cc:	Batz, Michael; Grippo, Arthur; Dries, Gabriel; Harris, Carrie
Subject:	RE: CSD2 - Resubmit Recommendation for Board Authorizing Resolution for Replacement Grinder - Hughson
	South Pump Station
Date:	Wednesday, May 25, 2022 4:12:13 PM
Attachments:	image001.png

Rich,

This was included in the 2022 operating budget. There are sufficient funds for this expense. Please make a recommendation to the Board for approval at the next available work session.

Thanks,

Donna Esteves Town of Carmel ~ Engineering Department 60 Mc Alpin Ave Mahopac, NY 10541 845-628-1500 ext. 184

From: Boyd, Diane <Diane.Boyd@inframark.com>
Sent: Wednesday, May 25, 2022 10:27 AM
To: Franzetti,Richard <rjf@ci.carmel.ny.us>; Esteves,Donna <de@ci.carmel.ny.us>
Cc: Batz, Michael <michael.batz@inframark.com>; Grippo, Arthur <arthur.grippo@inframark.com>; Dries, Gabriel <Gabriel.Dries@inframark.com>; Harris, Carrie <Carrie.Harris@inframark.com>
Subject: CSD2 - Resubmit Recommendation for Board Authorizing Resolution for Replacement Grinder - Hughson South Pump Station

CAUTION: This email originated from outside of the organization. Do not click links or open attachments unless you recognize the sender and know the content is safe.

Good afternoon Richard and Donna,

Last year we proposed a recommendation for Town Board Authorizing Resolution for a replacement grinder (muffin monster) for the Hughson S. pump station. Due to costs involved, it was advised we revisit submitting it until this year. I reached out to the Rep from GP Jager to get an updated quote which he provided. See attached. It has dropped approximately \$3,000 in price and I would like to resubmit for approval.

Please feel free to call with any further questions.

Regards,

Diane Boyd | Project Manager

WS6/8/2022 Agenda Item #4

Richard J.Franzetti, P.E. Town Engineer



(845) 628-1500 (845) 628-2087 Fax (845) 628-7085

Office of the Town Engineer 60 McAlpin Avenue Mahopac, New York 10541

MEMORANDUM

To: Carmel Town Board

From: Richard J. Franzetti P.E. Town Engineer

Date: June 2, 2022

Re: Emergency Repairs/Services

This memorandum is being presented to the Town Board to advise the Board of emergency invoices that were submitted for payment in excess of \$10,000.00 for services rendered. The following provides a brief a summary of the work that was performed.

• Carmel Water District 3

On April 21, 2022 Inframark, the operators of CWD 3, reported that well 5 in the vicinity of the CSD 4 treatment plant had stopped working. This the highest producing well for the district. Inframark contacted Bee and Jay plumbing to assess the failure and it was determined that the motor failed due to use. Attached is the invoice from Bee and Jay plumbing in the amount of \$16,338.75 for the replacement of the well pump.

• Carmel Water District 1

On May 14, 2022 Bee and Jay, the operators of CWD 1, reported a leak at the intersection of Cherry Street and Route 6N in downtown Mahopac. Three (3) valves at this location were found to be leaking. Attached is the invoice from Kuck Excavating in the amount of \$10,807.28 for the excavation and repair of the valves.

We request that this memorandum be put into the agenda as a matter of record.



P.O. Box 78 - 719 Route 6 - Mahopac, NY 10541 p: 845.628.3924 f: 845.628.4062 e: service@beeandjay.com

INVOICE

 DATE
 INVOICE #

 4/25/2022
 101316

 www.BEEANDJAY.com

BILL TO:

SERVICE LOCATION:

CSD Sewer Plant Booster Stations Mahopac, NY

Town Of Carmel- CWD 3 Engineering Dept. 60 McAlpin Ave. Mahopac, NY 10541

PROFESSIONAL SERVICE 58 YEARS 1964-2022

Master Plumbers Lic.#s W.C. 556 P.C. 363 CUSTOMER # TERMS MECHANIC SERVICE DATE WORK ORDER # 845 628 1500 Payment Due Upon Rec EK 4/22/2022 68713 ITEM QTY/HRS DESCRIPTION RATE AMOUNT Description CWD# 3 Secor Sewer Plant Access Booster Station -Emergency: Low storage tested, found main well burnt out due to excessive usage, pulled 420 feet 10 hp 65 gs Goulds pump from well, replaced complete motor and pump assembly with subcable and all equipment, restored into system. Labor TOC Lab... 8 1-Laborer 140.00 1.120.00 Labor TOC Tech 8 1- Tech Plb 185.00 1,480.00 Material 1-10 hp 460 Volt Motor 4,701.00 4,701.00 Material 1-65GS100 Pump End 6,378.00 Material 6,378.00 1-2" Line Check 206.00 206.00 Material 12- Rolls Tape Material 65.00 65.00 2- Sets Heat Shrinks Material 44.00 44.00 420 feet 10-4 Sub Cable 1,265.00 1,265.00 Material 1-2x5 Brass Nipple 79.75 79.75 Boom Truck Boom Truck 1,000.00 1,000.00 5/16-enalled Donna -rad invorce?? emailed ** Invoices not paid when due will be subjected to a finance charge of 1.5% per month Total Due\$16,338.75 WE ACCEPT ALL MAJOR CREDIT CARDS !! CARD TYPE: VISA MASTERCARD AMERICAN EXPRESS DISCOVER DINER'S CLUB OTHER CARD#_____ EXP. DATE: _____ CID #_____ EMAIL:

EXHIBIT "B" Emergency Justification Form Town of Carmel Procurement Policy

Procurement Policy, Section VI: Emergency Procurement

Subdivision (4) of General Municipal Law §103 sets forth an exception to purchasing and bidding requirements for emergency situations

Department: Engineering

Vendor name: Bee and Jay

Nature of emergency: Emergency Pump Repair at Booster Station

Estimated cost: See attached

There are three basic statutory criteria to be met in order to fall within the emergency purchase exception. State the basis for identifying an emergency purchase or service, check any that apply:

The situation arose out of an accident or unforeseen occurrence or condition.

Public buildings, public property, or the life, health, safety or property of the political sub-division's residents were affected.

□ The situation required immediate action, which could not await competitive bidding.

The emergency purchases or services exceeded **\$10,000** and will be submitted to the Town Board for presentation at a Town Board Meeting to acknowledge said emergency. A Town Board Resolution should be passed acknowledging the same.

□ Other (provide explanation):

Purchasing Agent's signature for approval:

Department Head's signature for approval:

Ed Kuck Excavating Inc

20 Day Road Carmel, NY 10512 INV # TOC-50-2022 cwd 1 REQ # Vendor 0670 Tax ID - 133851002

Attention: ROB VARA, ENGINEERING TOWN OF CARMEL

EMERGENCY 8"VALVES LEAKING/ ROTTEN BOLTS

Respond as per BEE & JAY Job Location: CHERRY LANE Work Completed; 5/14/2022 Start time:

End Time: 9 HRS PWOT

<u>Job Description:</u> WATER LEAKING IN ROAD AT VALVE CLUSTER, SAW CUT ROAD, DUG AND EXPOSED 3-8" VALVES LEAKING, REPACED <u>ALL 3 INSIDES OF VALVES</u> BACKFILL AND COMPACT WITH ITEM 4 *NEEDS BLACKTOP RESTORATION

Materials / Equipment/ Lab	or Total Hrs,yds,qty	Price per yd, qty, day	Total
Track Hoe MR55	9	\$95.00 per hour	855.00
Dump Truck	9	\$100.00 per hour	900.00
Support Vehicle	Day rate	\$155.00 PER DAY	155.00
Chop Saw	Day rate	\$ 70.00	70.00
Jumping Jack	Day rate	\$70.00	70.00
Plate tamper	Day rate	\$70.00	
Mud Sucker	Day rate	\$70.00	70.00
Locater	Day rate	\$70.00	
Machine Hammer	Day rate	\$250.00	
Powered drill/hammer	Day rate	\$70.00	
Machine operator	9 Hrs X 1 MAN	\$276.27 PWOT PER HR	2,486.43
Laborers	9 HRS X 2 MEN	\$238.95 PWOT PER HR	4,301.10
LABORER	5 HRS 1 MAN PWOT	\$238.95 PER HR	1,194.75
Item 4	15 YARDS	\$47.00 per yard	705.00
Seed		\$150.00 bag	
Top soil		\$50.00	
Blacktop		\$139.00 per ton	
SHORING BOX		\$500.00	
Нау		\$19.00 bag	
GRAVEL		\$50.00/YARD	
Total			10,807.28

ald J Gainer P E wii Engineer



r

(845) 628-1500 (845) 628-2087 Fas (845) 628-7085

Office of the Town Engineer 60 McAlpin Avenue Mohopac, New York 10541

District & Number Cocation (street address) Time and Date of Main Break or Hydr Field Response: <u>Manpower</u> <u>Built</u> - <u>Manpower</u> <u>Built</u>	Ant Dam HRS	Age: BA- Dun Cd PVL	Equipment eli resort montant portont portont Depth t	2 	HRS 7 7 7 8
Nocation (street address) 727-1 Time and Date of Main Break or Hydr Field Response: Manpower Bun + Mag Mater Main Mater Mater Main: Size: Vater Main: Size: Summer Materials Utilized: Summer Gause of Main Break or Hydrant Da UMU Notres	ant Dam HRS <u></u>	Age: BA- Dun Cd PVL	Equipment eli resort montant portont portont Depth t	2 	HRS 7 7 7 8
ime and Date of Main Break or Hydr ield Response: <u>Manpower</u> <u>Bun + May Nig</u> <u>Reat Nig</u> <u>Reat Nig</u> <u>Mater Main</u> : Size: <u>F</u> Mater Hydrant: Manufacturer & Model Repair Materials Utilized: <u>Sofur</u> <u>Difference</u> <u>Bunous</u> <u>Bunous</u> <u>Cause of Main Break or Hydrant Da</u> <u>UMUU</u> <u>Dorran</u> <u>Solu</u>	ant Dam HRS <u></u>	Age: BA- Dun Cd PVL	Equipment eli resort montant portont portont Depth t	2 	HRS 7 7 7 8
ield Response: <u>Manpower</u> <u>Bun + May Nig</u> <u>Theat Nig</u> <u>Water Main: Size: F</u> Mater Hydrant: Manufacturer & Model Repair Materials Utilized: <u>Software</u> <u>Dimension Replace</u> <u>Summit Court</u> <u>Guise of Main Break or Hydrant Date</u> <u>UMuu Dot Pan Soft</u>	HRS	Pire	Equipment ell Resta mentant p Deven gen-	o Main;	9 9 7 60 %
Breat May Mug Theat Mig Theat Mig Theat Mig Theat Mig Theat Mig Water Main: Size: & Mater Hydrant: Manufacturer & Model Repair Materials Utilized: Software Particular Replace Software Someway Replace Software Someway Cours (Cause of Main Break or Hydrant Da USMUL Dortan Soll	<u> </u>	Bre Dune Cd PVL	Depth t	o Main:	9 9 9
Theat Aig Theat Aig Theat Aig Theat Aig Water Main: Size: 8 Mater Hydrant: Manufacturer & Model Repair Materials Utilized: 50th Panturen Ruplanen Sunnift Court C Cause of Main Break or Hydrant Da UMMU Dorten Sulf		Pue	Depth t	o Main;	
Water Main: Size: 8 Mater Hydrant: Manufacturer & Model Repair Materials Utilized: 50400 PMWW Replace Soverigh Cours (Cause of Main Break or Hydrant Da UMWU ROTTEN Sold	8	Puc	Depth t	o Main,	
Water Main: Size: 8 Mater Hydrant: Manufacturer & Model Repair Materials Utilized: John Produces Replace Soverigh Cours (Cause of Main Break or Hydrant Da UMMU Norther Sold	ial:				
Hydrant: Manufacturer & Model Repair Materials Utilized: <u>Sotur</u> <u>Pontwan</u> Ruplaten & <u>Boweng</u> Court C Cause of Main Break or Hydrant Da UMMU Norther Soll					
		Two	Mestos	3) 8" A	47 Gur
Description of Damage caused, if e		tuns :	Blin e	0. <i>Æ</i> .	
Future Restoration Required:				111	
Pavement	1	Sidewa	alk		
Lawn Area.	F	Shrubs			
Cause of Main Break or Hydrant D	L amage:				
Date Repair Completed	114/2	2 Prèna	ared by	(Printed.)	Name)

WS6/8/2022 Agenda Item #5

TOWN OF CARMEL HIGHWAY DEPARTMENT



Carmel Highway Department 55 McAlpin Avenue Mahopac, NY 10541

MICHAEL SIMONE Superintendent of Highways

845.628.7474 FAX 845.628.1471 MSimone@bestweb.net

FROM THE DESK OF: Michael Simone

TO: SUPERVISOR MICHAEL CAZZARI TOWN BOARD

DATE: MAY 20, 2022

RE: COPIER LEASE REQUEST

I am requesting authorization to enter into a 5-year contract with LEAF Financial Services for copier lease starting May 2022 – see the attached. This will supersede our current copier lease, which is also with Leaf and expires September 2022.

The new lease is: 60 monthly payments at \$138.73 plus \$95, 1-time processing fee

We started the process early as it is anticipated that interest charges will increase in the near future. This lease is only a slight increase from our current lease, and will not increase the current budget by much – less than \$150.

_EAF



1720A Crete Street, Moberly, MO 65270 Phone: 800-662-3759, Fax: 800-426-2626

LESSEE LEGAL NAME:					Telephone No:		
Town of Caru	el dba Highway Dept			8456287474	ł		
Bitting Address:			Equipment Location (if other than Billing Address):				
55 McAlpin A	ve, Mahopac, NY 10541		55 McAlpin Ave, Mahopac,	NY 10541			
EQUIPMENT D	ESCRIPTION: (indicate quantity, new or u	sed and include make, model, ser	ial # and all attachments – see below	and/or attached	Schedule A)		
Unit Quantity	Description of Equipm	Make and Type	Model	Number	Serial Nur	nber	
1	Kyocera 3212i Cop	er System					
BASE TERM IN MONTHS	TOTAL NUMBER OF LEASE PAYMENTS	END OF LEASE PURCHASE OPTION			(a) Advance Pa	yment: \$0.0	0
<u>60</u>	60 @ \$138.73 (plus taxes)				(b) Security De	eposit: \$0.0	10
		(FMV unless another option is selected. You may not exercise a purchase option if				tion Fee: \$95.	.00
		you are in default. If you exercise a purchase option we will convey all of our right, title and interest in such Equipment to you on an AS-IS WHERE IS without Total due a + warranty.)				+ c =: \$95.	.00

LEASE AGREEMENT

** If more than one lease payment is required as an Advance Payment, the balance will be applied to lease payments in inverse order, starting with the last lease payment. Your obligation to pay all amounts and perform all other obligations is non-cancellable, absolute, unconditional and not subject to abatement, set-off or defense

In this agreement ("Lease"), "we," "our," and "us" refers to LEAF Capital Funding, LLC as our interests (and only our interests). If we obtain such insurance, you will pay us an Lessor and "you" and "your" refer to the Lessee. You agree to lease the Equipment upon the additional amount for the cost of it and an administrative fee, the cost of which may be more following terms and conditions:

1. LEASE PAYMENTS AND TERM: The Lease is enforceable on you upon your execution. The term of the Lease shall commence on the date the Equipment is delivered to you ("Lease Commencement Date"). The first Lease Payment shall be due on the date we specify in the month following the Lease Commencement Date as set forth in our invoice, and the remaining Lease Payments will be due on the same day of each subsequent month (each, a "Payment Date") until paid in full. The Base Term shall commence on the date one month prior to the first Payment Date. We may charge you a portion of one Lease Payment for the period from the Lease Commencement Date until the first day of the Base Term ("Interim Rent"). The Interim Rent shall be due as invoiced. We may adjust the Lease Payments up to 15% if the actual costs are different than the estimate used to calculate the Lease Payments. On an annual basis, the Monthly Payment may be increased by a maximum of 15% of the amount previously then in effect.

2. DELIVERY, ACCEPTANCE, USE AND REPAIR: You are responsible for Equipment delivery and installation. You unconditionally accept the Equipment upon the earlier of (a) your You authorize us to fill in the Lease Commencement Date, serial numbers and other information. You will not move the Equipment from the above location without our written consent and are responsible for maintaining the Equipment in good repair. We are not responsible for Equipment or vendor failures.

3. INDEMNIFICATION: You agree to indemnify, defend and hold us harmless from and against any losses, damages, penalties, claims and suits, including attorneys' fees and expenses related to the ordering, manufacture, installation, ownership, condition, use, lease, possession, delivery or return of Equipment.

4. LEASE EXPIRATION, RENEWAL: Unless you notify us at least 90 days prior to the expiration of the Lease of your election to return or purchase the Equipment, this Lease will renew on a month-to-month basis at the same monthly Lease Payment until you either exercise the purchase option or provide us with at least 90 days notice and return the Equipment. If you return the Equipment, (i) it must be to the location we designate and you are responsible for all return costs and we may charge a Restocking Fee equal to one Lease Payment, and (ii) you must securely remove all data from any and all disk drives or magnetic media prior to returning the Equipment (and you are solely responsible for selecting an appropriate removal standard that meets your business needs and complies with applicable laws). You will pay us for any loss in value resulting from failure to maintain the Equipment in accordance with this Lease or for damages incurred in shipping and handling. If you exercise a purchase option we will convey all of our interest in such Equipment to you on an AS-IS WHERE IS basis without representation or warranty.

5. LATE FEES AND CHARGES: If any amount is not paid within three (3) days of when due, you agree to pay us a late charge equal to the lesser of 10% of the amount past due or the maximum legal amount. Amounts which are not paid within 30 days of when due shall accrue interest at 1.5% per month (or if less, the maximum legal rate) until paid. You agree to pay \$25 for each pay by phone and \$35 for each returned payment.

6. NO WARRANTY: We do not manufacture the Equipment and you have selected the Equipment and the supplier. WE MAKE NO EXPRESS OR IMPLIED WARRANTDES, INCLUDING THOSE OF MERCHANTABILITY OR FITNESS FOR A PURPOSE AND ARE NOT RESPONSIBLE FOR CONSEQUENTIAL OR INCIDENTAL DAMAGES.

7. INSURANCE, RISK OF LOSS: You bear all risk of loss or damage to the Equipment from its order until it is returned in the required condition or purchased by you ("Risk Period"). During the Risk Period you will maintain property and liability insurance on the Equipment acceptable to us, naming us loss payee and additional insured. If you do not provide with proof of such insurance, we may secure insurance on the Equipment to cover

than the cost to obtain your own insurance and on which we may make a profit.

8. OWNERSHIP AND TAXES: We own the Equipment (excluding licensed software). If you are deemed to own it, you grant us a security interest in the Equipment. You authorize us to file UCC financing statements to confirm our interest. You will pay, when due, all taxes, fines and penalties relating to the purchase, use, leasing and/or ownership of the Equipment. If we pay any taxes, (including property tax), fees or penalties on your behalf, you will pay us the amount we paid plus an administrative fee. You agree to pay us the documentation fee specified above or if not so specified, the greater of either \$125 or 0.5% of the Equipment cost. If we require an Equipment site inspection, or you request administrative services, you agree to reimburse our costs.

9. DEFAULT: If you or any guarantor do not pay us any amount within ten (10) days of its due date, or breach any terms of this Lease, any guaranty or any license relating to the Equipment, you will be in default. If you default, we may require you to do any combination of the following: (a) immediately pay all amounts then due, plus the present value of the remaining Lease Payments, Interim Rent and residual value of the Equipment, as determined by us, discounted at an annual rate of 3%; (b) return all of the Equipment; (c) allow us to repossess the Equipment; or (d) use any and all remedies available to us under applicable law. If you default, you agree to pay the cost of repossession and our attorney's fees and costs. In addition to all other charges and as reimbursement for expenses incurred and not as a penalty, we may require you to reimburse us for the phone calls, letters, and any additional expense incurred in the collection or servicing of this Lease for you. If we take possession of the Equipment, we may sell or otherwise dispose of it with or without notice, at a public or private sale, and apply the net proceeds (after we have deducted all costs related to the sale or disposition of the Equipment) to the amounts that you owe us. You agree that if notice of sale is required by law, 10 days' notice shall constitute reasonable notice. You remain responsible for any amounts that are due after we have applied such net proceeds. We may apply any security deposits to your obligations and if you do not default, the balance will be refunded without interest

10. ASSIGNMENT: You have no right to sell or assign the Equipment or Lease. We may sell or assign our rights in the Lease and/or Equipment and the new owner will have all our rights but will not be subject to any claim or defense you have against us.

11. ARTICLE 2A: You agree this Lease is a "finance lease" as defined in Article 2A of the Uniform Commercial Code. You waive all rights and remedies conferred upon a lessee by Article 2A (508-522) of the UCC. You have received a copy of the Supply Contract or been informed of the identity of the Supplier and you may have rights under the Supply Contract and may contact the Supplier for a description of those rights.

12. CREDIT INFORMATION: You authorize us or any of our affiliates to obtain credit bureau reports, and make other credit inquiries that we deem necessary

13. CHOICE OF LAW: THIS LEASE WILL BE GOVERNED BY PENNSYLVANIA LAW. YOU CONSENT TO JURISDICTION IN THE STATE OR FEDERAL COURTS IN PENNSYLVANIA AND WAIVE ANY RIGHT TO A TRIAL BY JURY,

14. MISCELLANEOUS: This Lease is the parties' entire agreement and can be amended only in writing signed by both parties. This Lease may be executed in counterparts (manually or by electronic means) and, when transmitted to us shall be binding upon you for all purposes. This Lease is not binding on us until we sign it. You agree not to raise as a defense to the enforcement of this Lease that it was executed or transmitted to us by electronic means. You will use the Equipment only for business purposes and not for personal, family or household use. The USA PAIRIOT Act requires us to obtain, verify, and record information that identifies you thus we ask for your name, address and other information or documents that substantiate your identity.

ACCEPTED BY LESSEE. Town of Carmel dba High X	E-Mail Address: <u>H</u> , c Tax ID Number: <u>146002</u>	The second s	NY. U <u>s 15/19/22</u>
PERSONAL GUARANTY: Undersigned guarantees the of payment and not of collection, and that we can proce and notification if the Lessee is in default and consen- enforcing our rights against undersigned or Lessee. If m to obtain credit bureau reports and make inquiries rega- any right to a trial by jury.	ed directly against undersigned without first proceen ts to any extensions or modifications granted to nore than one person signs this guaranty, each agre	ding against Lessee or the Equipment. Lessee. Undersigned will pay us all e es that his/her liability is joint and seve	Undersigned also waives all suretyship defenses expenses (including attorneys' fees) we incur in eral. Undersigned authorizes us and our affiliates
SIGNED X	Print Name:	E-Mail A	Address:
Accepted by: LEAF Capital Funding, LLC By:	Title:	Date:	
			LEASE01 2-7-2019 App=728480

WS6/8/2022 Agenda Item #6

TOWN OF CARMEL HIGHWAY DEPARTMENT

Carmel Highway Department 55 McAlpin Avenue Mahopac, NY 10541

MICHAEL SIMONE Superintendent of Highways

845.628.7474 FAX 845.628.1471 MSimone@bestweb.net

FROM THE DESK OF: Michael Simone

TO: TOWN BOARD

DATE: JUNE 1, 2022

RE: REQUEST PURCHASE GUIDERAIL

I am requesting to purchase guiderail from Chemung Supply as follows:

\$72,800 – 2000' Guiderail Layout & Installation @ \$36.40/foot: See attached specifications & locations

Per 2021 Fall Bid Awarded 11/17/21 Resolution

\$17,037 - Remove & Re-install 800' Guiderail on Wixon Pond Rd Extra Guiderail Materials & Supplies See attached Quote

> Per Orange County Bid #OC121-2 – attached Contract 5/22/22 – 11/21/22

TOTAL PURCHASE REQUEST: <u>\$89,837.00</u>

cc Comptroller Chrono Book Highway Request File Purchasing File





To: Mike Simone- Superintendent Town of Carmel HIghway Dept Date: May 25, 2022 RE: Guiderail- W-Beam Rail

Dear Mike,

Please see pricing as requested.

Corrugated Beam Rail, 12'3" post Spacing, Installed Hollow Rd - 150'x \$36.40 foot = \$5,460.00 /alley Rd - 75'x \$36.40 foot = \$2,730.00 Hubacded 11/17/21 Resolution Town Bid # 36- Bucks Hollow Rd - 150' x \$36.40 foot = \$5,460.00

36- Bucks Hollow Rd - 150' x \$36.40 foot = \$5,460.00
#95 Union Valley Rd - 75' x \$36.40 foot = \$2,730.00
#35 Rebeccal La- 100' x \$36.40 foot = \$3,640.00
#51 Rebecca La - 162.5' x \$36.40 foot = \$5,915.00
#61 Rebecca La - 37.5' x \$36.40 foot = \$1,365.00
Rebecca La- 375' x \$36.40 foot = \$13,650.00
#95- Weber Hill Rd - 300' x \$36.40 foot = \$10,920.00
Seminary Rd - 50' x \$36.40 foot = \$1,820.00
Hewson Rd - 50' x \$36.40 foot = \$1,820.00
OakRidge Dr - 50' x \$36.40 foot = \$1,820.00
Tamarind Rd - 175'x \$36.40 foot = \$1,820.00
Penny Brook Rd - 337.5' x \$36.40 foot = \$12,285.00
Penny Brook Rd 87.5' x \$36.40 foot = \$1,820.00

x2,000' Guiderail Installed Grand Total = \$72,800.00

Any questions, please feel free to contact us at any time to discuss.

Sincerely, Tag Williamson Chemung Supply Corp 914.213.3579





To: Mike Simone- Superintendent Town of Carmel HIghway Dept Date: May 25, 2022 RE: Guiderail

Dear Mike,

Please see pricing for extra material, and re-install of Wixon Pond Rd. Labor.

Extra Material- Orange County Bid - OC121-21

QTY:

16- W Beam Panels x \$221.25 each = \$3,540.00 10- Radius Panels x \$290.00 each = \$2,900 10- Wrap Ends x \$95.00 each = \$950.00 20- 3" x 5'5" posts x \$82.85 each = \$1,657.00 600- Splice Bolts x \$1.30 each = \$780.00 150- Post Bolts x \$1.50 each = \$225.00 150- Support Bolts x \$1.50 each = \$225.00

Total Material = \$10,277.00

Wixon Pond Rd

Take Down 800' Rail - \$2,704.00 1 Day Re Install 800' Rail - \$4,056.00 1 ½ Days

Total = \$6,760.00

*Putnam County Labor Rate.

Any questions, please feel free to contact us at any time to discuss.

Sincerely, Tag Williamson Chemung Supply Corp 914.213.3579 0•*

10,277.000+ 5,760.000+

17:037:000*



Steven M Neuhaus County Executive

Department of General Services

James Burpoe Commissioner of General Services PO Box 218, 255 Main Street, Goshen, New York 10924 Telephone: (845) 291-2792 Facsimile: (845) 291-2797 www.orangecountygov.com

NOTICE OF BID EXTENSION

Contract Number:	RFB-OC121-21
Contract Name:	Galvanized Corrugated Beam and Guide Rail
New Contract Period:	May 22, 2022 through November 21, 2022

The County has secured agreements with the following vendors for the purpose of extending the aforementioned contract under the terms and conditions of the original bid documents.

Vendor Name & Address	Vendor Telephone Number
Chemung Supply Corp.	Carl H. Perine, Vice President
P.O. Box 527	607 733-5506 Phone
Elmira, NY 14902	607 732-5379 Fax
	cperine@chemungsupply.com

James P. Burpoe Commissioner of General Services

ORANGE COUNTY, NEW YORK Department of General Services PO Box 218, 255-275 Main St. Goshen, New York 10924	Page 14				
RFB TITLE: Galvanized Corrugated Beam and Guide Rail	RFB-OC121-21				
BID FORM					
BUSINESS NAME:Chemung Supply Corp					
BUSINESS ADDRESS: PO Box 527, Elmira NY 14902					
NAME, TITLE, TELEPHONE, FAX & EMAIL OF CONTACT PERSON: Carl H Perine	e, Vice President				
	emungsupply.com				
Does this business have a minority, women's, disadvantaged, or small business of	certification? Yes No				

2

If yes, please list the designation(s) and certifying entity(ies): ______

ITEM NO.	DESCRIPTION OF ITEM	ESTIMATED QUANTITY	PRICE	
(1)	12 Ga. Galvanized Corrugated Beam Guide Railing 13'-6" length @ 6'- 3" center with (8) splice bolts and nuts, back-up plate and hardware as per NYSDOT Standard Sheet No. 606-07	300	\$ 221.25 Ea	ach
(2)	12 Ga. Galvanized Corrugated Beam Guide Railing 13'-6" length @ 6'- 3" center with (8) splice bolts & nuts, back-up plate and hardware as per NYSDOT Standard Sheet No. 606-07. Shop Bent Concave Radius of 20 ft.	5	\$ 295.00 Ea	ach
(3)	12 Ga. Galvanized Corrugated Beam Guide Railing 13'-6" length @ 6'- 3" center with (8) splice bolts & nuts, back-up plate and hardware as per NYSDOT Standard Sheet No. 606-07. Shop Bent Concave Radius of 50 ft.	5	\$ 290.00 Ea	ach
(4)	12 Ga. Galvanized Corrugated Beam Guide Railing 13'-6" length @ 6'- 3" center with (8) splice bolts & nuts, back-up plate and hardware as per NYSDOT Standard Sheet No. 606-07. Shop Bent Convex Radius of 50 ft.	5	^{\$} 242.50 Ea	ach
(5)	12 Ga. Galvanized Corrugated Beam Guide Railing 13'-6 length @ 6'-3" center with (8) splice bolts & nuts, back-up plate and hardware as per NYSDOT Standard Sheet No. 606-07. Shop Bent Convex Radius of 100 ft.	5	^{\$} 240.00 Ea	ach
(6)	Concrete Anchor as per NYSDOT Standard Sheet No. 606-07 with approximately 25 ft. of 12 Ga. Galvanized Corrugated Beam Guide Railing and hardware as per Typical Approach and Terminal Sections, also including 1 Flared Terminal Section and 1 set of base angles, bolts, nuts and washers	6	\$ 1,237.00 Per U	Init

(ORANGE COUNTY, NEW YORK Department of General Services PO Box 218, 255-275 Main St. Goshen, New York 10924	Page 15		
R	FB TITLE: Galvanized Corrugated Beam and Guide Rail	RFB-OC121	-21	
(7)	Approximately 25 ft. of 12 Ga. Galvanized Corrugated Beam Guide Railing and hardware as per Typical Approach and Terminal Sections, also including 1 flared Terminal Section and 1 set of base angles, bolts, nuts and washers (Same as Item 6, minus concrete anchor)	6	\$ 640.00	Per Unit
(8)	Concrete Anchor as per NYSDOT Standard Sheet No. 606-07 for Driveway Termination with approximately 13 ft. of 12 Ga. Galvanized Corrugated Beam Guide Railing and Hardware as per Typical Driveway Termination, also including Flared Terminal Sections, 1 set of base angles and 1, W7-11C object marker	6	\$ 1,062.00	Per Unit
(9)	Approximately 13 ft. of 12 Ga. Galvanized Corrugated Beam Guide Railing and hardware as per Typical Driveway Termination, also including Flared Terminal Sections, 1 set of base angles and 1,W7-11C object marker. (Same as Item 8, minus concrete anchor)	6	^{\$} 467.00	Per Unit
(10)	S3 X 5.7 Galvanized Posts 7' long universal post with ¼" x 8" x 24" soil plate	300	^{\$} 135.60	Each
(11)	Galvanized Box Beam Guide Rail 6" x 6" x 18' @ 6' center with splice plates and bolts	100	\$ 720.00	Each
(12)	Galvanized Box Beam Guide Rail 6" x 6" x 24' @ 6' center with splice plates and bolts	4	\$ 903.00	Each
(13)	Galvanized Box Beam Guide Rail 6" x 6" x 18' @ 6' center with splice plates and bolts. Shop Bent Radius of 20 ft.	10	\$ 938.00	Each
(14)	Galvanized Box Beam Guide Rail 6" x 6" x 18' @ 6' center with splice plates and bolts. Shop Bent Radius of 50 ft.	10	\$ 922.00	Each
(15)	Galvanized Box Beam Guide Rail 6" x 6" x 18' @ 6' center with splice plates and bolts. Shop Bent Radius of 100 ft.	10	\$ 895.00	Each
(16)	Galvanized Box Beam Guide Rail 6" x 6" x 18' @ 6' center with splice plates and bolts. Shop Bent Radius 150 ft.	10	\$ 895.00	Each
(17)	Galvanized Box Beam Guide Rail 6" x 6" x 18' @ 6' center with splice plates and bolts. Shop Bent Radius 235 ft.	10	\$ 895.00	Each
(18)	Galvanized Box Beam Guide Railing Type IIA Drop End Terminal Section with all mounting hardware and posts and 35' radius as per NYSDOT Standard Sheet No. 606-04	20	\$ 2,095.00	Per Unit
(19)	Galvanized Box Beam Guide Railing Type I Drop End Terminal Section with all mounting hardware and posts as per NYSDOT Standard Sheet No. 606-04	6	\$ 715.00	Per Unit
(20)	Galvanized S3 x 5.7, universal post for Guide Railing 5'-5" long with ¼" x 8" x 24" soil plate	300	\$ 82.85	Each
(21)	Galvanized w 6 x 8.5 x 6'-0" standard guide rail post with soil plate, block-out, and hardware as per NYSDOT Standard Sheet No. 606-09	100	\$ 134.00	Each
(22)	Galvanized w 6 x 9 x 7'-4" extra-long guide rail post with soil plate, block-out, and hardware as per NYSDOT Standard Sheet No. 606-09	100	\$ 158.00	Each
(23)	Galvanized ½" diameter support bolts 2" long with (2) Nuts	1000	\$ 1.50	Each
(24)	Galvanized Bolt and Nut, as per NYSDOT Standard Sheet No. 606-33, Detail "F"	1000	\$ 1.30	Each

(ORANGE COUNTY, NEW YORK Department of General Services PO Box 218, 255-275 Main St. Goshen, New York 10924	Page 16		
R	FB TITLE: Galvanized Corrugated Beam and Guide Rail	RFB-OC121	-21	1
(25)	Galvanized 3/8" diameter Hex Bolt, Nut and VSS Flat Washer	500	\$ 1.50	Each
(26)	Galvanized Internal Splice Plate for Box Beam with Hardware as per NYSDOT Standard Sheet No. 606-04, Detail "B"	30	\$ 124.00	Each
(27)	Galvanized Corrugated Backup Plate. As per NYSDOT Standard Sheet No. 606-07	100	\$ 11.50	Each
(28)	Synthetic Offset Blocks for Corrugated Beam Rail. As per NYSDOT Standard Sheet No. 606-09	100	^{\$} 14.50	Each
(29)	Flared End Terminal Section for Corrugated Rail. As per NYSDOT Standard Sheet No. 606-33, Detail "N"	50	\$ 42.00	Each
(30)	Shelf Angle Bracket with bolts, nuts, and washers for Box Beam, as per NYSDOT Standard Sheet No. 606-04	200	^{\$} 13.00	Each
(31)	Galvanized ¾" diameter bolts, 1 ½" long for Tapped Bolt Holes in Splice Plates, as per NYSDOT Standard Sheet No. 606-04, Detail "B"	200	\$ 2.25	Each
(32)	Galvanized ½" diameter bolts 8" long with nut and washers, as per NYSDOT Standard Sheet No. 606-04	50	\$ 5.40	Each
(33)	Galvanized Internal Angled Splice Plates with Hardware	20	\$ 124.00	Each
(34)	Galvanized 5/16" diameter, 2 3/8" long bolts with 2 nuts, and 2 square washers and 1 round washer	1000	\$ 2.10	Each
(35)	Galvanized $\frac{1}{2}$ diameter, 1 $\frac{1}{2}$ long bolts with nut and flat washer for mounting shelf angle to post	1000	^{\$} 1.30	Each
(36)	Galvanized 3/8" diameter, 7 ½" long bolts with nut and 2 flat washers	1000	\$ 1.49	Each
(37)	Galvanized 5/16" diameter, 1 ¾" long bolts with nut and square washer	1000	\$ 1.55	Each
(38)	S3x5.7 Galvanized Post; 3'-11" Long with ¼" x 8" x 24" Soil Plate as per NYS DOT Standard Sheet No. 606-04	100	\$ 73.50	Each
(39)	Galvanized ¾" x 7 ¾" Long Std. Hex Bolt with Short Post Nut and Washers (1 Each Per Side)	250	\$ 6.90	Each
(40)	Steel L 5" x 3 ½" x 3/8" with Bracket Details for Post 1 as per 606-04	250	\$ 14.25	Each
(41)	Steel L 5" x 3 ½" x 3/8" with Bracket Details for Post 2 as per 606-04	250	\$ 11.95	Each

The undersigned proposes to furnish and deliver **RFB-OC121-21 Galvanized Corrugated Beam and Guide Rail** and its responding Bid to the County of Orange, at the prices stated within the Bid submitted.

The individual submitting this Bid on behalf of the business entity noted above, certifies by his or her signature below that:

- he or she understands and has complied with the requirements of State Finance Law Sections 139-j and 139-k and will continue to do so throughout the Restricted Period;
- he or she has read and understood the full Request for Bid cited above; and
- he or she is duly authorized to submit the Bid on behalf of the business entity noted above.

BID FORM CONTINUED ON NEXT PAGE

THE THE PARTY OF	ORANGE COUNTY, NEW YORK Department of General Services PO Box 218, 255-275 Main St. Goshen, New York 10924	Page 17	
RFB TITLE:	Galvanized Corrugated Beam and Guide Rail	RFB-OC121-21	

BID FORM

Additionally, by submission of this RFB, the person signing on behalf of the business entity noted above certifies, and in the case of a joint quote each party thereto certifies as to its own organization, under penalty of perjury, that the business entity submitting this quote has and has implemented a written policy addressing sexual harassment prevention in the workplace and provides annual sexual harassment prevention training to all of its employees. Such policy shall, at a minimum, meet the requirements of Section 201-g of the New York State Labor Law.

Ву:	Date: 11/18/21		
(Signature)			
Carl H Perine	16-0380890		
NAME	Federal ID Number		
Vice President	00-246-4600		
TITLE	DUNS Number, if applicable		
ADDENDA CONFIRMATION (Bidders should only	y complete this section if any addenda weré issued for this RFB.)		

Addenda # Received	_, 20	Initialed by person signing above
Addenda # Received	_, 20	Initialed by person signing above
Addenda # - Received	, 20	Initialed by person signing above

	ORANGE COUNTY, NEW YORK Department of General Services PO Box 218, 255-275 Main St. Goshen, New York 10924	Page 19	
RFB TITLE:	Galvanized Corrugated Beam and Guide Rail	RFB-OC121-21	

NON-COLLUSION CERTIFICATION

- (a) "By submission of this Bid, each Bidder and each person signing on behalf of any Bidder certifies, and in the case of a joint Bid each party thereto certifies as to its own organization, under penalty of perjury, that to the best of knowledge and belief:
 - (1) The prices in this Bid have been arrived at independently without collusion, consultation, communication, or agreement, for the purpose of restricting competition, as to any matter relating to such prices with any other Bidder or with any competitor.
 - (2) Unless otherwise required by law, the prices which have been quoted in this Bid have not been knowingly disclosed by the Bidder and will not knowingly be disclosed by the Bidder prior to opening, directly or indirectly, to any other Bidder or to any competitor; and
 - (3) No attempt has been made or will be made by the Bidder to induce any other person, partnership or corporation to submit or not to submit a Bid for the purpose of restricting competition."
- (b) A Bid shall not be considered for award nor shall any award be made where the provisions of (a)(1)(2) and (3)above have not been complied with; provided however, that if in any case the Bidder cannot make the foregoing certification, the Bidder shall so state and shall furnish with the Bid a signed statement which sets forth in detail the reasons therefore. Where (a)(1)(2) and (3) above have not been complied with, the Bid shall not be considered for award nor shall any award be made unless the head of the purchasing unit of the political subdivision, public department, agency or official thereof to which the Bid is made, or his designee, determines that such disclosure was not made for the purpose of restricting competition.

The fact that a Bidder (a) has published price lists, rates, or tariffs covering items being procured, (b) has informed prospective customers of proposed or pending publication of new or revised price lists for such items, or (c) has sold the same items to other customers at the same prices being proposed, does not constitute, without more, a disclosure within the meaning of subparagraph (a)(1) of this certification.

Any Bid hereafter made to any political subdivision of the state or any public department, agency or official thereof by an Bidder for work or services performed or to be performed or goods sold or to be sold, where competitive bidding is required by statute, rule, regulation, or local law, and where such Bid contains the certification referred to in subparagraph (a)(1) of this certification, shall be deemed to have been authorized by the board of directors of the Bidder, and such authorization shall be deemed to include the signing and submission of the Bid and the this Non-Collusion Certification as the act and deed of the corporation or other business entity submitting the Bid.

DATE

ATE	SIGNATURE
	Carl H Perine
	NAME
	Vice President
	TITLE
	Chemung Supply Corp
	Chemung Supply Corp BUSINESS NAME



ORANGE COUNTY, NEW YORK Department of General Services PO Box 218, 255-275 Main St. Goshen, New York 10924

RFB-OC121-21

RFB TITLE: Galvanized Corrugated Beam and Guide Rail

DISCLOSURE OF PRIOR NON-RESPONSIBILITY DETERMINATIONS

Name of Individual or Entity Seeking to Enter into the Procurement Contract: Chemung Supply Corp

Address: PO Box 527, Elmira NY 14902

Name and Title of Person Submitting this Form: Carl H Perine, Vice President

1. Has any Governmental Entity made a finding of non-responsibility regarding the individual or entity seeking to enter into the Procurement Contract in the previous four years? (Please circle): No Yes

If Yes, please answer the next questions:

Was the basis for the finding of non-responsibility due to a violation of State Finance Law §139-j (Please circle):
 No Yes

3. Was the basis for the finding of non-responsibility due to the intentional provision of false or incomplete information to a Governmental Entity? (Please circle): No Yes

4. If you answered yes to any of the above questions, please provide details regarding the finding of non-responsibility below and attach additional pages as necessary.

Governmental Entity: _____

Date of Finding of Non-Responsibility: _____

Basis of Finding of Non-Responsibility: _____

5. Has any Governmental Entity or other governmental agency terminated or withheld a Procurement Contract with the above-paned individual or entity due to the intentional provision of false or incomplete information? (Please circle): No Yes

6. If yes, please provide details below and attach additional pages as necessary.

Governmental Entity: ______

Date of Termination or Withholding of Contract: _____

Basis of Termination or Withholding: _____

Offerer certifies that all information provided to the Governmental Entity with respect to State Finance Law §139k is complete, true and accurate.

By: _____

Date: 11/18/21

Carl H Perine Signature

RFB PO Shell 05/2021

	ORANGE COUNTY, NEW YORK Department of General Services PO Box 218, 255-275 Main St. Goshen, New York 10924	Page 22	
RFB TITLE:	Galvanized Corrugated Beam and Guide Rail	RFB-OC121-21	

IRAN DIVESTMENT ACT CERTIFICATION

The Iran Divestment Act of 2012 ("Act"), Chapter 1 of the 2012 Laws of New York, added State Finance Law (SFL), §165a and General Municipal Law §103-g, effective April 12, 2012. Under the Act, the Commissioner of the New York State Office of General Services ("OGS") developed a list ("Prohibited Entities List") of "persons" who are engaged in "investment activities in Iran" (both are defined terms in the law). In accordance with SFL § 165-a(3), the Prohibited Entities List may be found on the OGS website at <u>http://www.ogs.ny.gov/about/regs/docs/ListofEntities.pdf</u>.

Pursuant to General Municipal Law §103-g, by signing below, Bidder certifies as true under the penalties of perjury that: By submission of this proposal each Bidder and each person signing on behalf of any Bidder certifies, and in the case of a joint proposal each party thereto certifies as to its own organization, under penalty of perjury, that to the best of its knowledge and belief that each Bidder is not on the list created pursuant to paragraph (b) of subdivision 3 of section 165-a of the State Finance Law.

A proposal shall not be considered for award nor shall any award be made where the certification has not been made, provided, however, that if in any case the Bidder cannot make the certification, the Bidder shall so state and shall furnish with the proposal a signed statement which sets forth in detail the reasons therefor. The County may award a contract to a Bidder who cannot make the required certification on a case-by-case basis if:

1. The investment activities in Iran were made before April 12, 2012, the investment activities in Iran have not been expanded or renewed after April 12, 2012, and the person has adopted, publicized, and is implementing a formal plan to cease the investment activities in Iran and to refrain from engaging in any new investments in Iran; or

2. The County makes a determination that the goods and services are necessary for the County to perform its functions and that, absent such an exemption, the political subdivision would be unable to obtain the goods or services for which the contract is offered. Such determination shall be made in writing and shall be a public document.

During the term of the Contract, should the County receive information that a person is in violation of the abovereferenced certifications, the County will offer the person an opportunity to respond. If the person fails to demonstrate that it has ceased its engagement in the investment which is in violation of the Act within 90 days after the determination of such violation, then the County shall take such action as may be appropriate including, but not limited to, imposing sanctions, seeking compliance, recovering damages, or declaring the contractor in default.

The County reserves the right to reject any Bid, proposal, contract or request for assignment for an entity that appears on the Prohibited Entities List prior to the award or execution of a contract or any renewal thereof, as applicable, and to pursue a responsibility review with respect to any entity that is awarded a contract and appears on the Prohibited Entities List after contract award.

11/18/21	
DATE	SIGNATURE
Chemung Supply Corp	Carl H Perine
BUSINESS NAME	NAME
	Vice President
	TITLE

State of New York Department of State } ss:

I hereby certify, that the Certificate of Incorporation of CHEMUNG SUPPLY CORPORATION was filed on 07/25/1931, fixing the duration as perpetual, and that a diligent examination has been made of the Corporate index for documents filed with this Department for a certificate, order, or record of a dissolution, and upon such examination, no such certificate, order or record has been found, and that so far as indicated by the records of this Department, such corporation is an existing corporation.



201207120620 * D5

1.65

Witness my hand and the official seal of the Department of State at the City of Albany, this 11th day of July two thousand and twelve.

STA

Daniel Shapiro First Deputy Secretary of State

	ORANGE COUNTY, NEW YORK Department of General Services PO Box 218, 255-275 Main St. Goshen, New York 10924	Page 23	
RFB TITLE:	Galvanized Corrugated Beam and Guide Rail	RFB-OC121-21	

INFORMATION SHEET

The questions asked on this Information Sheet are voluntary. It is not necessary to complete this Information Sheet. Filling out this sheet does not change your chances of a contract award in any respect. By completing this form, you will be helping the County track trends that we believe to be of importance. The information collected will NOT be used to compile mailing lists and will not be used to contact you. It will also not be sold. The information collected may be used to generate reports showing historical data with regard to the County's purchasing process.

Business Name Chemung Supply Corp
Address PO Box 527, Elmira NY 14902
In what county are the primary operations of this business conducted? Chemung
Business type (Sole Proprietorship, Corporation, LLC, etc.) <u>Corporation</u>
Does this business have a minority, women's, disadvantaged or small business status? Yes No
If yes, please list the designation and the certifying entity (ties)
How many individuals does this business employ? 57
Have you conducted business with the County before? (Yes) No
How did you discover this Bid opportunity? <u>Internet</u>
Do you use the Empire State Municipal Purchasing Group Website (BidNet)? (Yes) No
If Yes, do you find it useful (explain) or if No, why?
Please list any other comments or suggestions pertaining to doing business with Orange County.

6/8/2022 Work Session Agenda Item #7

From: Karl Brenner, Lake Secor Advisory Committee Sent: Tuesday, June 7, 2022 11:40 AM To: Terilli,Joanna Subject: Re: Lake Secor Beach

CAUTION: This email originated from outside of the organization. Do not click links or open attachments unless you recognize the sender and know the content is safe.

I thought I sent out to you the day we spoke about the passes that is was fine to send them

Life Guard 2022 pay rates are: Head Life Guard \$20.00 per hour Life Guard \$17.50 per hour New Life guards \$15.00 per hour

Karl Brenner Licensed Real Estate Broker

Office 845.518.0865

Life Moves Realty 3 Neptune rd Suite M10 Poughkeepsie NY 12601

LifeMovesRealty.com

On Jun 7, 2022, at 10:49 AM, Terilli, Joanna <jmt@ci.carmel.ny.us> wrote:

6/8/2022 Work Session Agenda Item #8



MAHOPAC VOLUNTEER FIRE DEPARTMENT



Post Office Box 267 Mahopac, NY 10541

Fire Headquarters 741 Route Six

Emergency Dial 911 Phone: (845) 628-3160 Fax: (845)628-2174

May 6, 2022

Ann Spofford, Town Clerk Town of Carmel 55 McAlpin Av Mahopac, NY 10541

Dear Ann,

Please make the following changes to the Active membership of the Mahopac Volunteer Fire Department Inc.

Delete the Following Members

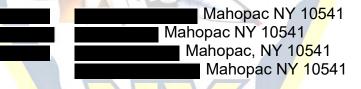
Kieran Sullivan has resigned from the department due to increased duties at his job. He leaves in good standing. Resignation date 05/05/2022

Add the Following new Members (Accepted at April 7, 2022 Meeting)

Returning to active states from Exempt Status
Jamie Fieldale

Carmel, NY 10512

New Members Samuel Przymylski Michael Aurisichio Albert Krasniqu Justin Vializ



Thank you for your assistance with this matter. Sincerely,

Edward J Scott Edward J Scott Ex-Chief Corresponding Secretary Edward.Scott@MahopacVFD.com